

Andhra Pradesh **Assembly Factbook**[™] Kurnool Assembly Constituency



(i) indiastat publications

Andhra Pradesh Assembly Factbook[™] Kurnool Assembly Constituency



Kurnool Vidhan Sabha

Editor & Director

Dr. R.K. Thukral

Research Editor

Dr. Shafeeq Rahman

Compiled, Researched and Published by

Datanet India Pvt. Ltd. D-100, 1st Floor,

Okhla Industrial Area, Phase-I, New Delhi- 110020.

Ph.: 91-11- 43580781-84 Email : support@indiastatpublications.com Website : www.indiastatelections.com

Online Book Store :

www.indiastatpublications.com

Report No. : AFB/AP-137-0125

ISBN: 978-93-87415-54-6

First Edition : January, 2018

Eighth Updated Edition : January, 2025

Price : Rs. 11500/-

US\$ 310

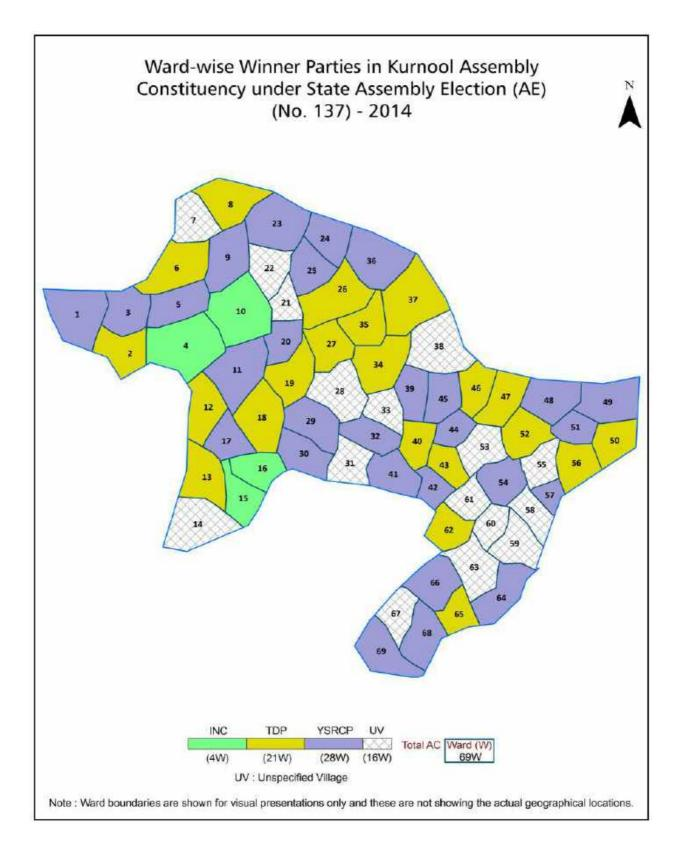
© Datanet India Pvt. Ltd.

All rights reserved. No part of this book may be reproduced, stored in a retrieval system or transmitted in any form or by any means, mechanical photocopying, photographing, scanning, recording or otherwise without the prior written permission of the publisher. Please refer to Disclaimer at page no. 202 for the use of this publication.

Printed in India

No.	Particulars	Page No.
1	Introduction Assembly Constituency - (Vidhan Sabha) at a Glance Features of Assembly as per Delimitation Commission of India (2008)	1-2
2	Location and Political Maps Location Map Boundaries of Assembly Constituency - (Vidhan Sabha) in District Boundaries of Assembly Constituency under Parliamentary Constituency - (Lok Sabha) Ward-wise Winner Parties- 2024-PE, 2024-AE, 2019-PE, 2019-AE, 2014-PE, 2014-AE, 2009-PE and 2009-AE	3-11
3	Administrative Setup (2011) District Sub-district Towns Villages Inhabited Villages Uninhabited Villages Village Panchayat Intermediate Panchayat	12
4	Demographics (2011) Population Households Rural/Urban Population Ward by Population Size Sex Ratio (Total & 0-6 Years) Religious Population Social Population Literacy Rate	13-14
5	Electoral Features Important Dates of Last Elections Held Electors by Gender Service Electors Voters Voters Turnout Polling Stations & Average Number of Electors per Polling Station Electors by Age Group Present Elected Representatives	15-20
6	Historical Summary Election Results Vote Share of Major Parties Winning Margin (Number & Percentage Polarity of Parties Summary Result of Assembly Segment of Parliamentary Elections 2024, 2019, 2014, 2009, 2004 and 1999 Summary Result of Assembly Elections 2024, 2019, 2014, 2009, 2004, 1999, 1994, 1989, 1985, 1983, 1978, 1972, 1967, 1962 and 1955	21-44
7	Polling Station Level Election Results Name and Number of Polling Station 2024-PE, 2024-AE, 2019-PE, 2019-AE, 2014-PE, 2014-AE, 2009-PE and 2009-AE Polling Station-wise Electoral, Voter & Voter Turnout 2024-PE, 2024-AE, 2019-PE, 2019-AE, 2014-PE, 2014-AE, 2009-PE and 2009-AE Polling Station wise Elections Results 2024-PE, 2024-AE, 2019-PE, 2019-AE, 2019-AE, 2014-AE, 2009-PE and 2009-AE	45-195 -
8	Share of Assembly Constituency - (Vidhan Sabha) in State, District and Parliamentary Constituency - (Lok Sabha)	196
9	Abbreviation & Sources	199-200
10	Disclaimer	202

Location & Political Map

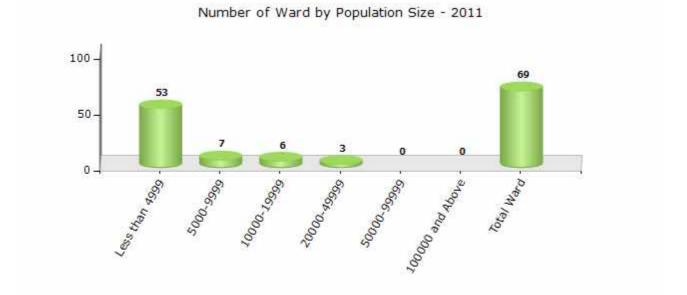




Demographics

Number of Ward by Population Size - 2011

Less than	5000-9999	10000-	20000-	50000-	100000 and	Total
4999		19999	49999	99999	Above	Ward
53	7	6	3	0	0	69



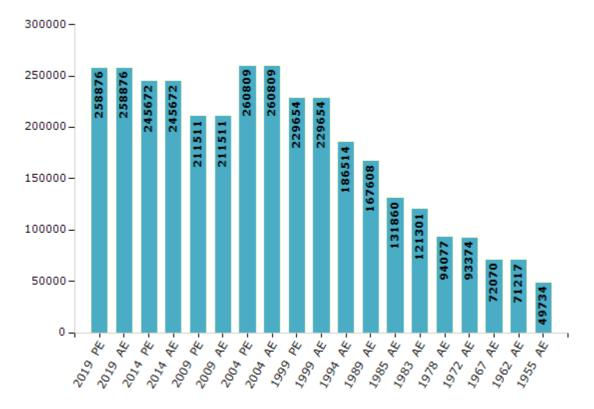


Electoral Features

Electors by Male & Female

Year	Male	Female	Others	Total	Year	Male	Female	Others	Total
2019 PE	127234	131600	42	258876	1994 AE	94557	91957	-	186514
2019 AE	127234	131600	42	258876	1989 AE	84877	82731	-	167608
2014 PE	122609	123031	32	245672	1985 AE	66373	65487	-	131860
2014 AE	122609	123031	32	245672	1983 AE	61991	59310	-	121301
2009 PE	105115	106396	-	211511	1978 AE	47079	46998	-	94077
2009 AE	105115	106396	-	211511	1972 AE	47394	45980	-	93374
2004 PE	130514	130295	-	260809	1967 AE	-	-	-	72070
2004 AE	130514	130295	-	260809	1962 AE	-	-	-	71217
1999 PE	115352	114302	-	229654	1957 AE	-	-	-	-
1999 AE	115352	114302	-	229654	1955 AE	-	-	-	49734

Number of Electors



Note : AE : Assembly Election, PE : Assembly Segment of Parliamentary Election



Historical Summary Election Results

Summary Result of Assembly Election - 2014

Candidate Name	Party	Votes	Votes %
S.V.Mohan Reddy	YSRCP	57962	40.18
T.G.Venkatesh	TDP	54483	37.77
Ahmed Ali Khan	INC	16120	11.18
Abdul Gafoor.M	СРМ	6159	4.27
Abdul Waris	SDPI	2886	2
K.Omkar	LSP	780	0.54
S.Abdul Azeez	AAP	715	0.5
A.Chinna Moulali	BSP	623	0.43
Dandu Seshu Yadav	SP	569	0.39
S. Ali	IND	245	0.17
G.M.Jafurulla	WPOI	199	0.14
N. Kumar	IND	199	0.14
Kandanulu Krishnaiah	IND	193	0.13
S.Abdulla Khan	IND	161	0.11
M.Naasir Basha	IND	160	0.11
S.A.N. Gani	IND	158	0.11
D. Dinakar	IND	154	0.11
V. Prakasha Rao	IND	153	0.11
G. Daveed Babu	IND	148	0.1
T.Ravi Kumar	VoP	148	0.1
S.Nazeer Ahmed	IND	132	0.09
Shaik Raffi	IND	120	0.08
Shaik Abdul Gafoor	IND	114	0.08
Jalli Venkatesh	IND	112	0.08
Mohan Reddy	IND	112	0.08
N. Soma Sundaram	LJP	101	0.07
C. Sai Prakash	IND	97	0.07
G. Venkateswarlu	IND	81	0.06
B.Sreenivasa Rao	IND	79	0.05
Abdul Gafoor Shaik	IND	70	0.05
B Raju	IND	61	0.04
B .Siva Kumar	IND	58	0.04



Polling Station Level Election Results

Number and Name of Polling Stations (PS) (2019 AE)

Number of Polling Stations	Name of Polling Stations
1	M P L Corp Urdu Prmary School, North Wing, 44Roja, Prakash Nagar, Kurnool 44 Roja Prakash Nagar, Kurnool
2	M P L Corp Urdu Prmary School, South Wing, 44Roja, Prakash Nagar, Kurnool M.P.L. Corp, Urdu Primary School (South Wing), Roja
3	S.T.P.P.M.M.C. High School (North Wing) 4th Class Roja Prakash Nagar, Kurnool
4	S.T.P.P.M.M.C. High School, North East Wing, 44 Roja, Prakash Nangar, Kurnool 44 Roja Prakash Nagar, Kurnool
5	S.T.P.P.M.M.C. High School, North East Wing, 44 Roja, Prakash Nangar, Kurnool S.T.P.P.M.M.C., High Schl, 2nd Cls (North East)
6	S.T.P.P.M.M.C. High School (South, East Wing), 7th Cl 44 Roja Prakash Nagar, Kurnool
7	S.T.P.P.M.M.C. High School (North Wing), Room No10 44 Roja Prakash Nagar, Kurnool
8	S.T.P.P.M.M.C High School, 7th B, South, West Room 44 Roja Prakash Nagar Kurnool
9	Govt. Praimary School (Urdu) North Wing 44, Roja, Prakash Nagar, Kurnool.
10	Muncipal Corporation Primary School, North Wing, Dhamapeta, 40 Risildar Street, Kurnool. 40, Risaldar Street, Kurnool
11	Municipal Corporation Primary School, South Wing, Dharma Peta, Kurnool 40 Rishaldar Street Kurnool
12	Govt. Primary Urdu School North Wing Labour Colon Govt. Primary Urdu School, North, Kappal Nagar
13	Municipal Corporation Upper Primary School, 7th Class Room, Labor Colony, Vr Colony, Kurnool. M.P.L. Corp Ups 7th Class Room in K.V.B.R Memorial
14	Govt. Primary UrduSchool South Wing (Kappala Nagar)
15	Srilakshmi High Schl Room .6 M.P.L. Primary School, 8Th Class, Kvbvr Schl
16	Municipal Corp. U. P. School 3rd Cl 45 Narasimha Reddy Nagar Kurnool
17	K.V.R. Govt. Degree College Room No. 14 (East Wing) 45 Narsimhareddy Nagar, Kurnool
18	Municipal Corporation Upper Primary School, Room No. 6, Labor Colony, Vr Colony, Kurnool. 45 Narasimha Reddy Nagar Kurnool
19	Municipal Corporation Upper Primary School, 5th Class Room, Labor Colony, Vr Colony, Kurnool. M.P.L. Primary Schl, 10th Class, Kvbvr Schl
20	Mpp. School 2 nd Class Room Vr. Colony Kmc 45 Narasimha Reddy Nagar
21	M.P.U.P. School 7Thclass, Vr. Colony, Kurnool 45 Narasimha Reddy Nagar Kurnool

Number of Polling Stations	Name of Polling Stations
22	M.P.P. School, 1st Class Room, Vr Colony, Kurnool 45 Narasimha Reddy Kurnool
23	.Srilakshmi High School, Room No. 1 45 Venkataramana Colony Kurnool
24	Sree Lakshmi High School, Room No., 1, Opp.Venkates Sri Lakshmi High School
25	Sree Lakishmi High School Room No 2, V R Colony, Kurnool 45 V R Colony Kurnool
26	Sree Lakishmi High School Room No 2, V R Colony, Kurnool Kmc 45 V R Colony
27	Srilakshmi High School Room No. 6 45 V R Colony Kurnool
28	M.P.P. Telugu School, Narasimha Reddy Nagar, Kurnool 45 Narasimha Reddy Nagar Kurnool
29	M.P.P. Telugu School, Narasimha Reddy Nagar, Kurnool M.P.L. Corp Primary Telugu School 3Rd Class Room
30	M.P.P. School, Nr Nagar 45 Narasimha Reddy Nagar, Kurnool
31	M.P.P. School, Nr Nagar M.P.L. Corp Primary School, 4Th Class Room
32	K.V.R Govt. Degree College for Women 45 Narasimha Reddy Nagar Kurnool
33	K.V.R Govt. Degree College for Women Kvr Govt. Degree College for Women, Science Block
34	.K.V.R. College .Nr Nagar, Kurnool 45 Narasimha Reddy Nagar Kurnool
35	.K.V.R. College .Nr Nagar, Kurnool Kvr Govt Degree College for Women Nss Room No. 22
36	K.V.R. College.Room No 14 (West Wing) 45 Narsimhareddy Nagar Kurnool
37	K.V.R. College.Room No 17 45 Narsimhareddy Nagar Kurnool
38	S.T.B.C.College Vice Prinicipal Room Kmc, 40 Risaldar Street, Kurnool
39	S.T.B.C.College Staff Room (Men) K.M.C 40 Rishaldar Street Kurnool
40	S.T.B.C.College, Kurnool Kmc, 40 Rishaldar Street Kurnool
41	S.T.B.C.College, Kurnool S.T.B.C.College, Staff Room Hall No. 17, Kurnool
42	S.T.B.C.College, Kurnool Kmc 40 Risaldar Veedi Kurnool

Polling Station Level Election Results

Polling Station-wise Votes Secured by Overall Top Five Parties in Kurnool Assembly in Assembly Election (AE) under Kurnool Parliamentary Constituency in Andhra Pradesh (2019)

Number of Polling Station	Winner - Abdul Hafeez Khan (YSRCP)	Runner-up - T.G. Bharath (TDP)	3rd - Teetla Shadrack (CPM)	4th - M. John Wilson (INC)	5th - Venkata Subba Reddy. B (BJP)	ΝΟΤΑ	Other	Total Votes Secured
36	225	191	6	10	2	2	7	443
37	203	193	9	6	5	3	1	420
38	407	383	17	10	18	5	15	855
39	311	286	15	9	3	1	5	630
40	238	444	12	14	13	5	9	735
41	120	331	12	4	5	2	7	481
42	289	429	15	7	7	5	11	763
43	113	164	14	4	2	0	0	297
44	NV	NV	NV	NV	NV	NV	NV	NV
45	179	187	7	15	2	5	9	404
46	311	447	15	8	21	6	10	818
47	191	271	10	3	8	7	5	495
48	180	211	25	4	6	1	7	434
49	153	205	18	7	14	1	7	405
50	221	208	19	5	3	4	7	467
51	144	143	7	5	4	4	6	313
52	202	217	17	1	4	8	4	453
53	212	249	9	2	4	5	2	483
54	189	199	7	4	11	2	4	416
55	171	66	4	2	2	4	2	251
56	204	124	5	6	6	8	5	358
57	174	102	18	3	3	3	3	306
58	58	32	7	0	0	1	2	100
59	222	328	34	4	0	1	2	591
60	233	225	33	5	4	0	5	505
61	180	173	31	3	5	1	4	397
62	170	106	12	4	3	0	1	296
63	204	211	55	7	1	4	12	494
64	206	263	45	6	1	2	16	539
65	NV	NV	NV	NV	NV	NV	NV	NV
66	173	178	48	3	5	2	26	435
67	172	226	30	6	4	2	3	443
68	293	280	24	12	13	1	37	660
69	201	245	10	4	4	3	8	475
70	335	330	14	15	9	3	9	715

Polling Station Level Election Results

Winner, Runner-up and 3rd Party Position & Winning Margin According to Polling Stations in Kurnool Assembly in Assembly Election (AE) under Kurnool Parliamentary Constituency in Andhra Pradesh (2019)

Polling Station Number	Winner Party	Winner Votes (%)	Runner- up Party	Runner- up Votes (%)	Winning Margin Votes (%)	Third Party	Third Party Votes (%)	Other Votes (%)
75	YSRCP	173 (56.17)	TDP	112 (36.36)	61 (19.81)	CPM	9 (2.92)	14 (4.55)
76	YSRCP	148 (57.81)	TDP	93 (36.33)	55 (21.48)	CPM	4 (1.56)	11 (4.3)
77	YSRCP	128 (51.41)	TDP	111 (44.58)	17 (6.83)	CPM	3 (1.2)	7 (2.81)
78	YSRCP	219 (50.11)	TDP	185 (42.33)	34 (7.78)	CPM	8 (1.83)	25 (5.72)
79	YSRCP	212 (55.79)	TDP	142 (37.37)	70 (18.42)	CPM	7 (1.84)	19 (5)
80	YSRCP	169 (53.31)	TDP	132 (41.64)	37 (11.67)	CPM	5 (1.58)	11 (3.47)
81	TDP	188 (48.7)	YSRCP	173 (44.82)	15 (3.88)	INC	7 (1.81)	18 (4.66)
82	TDP	151 (52.61)	YSRCP	115 (40.07)	36 (12.54)	BJP	8 (2.79)	13 (4.53)
83	TDP	591 (71.81)	YSRCP	167 (20.29)	424 (51.52)	CPM	16 (1.94)	49 (5.95)
84	TDP	189 (55.92)	YSRCP	131 (38.76)	58 (17.16)	BJP	6 (1.78)	12 (3.55)
85	TDP	289 (50.09)	YSRCP	249 (43.15)	40 (6.94)	BJP	13 (2.25)	26 (4.51)
86	TDP	378 (54.86)	YSRCP	281 (40.78)	97 (14.08)	CPM	8 (1.16)	22 (3.19)
87	YSRCP	274 (50.83)	TDP	232 (43.04)	42 (7.79)	CPM	14 (2.6)	19 (3.53)
88	YSRCP	199 (48.42)	TDP	187 (45.5)	12 (2.92)	CPM	12 (2.92)	13 (3.16)
89	YSRCP	203 (53.28)	TDP	147 (38.58)	56 (14.7)	CPM	9 (2.36)	22 (5.77)
90	YSRCP	99 (51.83)	TDP	85 (44.5)	14 (7.33)	CPM	4 (2.09)	3 (1.57)
91	YSRCP	141 (51.27)	TDP	111 (40.36)	30 (10.91)	CPM	11 (4)	12 (4.36)
92	TDP	231 (47.93)	YSRCP	206 (42.74)	25 (5.19)	CPM	32 (6.64)	13 (2.7)
93	YSRCP	198 (49.01)	TDP	159 (39.36)	39 (9.65)	CPM	16 (3.96)	31 (7.67)
94	YSRCP	144 (49.15)	TDP	127 (43.34)	17 (5.81)	CPM	4 (1.37)	18 (6.14)
95	YSRCP	189 (50.81)	TDP	143 (38.44)	46 (12.37)	CPM	21 (5.65)	19 (5.11)
96	YSRCP	216 (54.68)	TDP	154 (38.99)	62 (15.69)	CPM	15 (3.8)	10 (2.53)
97	YSRCP	227 (51.13)	TDP	176 (39.64)	51 (11.49)	CPM	16 (3.6)	25 (5.63)
98	YSRCP	358 (57.65)	TDP	221 (35.59)	137 (22.06)	CPM	12 (1.93)	30 (4.83)
99	YSRCP	168 (55.63)	TDP	108 (35.76)	60 (19.87)	CPM	8 (2.65)	18 (5.96)
100	YSRCP	268 (56.54)	TDP	175 (36.92)	93 (19.62)	CPM	13 (2.74)	18 (3.8)
101	YSRCP	232 (53.83)	TDP	158 (36.66)	74 (17.17)	CPM	23 (5.34)	18 (4.18)
102	YSRCP	361 (53.8)	TDP	262 (39.05)	99 (14.75)	CPM	27 (4.02)	21 (3.13)
103	YSRCP	407 (55.07)	TDP	278 (37.62)	129 (17.45)	CPM	22 (2.98)	32 (4.33)
104	YSRCP	383 (55.03)	TDP	268 (38.51)	115 (16.52)	CPM	20 (2.87)	25 (3.59)
105	YSRCP	289 (61.36)	TDP	158 (33.55)	131 (27.81)	CPM	12 (2.55)	12 (2.55)
106	TDP	304 (45.65)	YSRCP	301 (45.2)	3 (0.45)	CPM	16 (2.4)	45 (6.76)
107	TDP	277 (47.76)	YSRCP	247 (42.59)	30 (5.17)	BJP	17 (2.93)	39 (6.72)
108	YSRCP	370 (56.23)	TDP	238 (36.17)	132 (20.06)	INC	16 (2.43)	34 (5.17)
109	TDP	303 (60.6)	YSRCP	167 (33.4)	136 (27.2)	CPM	11 (2.2)	19 (3.8)
110	TDP	268 (52.14)	YSRCP	211 (41.05)	57 (11.09)	CPM	11 (2.14)	24 (4.67)
111	TDP	274 (48.5)	YSRCP	233 (41.24)	41 (7.26)	CPM	27 (4.78)	31 (5.49)





DISCLAIMER

The Terms of Use and Disclaimer of Datanet India Private Limited (hereinafter referred to as "Datanet") for use of this analysis report of **Kurnool Assembly Constituency (Kurnool Vidhan Sabha)** :-

- 1. **Assembly Factbook**[™] is a Registered Trade Mark owned by Datanet.
- 2. All the maps are sketched and graphical representation only and have not been drawn to the scale and also not to represent the actual geographical area or boundary of the unit.
- 3. The data for the aforesaid analysis is based on authentic sources and has been culled from the various publications of Census, CSO and NSSO for district and block level data, various central and state government departments, Central & State Elections Commissions and the concerned Returning Officers' releases, Electoral Rolls, Election results and allied publications, internal assessment, surveys, estimates and analysis. Therefore, certain adjustment of data at micro level may have been done to arrive closer to the macro data.
- 4. Data have been provided on an "As Is" and "As AVAILABLE" basis
- 5. The colours shown in the maps or diagram and charts of a particular party, alliance or AC are indicative and do not represent them.
- 6. This publication which includes maps, sheets, graphs and data would be the property under copyright of Datanet only. The user may use these for its internal study, analysis and research purposes. It's public display, re-selling or any commercial uses by the user are not allowed.
- 7. Datanet has taken due care and caution in compilation and processing of data and allied information, but does not guarantee the accuracy, adequacy or completeness of any information/analysis and will be not responsible for any errors or omissions or for the results obtained from the use of such information/analysis.
- 8. All the contents for the publication have been culled from various authentic sources and Datanet reasonably believes such sources to be reliable, but does not make any representations, express or implied as to the accuracy or fitness of use of such information. The information or contents of the information/analysis do not constitute advice and should not be relied upon in making (or refraining from making) any decision. Any reliance placed upon the information provided by Datanet is the sole responsibility and strictly at the user's risk.
- 9. In no event will Datanet be liable for any damages (including, without limitation, damages for loss of business projects, or loss of profits) arising in contract, tort or otherwise from the use of or inability to use any of its contents, or from any action taken (or refrained from being taken) as a result of using the analysis or any of its contents. Datanet its directors, owners, editors, officials, employees, distributor and agents or any associate will not be liable for any errors in the information contained or any consequences arising from the use of the contents of the provided information/analysis.
- 10. If any provision of these terms and conditions is held invalid or illegal or unenforceable for any reason by any court of competent jurisdiction, such provision shall be severed and the remainder of provisions of the terms and conditions shall continue in full force and effect as if the Term of Use had been executed with the invalid, illegal or unenforceable provision eliminated.
- 11. If there are any discrepancies in the information provided, please bring it to attention of Datanet for suitable rectification measures.

Buy Online This Complete Book At

Datanet India eBooks Store

www.indiastatpublications.com

or go directly at

http://www.indiastatpublications.com/ Assembly_factbook/Andhra_Pradesh/Kurnool/ Kurnool

() indiastatelections

