

Andhra Pradesh **Assembly Factbook**[™] Yemmiganur Assembly Constituency





Andhra Pradesh Assembly Factbook[™] Yemmiganur Assembly Constituency



Yemmiganur Vidhan Sabha

Editor & Director

Dr. R.K. Thukral

Research Editor

Dr. Shafeeq Rahman

Compiled, Researched and Published by

Datanet India Pvt. Ltd. D-100, 1st Floor, Okhla Industrial Area, Phase-I, New Delhi- 110020. Ph.: 91-11- 43580781-84 Email : support@indiastatpublications.com Website : www.indiastatelections.com

Online Book Store :

www.indiastatpublications.com

Report No. : AFB/AP-144-0125

ISBN : 978-93-5293-042-5

First Edition : January, 2018

Eighth Updated Edition : January, 2025

Price : Rs. 11500/-

US\$ 310

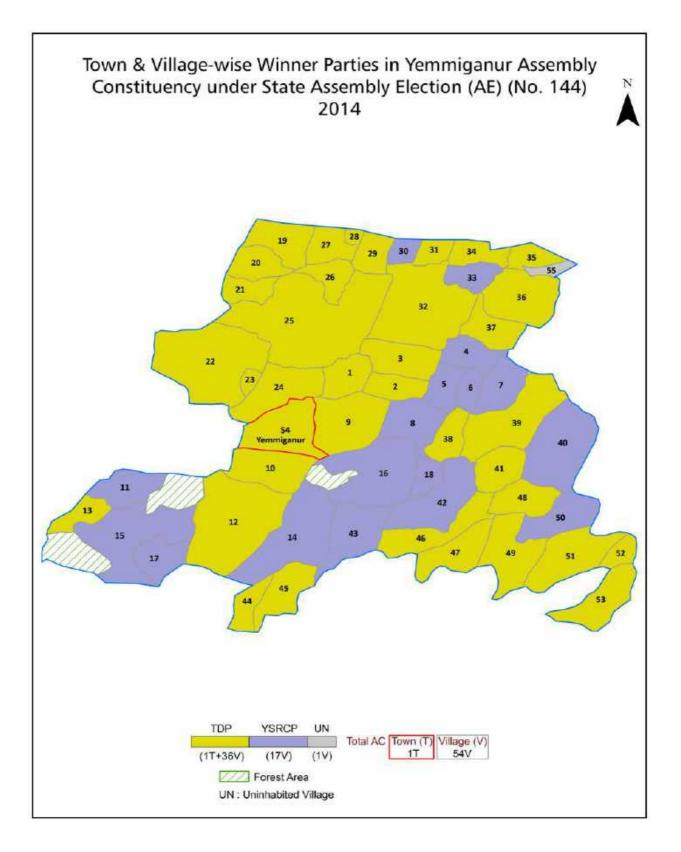
© Datanet India Pvt. Ltd.

All rights reserved. No part of this book may be reproduced, stored in a retrieval system or transmitted in any form or by any means, mechanical photocopying, photographing, scanning, recording or otherwise without the prior written permission of the publisher. Please refer to Disclaimer at page no. 193 for the use of this publication.

Printed in India

No.	Particulars	Page No.
1	Introduction Assembly Constituency - (Vidhan Sabha) at a Glance Features of Assembly as per Delimitation Commission of India (2008)	1-2
2	Location and Political Maps Location Map Boundaries of Assembly Constituency - (Vidhan Sabha) in District Boundaries of Assembly Constituency under Parliamentary Constituency - (Lok Sabha) Town & Village-wise Winner Parties- 2024-PE, 2024-AE, 2019-PE, 2019-AE, 2014-PE, 2014-AE and 2009-PE	3-11
3	Administrative Setup (2011) District Sub-district Towns Villages Inhabited Villages Uninhabited Villages Village Panchayat Intermediate Panchayat	12-15
4	Demographics (2011) Population Households Rural/Urban Population Towns and Villages by Population Size Sex Ratio (Total & 0-6 Years) Religious Population Social Population Literacy Rate	16-17
5	Electoral Features Important Dates of Last Elections Held Electors by Gender Service Electors Voters Voters Turnout Polling Stations & Average Number of Electors per Polling Station Electors by Age Group Present Elected Representatives	18-23
6	Historical Summary Election Results Vote Share of Major Parties Winning Margin (Number & Percentage) Polarity of Parties Summary Result of Assembly Segment of Parliamentary Elections 2024, 2019, 2014, 2009, 2004 and 1999 Summary Result of Assembly Elections 2024, 2019, 2014, 2009, 2004, 1999, 1994, 1989, 1985, 1983, 1978, 1972, 1967, 1962 and 1955	24-46
7	Polling Station Level Election Results Name and Number of Polling Station 2024-PE, 2024-AE, 2019-PE, 2019-AE, 2014-PE, 2014-AE and 2009-PE Polling Station-wise Electoral, Voter & Voter Turnout 2024-PE, 2024-AE, 2019-PE, 2019-AE, 2014-PE, 2014-AE and 2009-PE Polling Station wise Elections Results 2024-PE, 2024-AE, 2019-PE, 2019-AE, 2014-PE, 2014-AE and 2009-PE	47-171
8	Share of Assembly Constituency Share of Assembly Constituency - (Vidhan Sabha) in State, District and Parliamentary Constituency - (Lok Sabha)	172
9	Socio-Economic Amenities (2011) Access to Administrative Units Agricultural, Manufacturing and Industrial Commodities Demographic Indicators Education Health & Manpower Drinking Water Supply Sanitation Entertainment and Recreations Infrastructure Power Food Allocation Distribution and Marketing of Agriculture Commodities Infrastructure Transport and Road Infrastructure Communication Banking and Financial Services Land Use Irrigation Source	174-188
10	Abbreviation & Sources	190-191
11	Disclaimer	193

Location & Political Map



indiastatelections



Administrative Setup

List of Village Panchayat & Intermediate Panchayat (Block) Name - 2011

Village Name	Village Panchayat Name	Intermediate Panchayat Name
Alwala	Alwala	Gonegandla
Banavasi	Banavasi	Yemmiganur
Bandameedi Agraharam	Bandameedi Agraharam	Gonegandla
Byluppala	Byluppala	Gonegandla
Chamalaguduru	Chamalaguduru	Nandavaram
Chinnakothiliki	Peddakothiliki	Nandavaram
Devibetta	Devibetta	Yemmiganur
Dharmapuram	Halaharvi	Nandavaram
Divamdinne	Divamdinne	Yemmiganur
Enigabala	Enigabala	Yemmiganur
Errabadu	Errabadu	Gonegandla
Gangavaram	Peddakothiliki	Nandavaram
Ganjihalli	Ganjihalli	Gonegandla
Garladinne	Pesaladinne	Yemmiganur
Gonegandla	Gonegandla	Gonegandla
Gudikal	Gudikal	Yemmiganur
Gurujala	Gurujala	Nandavaram
Halaharvi	Halaharvi	Nandavaram
Handri Khairawadi	Handri Khairawadi	Gonegandla
Ibharampuram	Ibharampuram	Nandavaram
Iranbanda	Iranbanda	Gonegandla
Joharapuram	Peddakothiliki	Nandavaram
K.Thimmapuram	K.Thimmapuram	Yemmiganur
Kadimetla	Kadimetla	Yemmiganur
Kadivella	Kadivella	Yemmiganur
Kalugotla	Kalugotla	Yemmiganur
Kanakaveedu	Kanakaveedu	Nandavaram
Kandanathi	Kandanathi	Yemmiganur
Kotekal	Kotekal	Yemmiganur

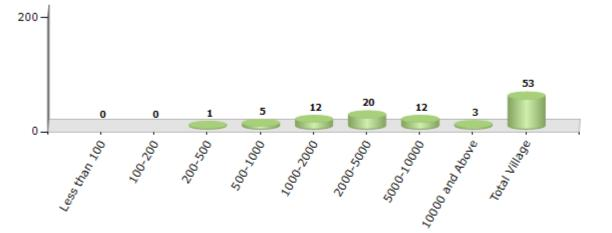


Demographics

Number of Villages by Population Size - 2011

Less than 100	100- 200	200- 500	500- 1000	1000- 2000	2000- 5000	5000- 10000	10000 and Above	Total Village
0	0	1	5	12	20	12	3	53

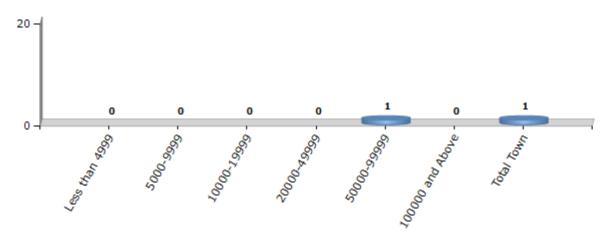
Number of Villages by Population Size - 2011



Number of Towns by Population Size - 2011

Less than	5000-9999	10000-	20000-	50000-	100000 and	Total
4999		19999	49999	99999	Above	Town
0	0	0	0	1	0	1

Number of Towns by Population Size - 2011





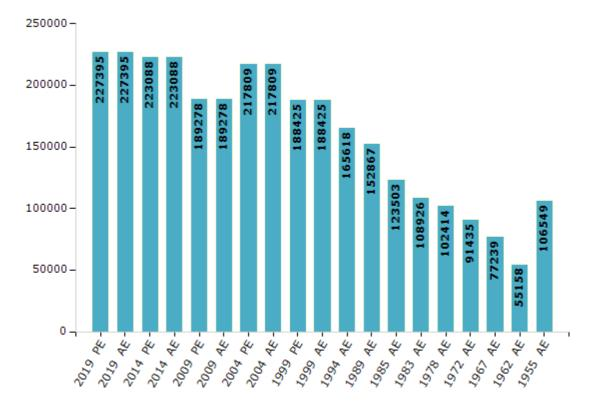


Electoral Features

Electors by Male & Female

Year	Male	Female	Others	Total	Yea	ar	Male	Female	Others	Total
2019 PE	113203	114154	38	227395	1994	AE	80849	84769	-	165618
2019 AE	113203	114154	38	227395	1989	AE	74344	78523	-	152867
2014 PE	110167	112888	33	223088	1985	AE	59369	64134	-	123503
2014 AE	110167	112888	33	223088	1983	AE	52408	56518	-	108926
2009 PE	92776	96502	-	189278	1978	AE	49522	52892	-	102414
2009 AE	92776	96502	-	189278	1972	AE	44327	47108	-	91435
2004 PE	105714	112095	-	217809	1967	AE	-	-	-	77239
2004 AE	105714	112095	-	217809	1962	AE	-	-	-	55158
1999 PE	93221	95204	-	188425	1957	AE	-	-	-	-
1999 AE	93221	95204	-	188425	1955	AE	-	-	-	106549

Number of Electors



Note : AE : Assembly Election, PE : Assembly Segment of Parliamentary Election

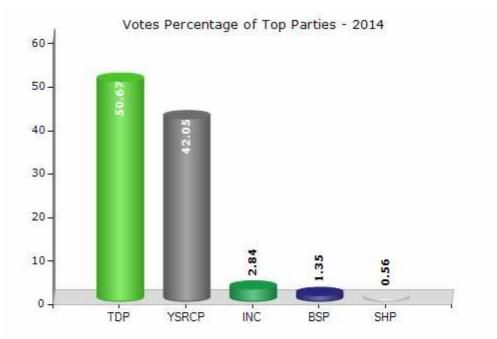
indiastatelections



Historical Summary Election Results

Summary Result of Assembly Election - 2014

Candidate Name	Party	Votes	Votes %
B.Jayanageswara Reddy	TDP	84483	50.67
K.Jagan Mohan Reddy	YSRCP	70122	42.05
Kadimetla Lakshminarayana Reddy	INC	4729	2.84
Chinna Devadanam	BSP	2256	1.35
Vanam Varaprasad Rao	SHP	933	0.56
Patnam Satyanarayana	JaSPa	892	0.53
Kadimpalli Mohan Kumar	AAP	830	0.5
K.Vasantha Kumar	LSP	480	0.29
S.Abdul Rahim	IND	361	0.22
K.James	IND	354	0.21
Parlapalli Golla Mallikarjuna	RPS	335	0.2
	NOTA	969	0.58





Polling Station Level Election Results

Number and Name of Polling Stations (PS) (2019 AE)

Number of Polling Stations	Name of Polling Stations
1	Z P High School 4 th Class Room, Ibrahimpuram
2	Z.P. High School 1st Class Room, Ibrahimpuram
3	M.P. Elementary School, Nadikairavadi Nadikairvadi
4	M.P. Elementary School, Kothakairawadi Nadikairawadi
5	M.P.U.P. School 3rd Class Room Peddakothiliki
6	M.P.P School, 4th Class Rooms Chinna Kothiliki Chinnakothiliki
7	M.P.U.P. School 7th Class Room Gangavaram
8	M.P.U.P. School 3rd Class Room Joharapuram
9	M.P.Model Primary School (Main) 5th Class Room (North Wing) Nagaladinne
10	M.P.Model Primary School (Main), 4th Class Room, Nagaladinne
11	M.P.U.P. School 3rd Class Room, Nagaladinne
12	Anganwadi Centre, New Building Nagaladinne
13	M.P.P. School (Dpep) 5th Class, Nagaladinne
14	Z.P.H. School 6th Class Room Nagaladinne
15	M.P.U.P. School 1st Class Room, Gurujala
16	M.P. Elementary School 2nd Class Room Rayachoti
17	M.P. Model Primary School, 1st Class Room (New Building), Mittasomapuram Mitta Somapuram
18	M.P.P. School 1st Class Room Tsomalaguduru T. Somalaguduru
19	M.P.U.P. School, T. Somalaguduru T. Chamalagudur
20	M.P.U.P. School, Tsomalaguduru T.Somalaguduru
21	M.P.U.P. School, T. Somalaguduru T. Chamalagudur

Number of Polling Stations	Name of Polling Stations
22	M.P.U.P. School, T.Somalagudur
23	M.P.P School Old Building, Ponakaladinne
24	M.P.P. School, Old Building, Ponakaladinne
25	Z.P. High School 6th Class Room, Kanakaveedu
26	Z P High School 8th Class Room, Kanakaveedu
27	M.P. Model Primary School 1th Class Room, Kanakaveedu
28	M.P. Model Primary School 2nd Class Room, Kanakaveedu
29	M P Model Primary School 5th Class Room, Kanakaveedu Peta
30	M P (M B) Primary School (Urdu) 2nd Class Room, Nandavaram
31	M P (M B) Primary School (Urdu), 1st Class Room, Nandavaram
32	M.P.P School (Main) (W.W.), Nandavaram
33	M.P.P. School (Main), (West Wing) Nandavaram
34	Gram Panchayat Office Nandavaram
35	Electricity Office (Ae), Nandavaram
36	Mp Model Primary School (Special), Nandavaram
37	Mp Model Primary School (Special), Nandavaram
38	Mp Model Primary School (Special) (Staff Room), Nandavaram
39	Adi Andhra M P.Model Primary School, Nandavaram
40	Adi Andhra M P.Model Primary School, Nandavaram
41	M.P.U.P. School, Poolachinta
42	M.P.U.P. School, Poolachita M.P.U.P. School 3Rd Class Room



Polling Station Level Election Results

Polling Station-wise Votes Secured by Overall Top Five Parties in Yemmiganur Assembly in Assembly Election (AE) under Kurnool Parliamentary Constituency in Andhra Pradesh (2019)

36 254 426 11 4 9 15 6 725 37 81 209 3 6 1 12 8 31 40 415 266 9 14 12 12 3 733 40 430 160 1 3 6 5 3 669 41 180 287 5 8 9 20 25 5 3 669 42 329 218 2 7 5 5 3 569 43 229 216 2 7 5 5 3 569 44 269 256 1 7 13 10 6 977 45 581 319 38 10 13 10 6 977 46 348 123 8 4 3 18 4 500 47 430 170 115 9 3 4 1 2 301 49 70 115 9 3 4 1 2 302 51 389 210 115 9 7 4 4 500 54 389 216 4 17 5 4 4 500 54 316 18 7 9 7 4 4 500 55 377 363 1 10 8 3 3 7 7	Number of Polling Station	Winner - K Chennakesava Reddy (YSRCP)	Runner-up - B Jaya Nageswara Reddy (TDP)	3rd - K.R. Murahari Reddy (BJP)	4th - Rekha Javvaji (JnP)	5th - Kadimetla Lakshmi Narayana Reddy (INC)	ΝΟΤΑ	Other	Total Votes Secured
382632962495158039415266914121237334043016013653684118028758920251142329218275535694352829714013697764426925617117255345581319381013106977463481238431845084743017015312157648398220168511661450398220168511664513993111108337155441033198186337155537363110833715777756NVNVNVNVNVNVNVNVNV1777777777777777777777777777<	36	254	426	11	4	9	15	6	725
39415268914121212373340430160136536084118028758920251642329218275535694352829714013610868442692561711725534558131938101310670746348123843184508474301701531215765248398222714151664450398220168511664451399391211110810840523511187974420532681264110833757554410331981863755553273631108337575764456NVNVNVNVNVNVNV1714457557251196431315211796558	37	81	209	3	6	1	5	8	313
40 430 160 1 3 6 5 3 608 41 180 267 5 8 9 20 2 511 42 329 218 2 7 5 5 3 569 43 528 297 14 0 13 6 10 868 44 269 256 1 7 11 7 2 553 45 581 319 38 10 13 10 6 977 46 348 123 8 4 3 18 4 508 47 430 170 15 3 22 15 7 652 48 398 220 16 8 5 11 6 644 51 398 391 21 11 10 8 3 375 52 351 118 7 9 7 4 4 50 55 55	38	263	296	2	4	9	5	1	580
4118028758920251142329218275535694352829714013610688442692561711725534558131938101310697746438123843184508474301701531215765248398220168511664451398391211110810840525511187974450053268126417542426544103319818637855532736311083371556NVNVNVNVNVNVNVNV70572611996447645359378322444773666134252524191023129556255824313152117987664377227752220	39	415	268	9	14	12	12	3	733
4232921827553569435282971401361086844269256171172553455813193810131069774634812384318450847430170153121576524839827271415166465039822016851166465138939121111081084052351118797445005326812641754265441033198188637855532763110833715556NVNVNVNVNVNVNV7765726119964425481582481331521179876613422552419102312955625582431315211798766437859995 <td>40</td> <td>430</td> <td>160</td> <td>1</td> <td>3</td> <td>6</td> <td>5</td> <td>3</td> <td>608</td>	40	430	160	1	3	6	5	3	608
43528297140136108684426925617117255345581319381013106977463481238431845084743017015312157652483982727141516671349170115934123045039822016851166645139939121111081084052351118797445055332736311083371556NVNVNVNVNVNVNVNV572611996447645358248181344777366043322524191023129556255824313521179876643772277522205663655121336198216755666031859951411 <td< td=""><td>41</td><td>180</td><td>287</td><td>5</td><td>8</td><td>9</td><td>20</td><td>2</td><td>511</td></td<>	41	180	287	5	8	9	20	2	511
4426925617117255345581319381013106977463481238431845084743017015312157653483982727141516713491701159341230450398220168511666451389391211110810840523511187974420653268126417542426544103319818637855532736311083371556NVNVNVNVNVNVNVNV57261199644777366043328493991748613425252419102312955625582431352220566365512133619821670566603185995141183	42	329	218	2	7	5	5	3	569
45581319381013106977463481238431845084743017015312157652483982727141516713491701159341230450398220168511666451389391211110810840523511187974450053268126417542426544103319818637855532736311083371856NVNVNVNVNVNVNVNV57261199644254815824818134477736613422552419102312956625824313152117987663385190579143613643772277522205663655121336198216705	43	528	297	14	0	13	6	10	868
46348123843184508474301701531215765248398272714151671349170115934123045039822016851166445138939121111081084052351118797445005326812641754242654410331981863785553273611083371556NVNVNVNVNVNVNV57261199644765824818134477366134225249399174862582431315222056636338519057914361364377227752220566365512133619821675666631659907566667414 </td <td>44</td> <td></td> <td>256</td> <td>1</td> <td>7</td> <td>11</td> <td>7</td> <td>2</td> <td></td>	44		256	1	7	11	7	2	
47 430 170 15 3 12 15 7 652 48 398 272 7 14 15 1 6 713 49 170 115 9 3 4 1 2 304 50 398 220 16 8 5 11 6 664 51 389 391 21 11 10 8 10 840 52 351 118 7 9 7 4 4 500 53 268 126 4 17 5 4 2 426 54 410 331 9 8 18 6 3 785 55 327 363 1 10 8 3 3 715 56 NV NV NV NV NV NV NV NV 57 261 199 6 4 4 2 5 481 58 243 181 3 4 4 7 6 453 59 378 324 9 3 9 9 1 748 61 342 525 24 19 10 23 12 955 62 558 243 13 15 21 17 9 766 63 385 190 5 7 9 14 33 613 64 377	45	581	319	38	10	13	10	6	977
48 398 272 7 14 15 1 6 713 49 170 115 9 3 4 1 2 304 50 398 220 16 8 5 11 6 664 51 389 991 21 11 10 8 10 840 52 351 118 7 9 7 4 4 500 53 268 126 4 17 5 4 2 275 54 410 331 9 8 18 6 3 715 55 327 363 1 10 8 3 3 715 56 NV NV NV NV NV NV NV NV 57 261 199 6 4 4 2 5 481 58 248 181 3 4 4 7 7 786 59 378 322 4 4 4 7 7 786 61 342 525 24 19 10 23 12 955 62 558 243 13 15 21 17 9 876 63 385 190 5 7 9 14 3 613 64 377 227 7 5 22 20 5 663 65 512 </td <td></td> <td></td> <td></td> <td></td> <td></td> <td></td> <td></td> <td></td> <td></td>									
491701159341230450398220168511666451389391211110810840523511187974450053268126417542426544103319818637855532736311083371556NVNVNVNVNVNVNVNV57261199644254815824818134447773660433284939917486134252524191023129556255824313152117987663385190579143613643772277522205663655121336198216758666031559951411886674142039107876586846410807571522									
50398220168511666451389391211110810840523511187974450053268126417542426544103319818637855532736311083371556NVNVNVNVNVNVNVNV572611996442548158248181344764535937832244147773660433284939917486134252524191023129556255824313152117986633851905791436136136437722775222056636551213361982167566603185995141183667414203910787556846410807571552 <trr< td=""><td></td><td></td><td></td><td></td><td></td><td></td><td></td><td></td><td></td></trr<>									
51389391211110810840523511187974450053268126417542426544103319818637855532736311083371556NVNVNVNVNVNVNVNV57261199644254815824818134476453593783224414777366043328493991748613425252419102312955625582431315211798766338510579143613613645121336198216755655121336198216765666031859951411836674142039107876586846410807571522694081853103115625 <td></td> <td></td> <td></td> <td></td> <td></td> <td></td> <td></td> <td></td> <td></td>									
523511187974450053268126417542426544103319818637555532736311083371556NVNVNVNVNVNVNV108572611996442548158248181344764535937832244147773660433284939917486134252524191023129556255824313152117987663385190579143613643772277522205663655121336198216705666031859951411836674142039107876586846410807571592694081853103115625									
53268126417542426544103319818637555532736311083371556NVNVNVNVNVNVNVNV572611996442548158248181344764535937832244147776660433284939917486134252524191023129556255824313152117987663385190579143613643772277522205663655121336198216705666031859951411836674142039107876586846410807571522694081853103115625									
54 410 331 9 8 18 6 3 715 55 327 363 1 10 8 3 3 715 56 NV NV NV NV NV NV NV NV NV 57 261 199 6 4 4 2 5 481 58 248 181 3 4 4 7 6 453 59 378 322 4 4 14 7 7 736 60 433 284 9 3 9 9 1 748 61 342 525 24 19 10 23 12 955 62 558 243 13 15 21 17 9 876 63 385 190 5 7 9 14 3 613 64 377 227 7 5 22 20 5 663 65 512 133 6 19 8 21 6 705 66 603 185 9 9 5 14 11 836 67 414 203 9 10 7 8 7 688 68 464 108 0 7 5 7 1 522 69 408 185 3 10 3 11 5 525									
5532736311083371556NVNVNVNVNVNVNVNV57261199644254815824818134476453593783224414777366043328493991748613425252419102312955625582431315211798766338519057914361364377227752220566365512133619821670566603185995141183667414203910787586846410807571522694081853103115522									
56NVNVNVNVNVNVNVNV572611996442548158248181344764535937832244147773660433284939917486134252524191023129556255824313152117987663385190579143613643772277522205663655121336198216705666031859951411836674142039107876586846410807571592694081853103115625									
57 261 199 6 4 4 2 5 481 58 248 181 3 4 4 7 6 453 59 378 322 4 4 14 7 7 736 60 433 284 9 3 9 9 1 748 61 342 525 24 19 10 23 12 955 62 558 243 13 15 21 17 9 876 63 385 190 5 7 9 14 3 613 64 377 227 7 5 22 20 5 663 65 512 133 6 19 8 21 6 705 66 603 185 9 9 7 8 7 658 68 464 108 0 7 5 7 1 592 69 408 185 3 10 3 11 5 625									
58248181344764535937832244147773660433284939917486134252524191023129556255824313152117987663385190579143613643772277522205663655121336198216705666031859951411836674142039107876586846410807571592694081853103115625									
5937832244147773660433284939917486134252524191023129556255824313152117987663385190579143613643772277522205663655121336198216705666031859951411836674142039107876586846410807571592694081853103115625									
60433284939917486134252524191023129556255824313152117987663385190579143613643772277522205663655121336198216705666031859951411836674142039107876586846410807571592694081853103115625									
6134252524191023129556255824313152117987663385190579143613643772277522205663655121336198216705666031859951411836674142039107876586846410807571592694081853103115625									
6255824313152117987663385190579143613643772277522205663655121336198216705666031859951411836674142039107876586846410807571592694081853103115625									
63 385 190 5 7 9 14 3 613 64 377 227 7 5 22 20 5 663 65 512 133 6 19 8 21 6 705 66 603 185 9 9 5 14 11 836 67 414 203 9 10 7 8 7 658 68 464 108 0 7 5 7 1 592 69 408 185 3 10 3 11 5 625									
643772277522205663655121336198216705666031859951411836674142039107876586846410807571592694081853103115625									
655121336198216705666031859951411836674142039107876586846410807571592694081853103115625									
666031859951411836674142039107876586846410807571592694081853103115625									
674142039107876586846410807571592694081853103115625									
68 464 108 0 7 5 7 1 592 69 408 185 3 10 3 11 5 625									
69 408 185 3 10 3 11 5 625									





Polling Station Level Election Results

Winner, Runner-up and 3rd Party Position & Winning Margin According to Polling Stations in Yemmiganur Assembly in Assembly Election (AE) under Kurnool Parliamentary Constituency in Andhra Pradesh (2019)

Polling Station Number	Winner Party	Winner Votes (%)	Runner- up Party	Runner- up Votes (%)	Winning Margin Votes (%)	Third Party	Third Party Votes V (%)	Other /otes (%)
75	YSRCP	643 (69.07)	TDP	241 (25.89)	402 (43.18)	JnP	11 (1.18)	36 (3.87)
76	YSRCP	625 (76.03)	TDP	122 (14.84)	503 (61.19)	INC	51 (6.2)	24 (2.92)
77	TDP	239 (51.62)	YSRCP	204 (44.06)	35 (7.56)	JnP	10 (2.16)	10 (2.16)
78	YSRCP	275 (49.55)	TDP	234 (42.16)	41 (7.39)	JnP	12 (2.16)	34 (6.13)
79	YSRCP	270 (48.3)	TDP	253 (45.26)	17 (3.04)	BJP	15 (2.68)	21 (3.76)
80	YSRCP	381 (67.67)	TDP	139 (24.69)	242 (42.98)	JnP	11 (1.95)	32 (5.68)
81	YSRCP	409 (62.73)	TDP	209 (32.06)	200 (30.67)	BJP	10 (1.53)	24 (3.68)
82	TDP	342 (51.74)	YSRCP	250 (37.82)	92 (13.92)	JnP	23 (3.48)	46 (6.96)
83	YSRCP	249 (47.43)	TDP	217 (41.33)	32 (6.1)	SDPI	23 (4.38)	36 (6.86)
84	TDP	165 (44.24)	YSRCP	157 (42.09)	8 (2.15)	BJP	15 (4.02)	36 (9.65)
85	YSRCP	315 (49.22)	TDP	284 (44.38)	31 (4.84)	JnP	14 (2.19)	27 (4.22)
86	TDP	333 (49.78)	YSRCP	262 (39.16)	71 (10.62)	JnP	29 (4.33)	45 (6.73)
87	TDP	220 (54.86)	YSRCP	152 (37.91)	68 (16.95)	JnP	16 (3.99)	13 (3.24)
88	TDP	342 (64.04)	YSRCP	150 (28.09)	192 (35.95)	JnP	25 (4.68)	17 (3.18)
89	TDP	275 (60.84)	YSRCP	147 (32.52)	128 (28.32)	BJP	12 (2.65)	18 (3.98)
90	YSRCP	261 (49.06)	TDP	210 (39.47)	51 (9.59)	JnP	19 (3.57)	42 (7.89)
91	TDP	429 (47.99)	YSRCP	403 (45.08)	26 (2.91)	JnP	18 (2.01)	44 (4.92)
92	YSRCP	298 (45.36)	TDP	289 (43.99)	9 (1.37)	BJP	21 (3.2)	49 (7.46)
93	TDP	219 (57.63)	YSRCP	124 (32.63)	95 (25)	JnP	15 (3.95)	22 (5.79)
94	TDP	322 (51.27)	YSRCP	253 (40.29)	69 (10.98)	JnP	24 (3.82)	29 (4.62)
95	YSRCP	447 (54.25)	TDP	314 (38.11)	133 (16.14)	JnP	21 (2.55)	42 (5.1)
96	YSRCP	384 (52.17)	TDP	298 (40.49)	86 (11.68)	JnP	25 (3.4)	29 (3.94)
97	YSRCP	307 (52.39)	TDP	237 (40.44)	70 (11.95)	JnP	21 (3.58)	21 (3.58)
98	TDP	463 (47.29)	YSRCP	458 (46.78)	5 (0.51)	JnP	19 (1.94)	39 (3.98)
99	YSRCP	502 (58.51)	TDP	310 (36.13)	192 (22.38)	INC	22 (2.56)	24 (2.8)
100	YSRCP	503 (58.97)	TDP	305 (35.76)	198 (23.21)	JnP	13 (1.52)	32 (3.75)
101	YSRCP	372 (50.13)	TDP	319 (42.99)	53 (7.14)	JnP	15 (2.02)	36 (4.85)
102	TDP	511 (62.85)	YSRCP	235 (28.91)	276 (33.94)	BJP	20 (2.46)	47 (5.78)
103	TDP	249 (57.77)	YSRCP	128 (29.7)	121 (28.07)	BJP	35 (8.12)	19 (4.41)
104	TDP	652 (68.63)	YSRCP	218 (22.95)	434 (45.68)	JnP	35 (3.68)	45 (4.74)
105	TDP	455 (62.85)	YSRCP	207 (28.59)	248 (34.26)	JnP	21 (2.9)	41 (5.66)
106	TDP	464 (52.61)	YSRCP	362 (41.04)	102 (11.57)	JnP	22 (2.49)	34 (3.85)
107	TDP	367 (58.91)	YSRCP	214 (34.35)	153 (24.56)	JnP	13 (2.09)	29 (4.65)
108	TDP	272 (47.39)	YSRCP	257 (44.77)	15 (2.62)	JnP	15 (2.61)	30 (5.23)
109	YSRCP	234 (50.11)	TDP	177 (37.9)	57 (12.21)	JnP	29 (6.21)	27 (5.78)
110	TDP	407 (64.5)	YSRCP	177 (28.05)	230 (36.45)	JnP	17 (2.69)	30 (4.75)
111	TDP	413 (66.83)	YSRCP	160 (25.89)	253 (40.94)	BJP	13 (2.1)	32 (5.18)

Socio-Economic Amenities - Rural

Access to Education Facilities

	Number of Villages (% of Population)							
Particulars	Available	Not Available		If Not Available (Distance of Nearest Facility)				
			Α	В	С			
Govt. Primary School	53 (100)	0 (0)	0 (0)	0 (0)	0 (0)			
Private Primary School	4 (21)	49 (79)	0 (0)	0 (0)	0 (0)			
Govt. Middle School	41 (87)	12 (13)	11 (12)	0 (0)	0 (0)			
Private Middle School	2 (9)	51 (91)	0 (0)	1 (1)	0 (0)			
Govt. Secondary School	14 (51)	39 (49)	18 (20)	15 (20)	3 (4)			
Private Secondary School	1 (6)	52 (94)	0 (0)	3 (5)	0 (0)			
Govt. Senior Secondary School	1 (2)	52 (98)	7 (14)	17 (34)	25 (44)			
Private Senior Secondary School	0 (0)	53 (100)	0 (0)	3 (6)	0 (0)			
Govt. Arts and Science Degree College	0 (0)	53 (100)	3 (10)	8 (19)	42 (70)			
Private Arts and Science Degree College	0 (0)	53 (100)	0 (0)	0 (0)	0 (0)			
Govt. Engineering College	0 (0)	53 (100)	0 (0)	0 (0)	3 (3)			
Private Engineering College	1 (4)	52 (96)	3 (5)	1 (1)	45 (87)			
Govt. Medicine College	0 (0)	53 (100)	0 (0)	0 (0)	53 (100)			
Private Medicine College	0 (0)	53 (100)	0 (0)	0 (0)	0 (0)			
Govt. Management Institute	0 (0)	53 (100)	0 (0)	0 (0)	0 (0)			
Private Management Institute	1 (4)	52 (96)	2 (3)	1 (1)	49 (92)			
Govt. Polytechnic	0 (0)	53 (100)	0 (0)	0 (0)	35 (65)			
Private Polytechnic	0 (0)	53 (100)	0 (0)	0 (0)	18 (35)			
Govt. Vocational Training School/ITI	0 (0)	53 (100)	0 (0)	0 (0)	16 (35)			
Private Vocational Training School/ITI	0 (0)	53 (100)	3 (10)	8 (19)	26 (35)			
Govt. Non Formal Training Centre	0 (0)	53 (100)	3 (10)	8 (19)	42 (70)			
Private Non Formal Training Centre	0 (0)	53 (100)	0 (0)	0 (0)	0 (0)			
Govt. School For Disabled	0 (0)	53 (100)	0 (0)	0 (0)	53 (100)			
Private School For Disabled	0 (0)	53 (100)	0 (0)	0 (0)	0 (0)			
Government Others	0 (0)	53 (100)	0 (0)	0 (0)	0 (0)			
Private Others	0 (0)	53 (100)	0 (0)	0 (0)	0 (0)			

Note : Distance A : Less than 5 km; B : Between 5-10 km; C : 10+ km.; Source : Data Analysis is based on 2011 Census.



DISCLAIMER

The Terms of Use and Disclaimer of Datanet India Private Limited (hereinafter referred to as "Datanet") for use of this analysis report of **Yemmiganur Assembly Constituency (Yemmiganur Vidhan Sabha)** :-

- 1. **Assembly Factbook**[™] is a Registered Trade Mark owned by Datanet.
- 2. All the maps are sketched and graphical representation only and have not been drawn to the scale and also not to represent the actual geographical area or boundary of the unit.
- 3. The data for the aforesaid analysis is based on authentic sources and has been culled from the various publications of Census, CSO and NSSO for district and block level data, various central and state government departments, Central & State Elections Commissions and the concerned Returning Officers' releases, Electoral Rolls, Election results and allied publications, internal assessment, surveys, estimates and analysis. Therefore, certain adjustment of data at micro level may have been done to arrive closer to the macro data.
- 4. Data have been provided on an "As Is" and "As AVAILABLE" basis
- 5. The colours shown in the maps or diagram and charts of a particular party, alliance or AC are indicative and do not represent them.
- 6. This publication which includes maps, sheets, graphs and data would be the property under copyright of Datanet only. The user may use these for its internal study, analysis and research purposes. It's public display, re-selling or any commercial uses by the user are not allowed.
- 7. Datanet has taken due care and caution in compilation and processing of data and allied information, but does not guarantee the accuracy, adequacy or completeness of any information/analysis and will be not responsible for any errors or omissions or for the results obtained from the use of such information/analysis.
- 8. All the contents for the publication have been culled from various authentic sources and Datanet reasonably believes such sources to be reliable, but does not make any representations, express or implied as to the accuracy or fitness of use of such information. The information or contents of the information/analysis do not constitute advice and should not be relied upon in making (or refraining from making) any decision. Any reliance placed upon the information provided by Datanet is the sole responsibility and strictly at the user's risk.
- 9. In no event will Datanet be liable for any damages (including, without limitation, damages for loss of business projects, or loss of profits) arising in contract, tort or otherwise from the use of or inability to use any of its contents, or from any action taken (or refrained from being taken) as a result of using the analysis or any of its contents. Datanet its directors, owners, editors, officials, employees, distributor and agents or any associate will not be liable for any errors in the information contained or any consequences arising from the use of the contents of the provided information/analysis.
- 10. If any provision of these terms and conditions is held invalid or illegal or unenforceable for any reason by any court of competent jurisdiction, such provision shall be severed and the remainder of provisions of the terms and conditions shall continue in full force and effect as if the Term of Use had been executed with the invalid, illegal or unenforceable provision eliminated.
- 11. If there are any discrepancies in the information provided, please bring it to attention of Datanet for suitable rectification measures.

Buy Online This Complete Book At

Datanet India eBooks Store

www.indiastatpublications.com

or go directly at

http://www.indiastatpublications.com/ Assembly_factbook/Andhra_Pradesh/Kurnool/ Yemmiganur

() indiastatelections

