


Andhra Pradesh

Assembly Factbook™

Vijayawada East Assembly Constituency



Key Electoral Data of Vijayawada East Assembly Constituency (Vidhan Sabha)



(i) indiastat publications

Andhra Pradesh Assembly Factbook™

Vijayawada East Assembly Constituency



Vijayawada East Vidhan Sabha

Editor & Director

Dr. R.K. Thukral

Research Editor

Dr. Shafeeq Rahman

Compiled, Researched and Published by

Datanet India Pvt. Ltd.

D-100, 1st Floor, Okhla Industrial Area, Phase-I, New Delhi- 110020. Ph.: 91-11- 43580781-84

Email: support@indiastatpublications.com Website: www.indiastatelections.com

Online Book Store:

www.indiastatpublications.com

Report No.: AFB/AP-081-0125

ISBN: 978-93-6219-809-9

First Edition: January, 2018

Eighth Updated Edition: January, 2025

Price: Rs.11500/-

US\$ 310

© Datanet India Pvt. Ltd.

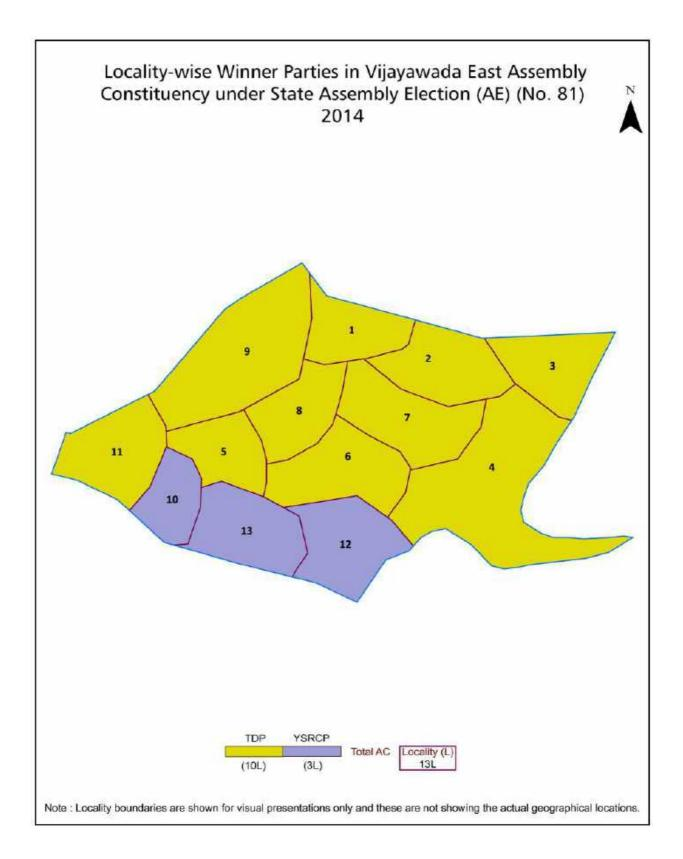
All rights reserved. No part of this book may be reproduced, stored in a retrieval system or transmitted in any form or by any means, mechanical photocopying, photographing, scanning, recording or otherwise without the prior written permission of the publisher. Please refer to Disclaimer at page no. 187 for the use of this publication.

Printed in India

Contents

No.	Particulars	Page No.
1	Introduction Assembly Constituency - (Vidhan Sabha) at a Glance Features of Assembly as per Delimitation Commission of India (2008)	1-2
2	Location and Political Maps Location Map Boundaries of Assembly Constituency - (Vidhan Sabha) in District Boundaries of Assembly Constituency under Parliamentary Constituency - (Lok Sabha) Locality-wise Winner Parties - 2024-PE, 2024-AE, 2019-AE, 2014-PE, 2014-AE, 2009-PE and 2009-AE	3-11
3	Administrative Setup (2011) District Sub-district Towns Villages Inhabited Villages Uninhabited Villages Village Panchayat Intermediate Panchayat	12
4	Demographics (2011) Population Households Rural/Urban Population Sex Ratio (Total & 0-6 Years) Religious Population Social Population Literacy Rate	13
5	Electoral Features Important Dates of Last Elections Held Electors by Gender Service Electors Voters Voters Turnout Polling Stations & Average Number of Electors per Polling Station Electors by Age Group Present Elected Representatives	14-19
6	Historical Summary Election Results Vote Share of Major Parties Winning Margin (Number & Percentage) Polarity of Parties Summary Result of Assembly Segment of Parliamentary Elections 2024, 2019, 2014, 2009, 2004 and 1999 Summary Result of Assembly Elections 2024, 2019, 2014, 2009, 2004, 1999, 1994, 1989, 1985, 1983, 1978, 1972 and 1967	20-40
7	Polling Station Level Election Results Name and Number of Polling Station 2024-PE, 2024-AE, 2019-AE, 2014-PE, 2014-AE, 2009-PE and 2009-AE Polling Station-wise Electoral, Voter & Voter Turnout 2024-PE, 2024-AE, 2019-AE, 2014-PE, 2014-AE, 2009-PE and 2009-AE Polling Station wise Elections Results 2024-PE, 2024-AE, 2019-AE, 2014-PE, 2014-AE, 2009-PE and 2009-AE	
8	Share of Assembly Constituency Share of Assembly Constituency - (Vidhan Sabha) in State, District and Parliamentary Constituency - (Lok Sabha)	181
9	Abbreviation & Sources	184-185
10	Disclaimer	187

Location & Political Map



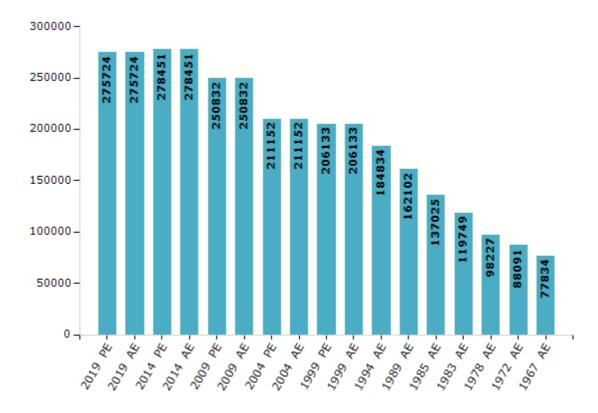


Electoral Features

Electors by Male & Female

Year	Male	Female	Others	Total	Year	Male	Female	Others	Total
2019 PE	136265	139438	21	275724	1994 AE	94178	90656	-	184834
2019 AE	136265	139438	21	275724	1989 AE	82237	79865	-	162102
2014 PE	140305	138117	29	278451	1985 AE	70210	66815	-	137025
2014 AE	140305	138117	29	278451	1983 AE	60700	59049	-	119749
2009 PE	125277	125555	-	250832	1978 AE	50011	48216	-	98227
2009 AE	125277	125555	-	250832	1972 AE	45904	42187	-	88091
2004 PE	106084	105068	-	211152	1967 AE	-	-	-	77834
2004 AE	106084	105068	-	211152	1962 AE	-	-	-	-
1999 PE	103864	102269	-	206133	1957 AE	-	-	-	-
1999 AE	103864	102269	-	206133	1955 AE	-	-	-	-

Number of Electors



 $\textbf{Note:} \ \mathsf{AE} : \mathsf{Assembly} \ \mathsf{Election}, \ \mathsf{PE} : \mathsf{Assembly} \ \mathsf{Segment} \ \mathsf{of} \ \mathsf{Parliamentary} \ \mathsf{Election}$



Historical Summary Election Results

Summary Result of Assembly Election - 2014

Candidate Name	Party	Votes	Votes %
Gadde Rama Mohan	TDP	88784	47.95
Vangaveeti Radhakrishnan	YSRCP	73281	39.58
Devineni Rajasekhar (Nehru)	INC	13497	7.29
Bhanu Prakash Vellanki	LSP	3538	1.91
Donepudi Sankar Rao	СРІ	1087	0.59
Siripurapu Philips Gritton	JaSPa	701	0.38
Yelisela Koteswara Rao	BSP	678	0.37
Abdullah P S	AAP	434	0.23
Matta Mary Prema Latha	IND	324	0.17
Manikonda Sridhar	MaSP	308	0.17
Venkata Bhulakshmi Garikipati Alias (Swarnalatha)	PPOI	296	0.16
Phanichandra Mallampalli	IND	293	0.16
Ramesh Pacchigalla	IND	243	0.13
Polukonda Sivayya	IND	164	0.09
Simhadri Chiranjeevi	IND	128	0.07
Vijay Kumar Bobbili	IND	121	0.07
K.K. Sagar	IND	106	0.06
Jakka Ravi Kumar	IND	98	0.05
Gandikota Annapurna	IND	91	0.05
Nehru (V.N.Leela)	IND	78	0.04
Karnati Jagadeesh Babu	IND	50	0.03
Angirekula Nageswara Rao	IND	31	0.02
	NOTA	828	0.45

Polling Station Level Election Results

Number and Name of Polling Stations (PS) (2019 AE)

Number of Polling Stations	Name of Polling Stations	Number of Polling Stations	Name of Polling Stations
1	Bellapu Sriramulu Municipal Municipal Corporation Elementary School North Side RCC Buidling South Face East To 1st Room Gulam Mohiddin Nagar	22	St.Joseph Girls High School East Side Main Building West Face South To 3rd Room (10th Class Room) Gunadala
2	Bellapu Sriramulu Municipal Municipal Corporation Elementary School West Side RCC Buidling East Face North To 1st Room Gulam Mehiddin Nagar	23	St. Joseph Girls High School East Side Main Building West Face North To 2nd Room (6th Class Room) Gunadala
3	Srameeka Vidya Peet West Side Building East Face South To 1st Room Brahmananda Reddi Nagar	24	St. Joseph Girls High School East Side Main Building West Face South To 5th Room (8th Class Room) Gunadala
4	Srameeka Vidya Peet West Side Building East Face South To 2nd Room Mogalrajyapuram	25	St. Joseph Girls High School East Side Main Building West Face South To 4th Room (9th Class Room) Gunadala
5	Sri Chaitanya Junior College South Side Main Building North Face East To 1st Room (Cellar Room No. 1) Machavaram	26	St. Joseph Girls Elementary School North Side Main Building South Face West To 1st Room (Store Room) Gunadala
6	Sri Chaitanya Junior College South Side Main Building North Face East To 2nd Room (Cellar Room No. 2) Machavaram	27	St.Joseph Girls High School East Side Main Building West Face South To 1st Room (Staff Room) Gunadala
7	Sri Chaitanya Junior College South Side Main Building North Face East To 3rd Room (Cellar Room No. 3) Machavaram	28	St.Joseph Girls High School East Side Main Building West Face North To 3rd Room (7th Class Room) Gunadala
8	Sri Chaitanya Junior College South Side Main Building North Face East To 1st Room (Ground Floor) Machavaram	29	Viswabharathi Vidya Nikethan West Side Main Building East Face South To 2nd Room Gunadala
9	Sri Chaitanya Junior College South Side Main Building North Face East To 2nd Room (Ground Floor) Machavaram	30	Viswabharathi Vidya Nikethan West Side Main Building East Face North To 1st Room Gunadala
10	Sri Chaitanya Junior College South Side Main Building North Face East To 4th Room (Cellar Room No. 4) Maruthi Nagar	31	Zion High School Block 1 East Side Building West Face South To 1st Room (Store Room) Gunadala
11	Sri Chaitanya Junior College North Side Main Building South Face East To 1st Room (Ground Floor) Machavaram	32	Zion High School Block 1 East Side Building West Face North To 1st Room (Store Room) Gunadala
12	Sri Chaitanya Junior College North Side Main Building South Face East To 2nd Room (Ground Floor) Machavaram	33	Zion High School Block 2 East Side Building West Face Room South To 1st Room (Science Lab) Gunadala
13	Tammiri Mallikharjuna Rao & Chandramathi Devi Municipal Corporation Elementary School East Side Main Building West Face North To 1st Room Machavaram	34	Zion High School Block 1 East Side Building West Face Room North To 1st Room (Science Lab) Gunadala
14	Tammiri Mallikharjuna Rao & Chandramathi Devi Municipal Corporation High School East Side Main Building West Face South To 1st Room Machavaram	35	Zion High School South Side Main Building North Face Wes To 1st Room (10th Class Room) Gunadala
15	Tammiri Mallikharjuna Rao & Chandramathi Devii Municipal Corporation High School South Side Building North Face West To 1st Room Machavaram	36	Andhra Layola College South Side Building North Face East To 3rd Room (1S2) Gunadala
16	Bishop Grassi High School North Side Main Building South Face West To 2nd Room (Room No. 2 9th B Section) Gunadala	37	Andhra Layola College South Side Building North Face East To 1st Room (1S4) Gunadala
17	Bishop Grassi High School North Side Main Building South Face East To 3rd Room (10th B Section) Gunadala	38	Andhra Layola College South Side Block West Face North To 2nd Room (1S10) Gunadala
18	Bishop Grassi High School North Side Main Building South Face East To 2nd Room (10th A Section) Gunadala	39	Andhra Layola College North Side Building South Face East To 1st Room (General Staff Room) Gunadala
19	St.Joseph Girls Elementary School North Side Main Building South Face East To 1st Room (Ukg Room) Gunadala	40	Andhra Layola College Lb Block North Side Building South Face East To 1st Room (Lb5) Gunadala
20	St.Joseph Girls Elementary School North Side Main Building South Face East To 2nd Room (Pre-Lkg Room) Gunadala	41	Andhra Layola College Pg Block North Side Building South Face West To 1st Room (1P7) Gunadala
21	St.Joseph Girls Elementary School North Side Main Building South Face West To 2nd Room Gunadala	42	Andhra Layola College Pg Block North Side Building South Face East To 4th Room (1P1) Gunadala Contd

Contd....



Polling Station Level Election Results

Polling Station-wise Votes Secured by Overall Top Five Parties in Vijayawada East Assembly in Assembly Election (AE) under Vijayawada Parliamentary Constituency in Andhra Pradesh (2019)

Number of Polling Station		Runner-up - Boppana Bhava Kumar (YSRCP)	3rd - Battina Ramu (JnP)	4th - Narendra Vangaveeti (BJP)	5th - Ponugupati Nancharayya (INC)	NOTA	Other	Total Votes Secured
36	364	556	78	3	13	4	7	1025
37	188	401	45	3	4	7	3	651
38	161	183	28	1	6	3	1	383
39	266	370	58	2	16	4	4	720
40	168	291	55	4	2	5	0	525
41	533	130	55	6	6	4	1	735
42	495	160	50	16	9	4	3	737
43	102	188	31	3	1	1	1	327
44	187	389	39	5	7	3	3	633
45	240	527	51	9	6	2	8	843
46	232	282	41	7	4	5	1	572
47	425	188	54	39	10	5	0	721
48	587	330	72	20	3	4	8	1024
49	581	191	71	18	3	5	0	869
50	280	162	83	9	9	4	1	548
51	216	58	28	5	1	2	1	311
52	392	172	69	10	6	4	1	654
53	282	668	99	9	8	2	8	1076
54	296	472	90	6	12	4	5	885
55	240	196	51	5	13	6	2	513
56	304	111	34	7	4	2	0	462
57	120	60	27	3	2	1	0	213
58	481	148	58	12	13	4	1	717
59	538	320	93	20	10	7	5	993
60	413	94	69	13	10	2	2	603
61	376	268	73	15	5	3	3	743
62	434	429	102	20	15	8	5	1013
63	517	133	59	16	5	3	4	737
64	405	112	42	14	5	4	0	582
65	426	95	49	8	3	2	2	585
66	282	54	30	1	1	0	0	368
67	387	121	58	7	3	4	1	581
68	232	87	95	9	4	7	2	436
69	331	164	122	8	5	8	1	639
70	226	104	78	3	4	5	0	420 Contd

Contd....



Polling Station Level Election Results

Winner, Runner-up and 3rd Party Position & Winning Margin According to Polling Stations in Vijayawada East Assembly in Assembly Election (AE) under Vijayawada Parliamentary Constituency in Andhra Pradesh (2019)

Polling Station Number	Winner Party	Winner Votes (%)	Runner- up Party	Runner- up Votes (%)	Winning Margin Votes (%)	Third Party	Third Party Votes (%)	Other Votes (%)
75	TDP	311 (62.2)	YSRCP	112 (22.4)	199 (39.8)	JnP	63 (12.6)	14 (2.8)
76	TDP	354 (68.74)	YSRCP	116 (22.52)	238 (46.22)	JnP	33 (6.41)	12 (2.33)
77	YSRCP	337 (52.99)	TDP	227 (35.69)	110 (17.3)	JnP	56 (8.81)	16 (2.52)
77A	TDP	272 (42.77)	YSRCP	263 (41.35)	9 (1.42)	JnP	87 (13.68)	14 (2.2)
78	YSRCP	376 (50.95)	TDP	287 (38.89)	89 (12.06)	JnP	56 (7.59)	19 (2.57)
79	YSRCP	411 (44.05)	TDP	409 (43.84)	2 (0.21)	JnP	84 (9)	29 (3.11)
80	TDP	361 (50.7)	YSRCP	278 (39.04)	83 (11.66)	JnP	50 (7.02)	23 (3.23)
81	TDP	376 (55.21)	YSRCP	226 (33.19)	150 (22.02)	JnP	59 (8.66)	20 (2.94)
82	YSRCP	270 (48.56)	TDP	239 (42.99)	31 (5.57)	JnP	33 (5.94)	14 (2.52)
83	TDP	468 (56.93)	YSRCP	218 (26.52)	250 (30.41)	JnP	110 (13.38)	26 (3.16)
84	TDP	342 (58.16)	YSRCP	147 (25)	195 (33.16)	JnP	79 (13.44)	20 (3.4)
85	TDP	386 (56.85)	YSRCP	201 (29.6)	185 (27.25)	JnP	77 (11.34)	15 (2.21)
86	TDP	562 (55.92)	YSRCP	309 (30.75)	253 (25.17)	JnP	101 (10.05)	33 (3.28)
87	YSRCP	414 (45.15)	TDP	358 (39.04)	56 (6.11)	JnP	120 (13.09)	25 (2.73)
88	YSRCP	472 (55.2)	TDP	269 (31.46)	203 (23.74)	JnP	94 (10.99)	20 (2.34)
89	YSRCP	357 (64.09)	TDP	151 (27.11)	206 (36.98)	JnP	30 (5.39)	19 (3.41)
90	TDP	260 (48.24)	YSRCP	220 (40.82)	40 (7.42)	JnP	46 (8.53)	13 (2.41)
91	TDP	426 (51.76)	YSRCP	282 (34.26)	144 (17.5)	JnP	94 (11.42)	21 (2.55)
92	YSRCP	365 (46.85)	TDP	340 (43.65)	25 (3.2)	JnP	53 (6.8)	21 (2.7)
93	TDP	401 (67.74)	YSRCP	135 (22.8)	266 (44.94)	JnP	41 (6.93)	15 (2.53)
94	TDP	263 (75.36)	YSRCP	57 (16.33)	206 (59.03)	JnP	16 (4.58)	13 (3.72)
95	TDP	283 (80.63)	YSRCP	41 (11.68)	242 (68.95)	JnP	17 (4.84)	10 (2.85)
96	TDP	304 (68.31)	YSRCP	100 (22.47)	204 (45.84)	JnP	32 (7.19)	9 (2.02)
97	TDP	381 (79.71)	YSRCP	58 (12.13)	323 (67.58)	JnP	31 (6.49)	8 (1.67)
98	TDP	491 (64.02)	YSRCP	167 (21.77)	324 (42.25)	JnP	91 (11.86)	18 (2.35)
99	TDP	310 (67.1)	YSRCP	88 (19.05)	222 (48.05)	JnP	54 (11.69)	10 (2.16)
100	TDP	265 (65.59)	YSRCP	81 (20.05)	184 (45.54)	JnP	47 (11.63)	11 (2.72)
101	TDP	400 (72.07)	YSRCP	88 (15.86)	312 (56.21)	JnP	52 (9.37)	15 (2.7)
102	YSRCP	547 (77.92)	TDP	116 (16.52)	431 (61.4)	JnP	27 (3.85)	12 (1.71)
103	YSRCP	327 (49.03)	TDP	261 (39.13)	66 (9.9)	JnP	63 (9.45)	16 (2.4)
104	TDP	337 (57.9)	YSRCP	165 (28.35)	172 (29.55)	JnP	57 (9.79)	23 (3.95)
105	TDP	413 (55.29)	YSRCP	210 (28.11)	203 (27.18)	JnP	103 (13.79)	21 (2.81)
106	TDP	333 (62.48)	YSRCP	120 (22.51)	213 (39.97)	JnP	55 (10.32)	25 (4.69)
107	TDP	365 (57.39)	YSRCP	194 (30.5)	171 (26.89)	JnP	47 (7.39)	30 (4.72)
108	TDP	184 (46.35)	YSRCP	154 (38.79)	30 (7.56)	JnP	48 (12.09)	11 (2.77)
109	TDP	272 (54.4)	YSRCP	149 (29.8)	123 (24.6)	JnP	51 (10.2)	28 (5.6)
110	TDP	429 (55.28)	YSRCP	219 (28.22)	210 (27.06)	JnP	78 (10.05)	50 (6.44)
								Contd

Contd....



DISCLAIMER

The Terms of Use and Disclaimer of Datanet India Private Limited (hereinafter referred to as "Datanet") for use of this analysis report of **Vijayawada East Assembly Constituency (Vijayawada East Vidhan Sabha)**:-

- Assembly Factbook™ is a Registered Trade Mark owned by Datanet.
- 2. All the maps are sketched and graphical representation only and have not been drawn to the scale and also not to represent the actual geographical area or boundary of the unit.
- 3. The data for the aforesaid analysis is based on authentic sources and has been culled from the various publications of Census, CSO and NSSO for district and block level data, various central and state government departments, Central & State Elections Commissions and the concerned Returning Officers' releases, Electoral Rolls, Election results and allied publications, internal assessment, surveys, estimates and analysis. Therefore, certain adjustment of data at micro level may have been done to arrive closer to the macro data.
- 4. Data have been provided on an "As Is" and "As AVAILABLE" basis
- 5. The colours shown in the maps or diagram and charts of a particular party, alliance or AC are indicative and do not represent them.
- 6. This publication which includes maps, sheets, graphs and data would be the property under copyright of Datanet only. The user may use these for its internal study, analysis and research purposes. It's public display, re-selling or any commercial uses by the user are not allowed.
- 7. Datanet has taken due care and caution in compilation and processing of data and allied information, but does not guarantee the accuracy, adequacy or completeness of any information/analysis and will be not responsible for any errors or omissions or for the results obtained from the use of such information/analysis.
- 8. All the contents for the publication have been culled from various authentic sources and Datanet reasonably believes such sources to be reliable, but does not make any representations, express or implied as to the accuracy or fitness of use of such information. The information or contents of the information/analysis do not constitute advice and should not be relied upon in making (or refraining from making) any decision. Any reliance placed upon the information provided by Datanet is the sole responsibility and strictly at the user's risk.
- 9. In no event will Datanet be liable for any damages (including, without limitation, damages for loss of business projects, or loss of profits) arising in contract, tort or otherwise from the use of or inability to use any of its contents, or from any action taken (or refrained from being taken) as a result of using the analysis or any of its contents. Datanet its directors, owners, editors, officials, employees, distributor and agents or any associate will not be liable for any errors in the information contained or any consequences arising from the use of the contents of the provided information/analysis.
- 10. If any provision of these terms and conditions is held invalid or illegal or unenforceable for any reason by any court of competent jurisdiction, such provision shall be severed and the remainder of provisions of the terms and conditions shall continue in full force and effect as if the Term of Use had been executed with the invalid, illegal or unenforceable provision eliminated.
- 11. If there are any discrepancies in the information provided, please bring it to attention of Datanet for suitable rectification measures.

Buy Online This Complete Book At

Datanet India eBooks Store

www.indiastatpublications.com

or go directly at

http://www.indiastatpublications.com/
Assembly_factbook/Andhra_Pradesh/Vijayawada/
Vijayawada_East

() indiastatelections

