

Andhra Pradesh

Assembly Factbook™

Visakhapatnam South Assembly Constituency




Key Electoral Data of Visakhapatnam South Assembly Constituency (Vidhan Sabha)



i) indiastat publications

Andhra Pradesh Assembly Factbook[™]

Visakhapatnam South Assembly Constituency



Visakhapatnam South Vidhan Sabha

Editor & Director

Dr. R.K. Thukral

Research Editor

Dr. Shafeeq Rahman

Compiled, Researched and Published by

Datanet India Pvt. Ltd.

D-100, 1st Floor, Okhla Industrial Area, Phase-I, New Delhi- 110020.

Ph.: 91-11- 43580781-84

Email: support@indiastatpublications.com Website: www.indiastatelections.com

Online Book Store:

www.indiastatpublications.com

Report No. : AFB/AP-022-0125

ISBN: 978-93-6219-680-4

First Edition: January, 2018

Eighth Updated Edition: January, 2025

Price: Rs.11500/-

US\$ 310

© Datanet India Pvt. Ltd.

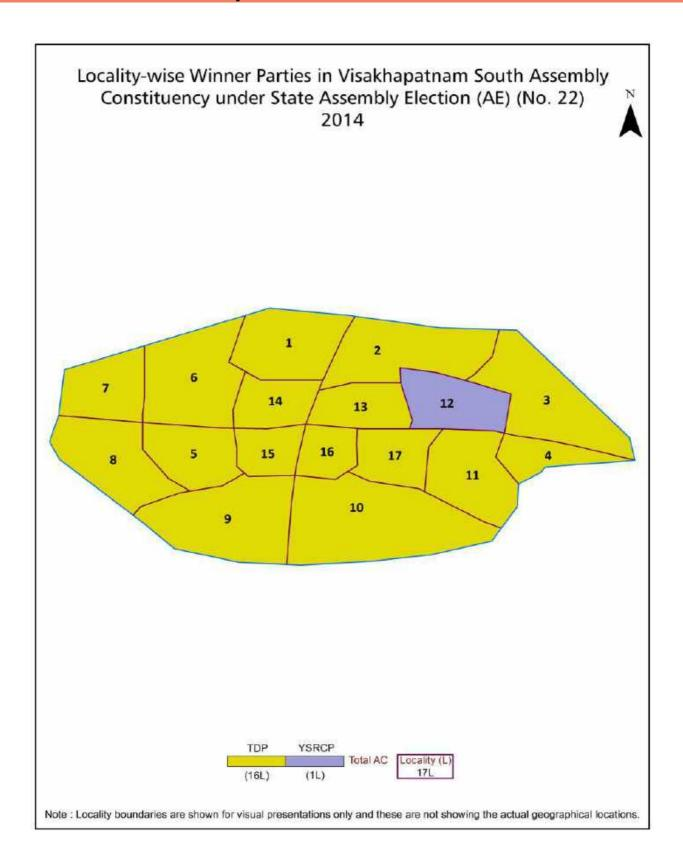
All rights reserved. No part of this book may be reproduced, stored in a retrieval system or transmitted in any form or by any means, mechanical photocopying, photographing, scanning, recording or otherwise without the prior written permission of the publisher. Please refer to Disclaimer at page no. 184 for the use of this publication.

Printed in India

Contents

No.	Particulars	Page No.				
1	Introduction Assembly Constituency - (Vidhan Sabha) at a Glance Features of Assembly as per Delimitation Commission of India (2008)	1-2				
2	Location and Political Maps Location Map Boundaries of Assembly Constituency - (Vidhan Sabha) in District Boundaries of Assembly Constituency under Parliamentary Constituency - (Lok Sabha) Locality-wise Winner Parties- 2024-PE, 2024-AE, 2019-PE, 2014-PE, 2014-AE, 2009-PE and 2009-AE					
3	Administrative Setup (2011) District Sub-district Towns Villages Inhabited Villages Uninhabited Villages Village Panchayat Intermediate Panchayat	12				
4	Demographics (2011) Population Households Rural/Urban Population Sex Ratio (Total & 0-6 Years) Religious Population Social Population Literacy Rate	13				
5	Electoral Features Important Dates of Last Elections Held Electors by Gender Service Electors Voters Voters Turnout Polling Stations & Average Number of Electors per Polling Station Electors by Age Group Present Elected Representatives	14-19				
6	Historical Summary Election Results Vote Share of Major Parties Winning Margin (Number & Percentage) Polarity of Parties Summary Result of Assembly Segment of Parliamentary Elections 2024, 2019, 2014 and 2009 Summary Result of Assembly Elections 2024, 2019, 2014 and 2009	20-29				
7	Polling Station Level Election Results Name and Number of Polling Station 2024-PE, 2024-AE, 2019-PE, 2014-PE, 2014-AE, 2009-PE and 2009-AE Polling Station-wise Electoral, Voter & Voter Turnout 2024-PE, 2024-AE, 2019-PE, 2014-PE, 2014-AE, 2009-PE and 2009-AE Polling Station wise Elections Results 2024-PE, 2024-AE, 2019-PE, 2014-PE, 2014-AE, 2009-PE and 2009-AE	30-177				
8	Share of Assembly Constituency Share of Assembly Constituency - (Vidhan Sabha) in State, District and Parliamentary Constituency - (Lok Sabha)	178				
9	Abbreviation & Sources	181-182				
10	Disclaimer	184				

Location & Political Map



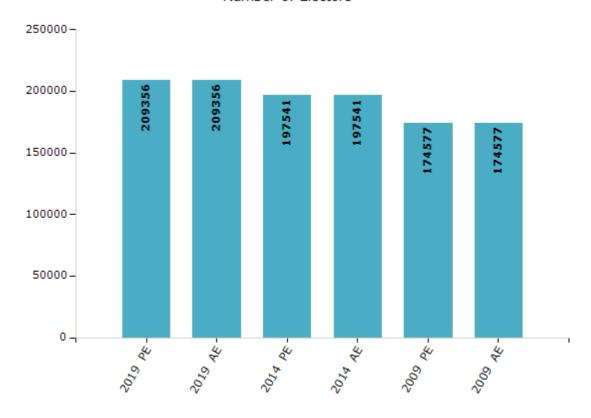
Electoral Features

Electors by Male & Female

Year	Male	Female	Others	Total	Yea
2019 PE	104826	104501	29	209356	1994 A
2019 AE	104826	104501	29	209356	1989 A
2014 PE	98653	98869	19	197541	1985 A
2014 AE	98653	98869	19	197541	1983 A
2009 PE	85823	88754	-	174577	1978 A
2009 AE	85823	88754	-	174577	1972 A
2004 PE	-	-	-	-	1967 A
2004 AE	-	-	-	-	1962 A
1999 PE	-	-	-	-	1957 A
1999 AE	-	-	-	-	1955 A

Year	Male	Female	Others	Total
1994 AE	-	-	-	-
1989 AE	-	-	-	-
1985 AE	-	-	-	-
1983 AE	-	-	-	-
1978 AE	-	-	-	-
1972 AE	-	-	-	-
1967 AE	-	-	-	-
1962 AE	-	-	-	-
1957 AE	-	-	-	-
1955 AE	-	-	-	-

Number of Electors



 $\textbf{Note:} \ \mathsf{AE} : \mathsf{Assembly} \ \mathsf{Election}, \ \mathsf{PE} : \mathsf{Assembly} \ \mathsf{Segment} \ \mathsf{of} \ \mathsf{Parliamentary} \ \mathsf{Election}$



Historical Summary Election Results

Summary Result of Assembly Election - 2014

Candidate Name	Party	Votes	Votes %
Vasupalli Ganesh Kumar	TDP	66686	51.45
Kola Guruvulu	YSRCP	48370	37.32
Dronamraju Srinivasa Rao	INC	8280	6.39
Chandra Mouli Patnayakuni	LSP	2251	1.74
Chintapalli Potharaju	JaSPa	808	0.62
Shaik Abdul Muneer	AAP	554	0.43
Mohammed Ziauddin	BSP	523	0.4
Amuloju Rama Mohan Rao	IND	284	0.22
Angati Apparao	IND	184	0.14
Shaik Basheer Ahmed	IND	144	0.11
Koppala Ram Kumar	IND	134	0.1
T.V.S. Prasad	IND	95	0.07
I.M. Ahmed	IND	93	0.07
Kavuru Anil Kumar	IND	90	0.07
Durga Prasad Guntu	IND	85	0.07
	NOTA	1032	0.8

Polling Station Level Election Results

Number and Name of Polling Stations (PS) (2014 AE)

Number of Polling Stations	Name of Polling Stations	Number of Polling Stations	Name of Polling Stations
1	Sree Kanya Road	22	Rasa Veedhi Gnanapuram
2	Railway New Colony	23	GnanapuramDayas Veedhi
3	Railway New Colony	24	Gnanapuram Siluva Gurthu Veedhi
4	Railway New Colony	25	GnanapuramSali Veedhi
5	Railway New Colony	26	Manyul Veedhi Gnanapuram
6	Railway New Colony	27	Manyul Veedhi Gnanapuram
7	Railway New Colony	28	Gnanapuram Railway Quarters
8	Railway New Colony	29	Gnanapuram Railway Quarters
9	Railway New Colony	30	Allipuram
10	Railway New Colony	31	Allipuram
11	Railway New Colony	32	Allipuram
12	Railway New Colony	33	Allipuram
13	Railway New Colony	34	Allipuram
14	Railway New Colony	35	Allipuram
15	Railway New Colony	36	Kobbari Thota Area
16	Railway New Colony	37	Allipuram
17	Gedda Veedhi Gnanapuram	38	Allipuram
18	Vadacharla Veedhi Kotus Veedhi Gnanapuram	39	Allipuram
19	Kakarla PetaGnanapuram	40	Allipuram
20	Kakarla Peta Gnanapuram	40A	Allipuram
21	Gnanapuram Post Office Veedhi	41	Atchiyamma Peta

Contd....



Polling Station Level Election Results

Polling Station-wise Votes Secured by Overall Top Five Parties in Visakhapatnam South Assembly in Assembly Election (AE) under Visakhapatnam Parliamentary Constituency in Andhra Pradesh (2014)

Number of Polling Station	Winner - Vasupalli Ganesh Kumar (TDP)	Runner- up - Kola Guruvulu (YSRCP)	3rd - Dronamraju Srinivasa Rao (INC)	4th - Chandra Mouli Patnayakuni (LSP)	5th - Chintapalli Potharaju (JASPA)	NOTA	Other	Total Votes Secured
36	110	313	29	8	0	3	8	471
37	270	91	36	7	1	5	4	414
38	278	116	9	6	3	4	11	427
39	510	349	59	12	7	3	11	951
40	276	189	35	13	4	3	8	528
40A	280	221	38	9	1	2	8	559
41	174	174	21	7	1	1	3	381
42	328	649	35	5	1	5	14	1037
43	384	605	45	6	3	3	34	1080
44	212	240	23	9	3	0	3	490
45	243	175	19	7	5	2	14	465
46	87	155	20	3	1	1	5	272
47	556	272	29	10	2	8	6	883
48	410	288	28	8	0	9	26	769
49	379	315	37	9	2	9	14	765
50	402	267	28	2	0	2	5	706
51	236	355	54	3	2	2	12	664
52	144	320	41	7	2	1	13	528
53	416	370	40	15	1	9	12	863
54	158	274	20	4	5	0	5	466
55	44	162	6	1	0	2	0	215
56	204	214	42	5	1	4	7	477
57	151	235	23	10	7	5	8	439
58	241	315	51	10	6	1	8	632
59	351	183	30	9	7	4	8	592
60	169	185	21	5	2	3	2	387
61	308	169	25	8	3 5	3	3	519
62	352	170	31	10 12	6	2	3 10	573
63	383	236	43					696
64 65	418 470	224 295	41 35	12	3	8	8 11	714
66	312	295	28	11	5	6	5	834 584
67	239	167	28	2	6	1	8	443
68	375	302	33	12	3	16	12	753
69	375 299	166	33	12	2	8	5	753 523
9	299	100	32	11		8	5	523

Contd....



Polling Station Level Election Results

Winner, Runner-up and 3rd Party Position & Winning Margin According to Polling Stations in Visakhapatnam South Assembly in Assembly Election (AE) under Visakhapatnam Parliamentary Constituency in Andhra Pradesh (2014)

Polling Station Number	Winner Party	Winner Votes (%)	Runner- up Party	Runner- up Votes (%)	Winning Margin Votes (%)	Third Party	Third Party Votes (%)	Other Votes (%)
74	TDP	256 (51.93)	YSRCP	204 (41.38)	52 (10.55)	INC	23 (4.67)	10 (2.03)
75	TDP	349 (64.75)	YSRCP	142 (26.35)	207 (38.4)	INC	21 (3.9)	27 (5.01)
76	TDP	297 (62.66)	YSRCP	129 (27.22)	168 (35.44)	INC	26 (5.49)	22 (4.64)
77	YSRCP	332 (50.61)	TDP	225 (34.3)	107 (16.31)	INC	76 (11.59)	23 (3.51)
78	TDP	310 (45.79)	YSRCP	306 (45.2)	4 (0.59)	INC	39 (5.76)	22 (3.25)
79	TDP	256 (48.48)	YSRCP	240 (45.45)	16 (3.03)	INC	13 (2.46)	19 (3.6)
80	YSRCP	231 (54.1)	TDP	158 (37)	73 (17.1)	INC	17 (3.98)	21 (4.92)
81	TDP	389 (49.05)	YSRCP	357 (45.02)	32 (4.03)	INC	24 (3.03)	23 (2.9)
82	TDP	284 (55.58)	YSRCP	212 (41.49)	72 (14.09)	INC	6 (1.17)	9 (1.76)
83	YSRCP	279 (56.59)	TDP	152 (30.83)	127 (25.76)	INC	46 (9.33)	16 (3.25)
84	TDP	286 (46.81)	YSRCP	281 (45.99)	5 (0.82)	INC	21 (3.44)	23 (3.76)
85	TDP	368 (54.28)	YSRCP	259 (38.2)	109 (16.08)	INC	22 (3.24)	29 (4.28)
86	TDP	161 (46)	YSRCP	161 (46)	0 (0)	INC	15 (4.29)	13 (3.71)
87	YSRCP	197 (51.3)	TDP	156 (40.63)	41 (10.67)	INC	21 (5.47)	10 (2.6)
88	TDP	495 (56.57)	YSRCP	301 (34.4)	194 (22.17)	INC	57 (6.51)	22 (2.51)
89	TDP	284 (48.46)	YSRCP	252 (43)	32 (5.46)	INC	25 (4.27)	25 (4.27)
90	TDP	197 (48.64)	YSRCP	177 (43.7)	20 (4.94)	INC	15 (3.7)	16 (3.95)
91	TDP	314 (57.83)	YSRCP	172 (31.68)	142 (26.15)	INC	33 (6.08)	24 (4.42)
92	TDP	348 (50.73)	YSRCP	289 (42.13)	59 (8.6)	INC	20 (2.92)	29 (4.23)
93	TDP	282 (54.65)	YSRCP	173 (33.53)	109 (21.12)	INC	33 (6.4)	28 (5.43)
94	TDP	192 (61.54)	YSRCP	84 (26.92)	108 (34.62)	INC	22 (7.05)	14 (4.49)
95	TDP	422 (57.97)	YSRCP	248 (34.07)	174 (23.9)	INC	30 (4.12)	28 (3.85)
96	TDP	217 (50.12)	YSRCP	187 (43.19)	30 (6.93)	INC	11 (2.54)	18 (4.16)
97	TDP	440 (43.14)	YSRCP	412 (40.39)	28 (2.75)	INC	131 (12.84)	37 (3.63)
98	YSRCP	469 (61.31)	TDP	224 (29.28)	245 (32.03)	INC	46 (6.01)	26 (3.4)
99	YSRCP	338 (56.62)	TDP	208 (34.84)	130 (21.78)	INC	32 (5.36)	19 (3.18)
100	YSRCP	340 (47.22)	TDP	320 (44.44)	20 (2.78)	INC	27 (3.75)	33 (4.58)
101	TDP	510 (60.14)	YSRCP	244 (28.77)	266 (31.37)	INC	62 (7.31)	32 (3.77)
102	TDP	226 (42.32)	YSRCP	195 (36.52)	31 (5.8)	INC	83 (15.54)	30 (5.62)
103	TDP	345 (67.38)	YSRCP	116 (22.66)	229 (44.72)	INC	31 (6.05)	20 (3.91)
104	TDP	168 (46.54)	YSRCP	127 (35.18)	41 (11.36)	INC	44 (12.19)	22 (6.09)
105	TDP	341 (57.7)	YSRCP	197 (33.33)	144 (24.37)	INC	35 (5.92)	18 (3.05)
106	TDP	135 (60.54)	YSRCP	50 (22.42)	85 (38.12)	INC	26 (11.66)	12 (5.38)
107	TDP	423 (55.88)	YSRCP	213 (28.14)	210 (27.74)	INC	79 (10.44)	42 (5.55)
108	YSRCP	256 (47.58)	TDP	226 (42.01)	30 (5.57)	INC	42 (7.81)	14 (2.6)
109	TDP	484 (49.95)	YSRCP	387 (39.94)	97 (10.01)	INC	65 (6.71)	33 (3.41)
110	TDP	270 (52.02)	YSRCP	185 (35.65)	85 (16.37)	INC	38 (7.32)	26 (5.01)
,								Contd

Contd....



DISCLAIMER

The Terms of Use and Disclaimer of Datanet India Private Limited (hereinafter referred to as "Datanet") for use of this analysis report of **Visakhapatnam South Assembly Constituency (Visakhapatnam South Vidhan Sabha)**:-

- 1. **Assembly Factbook™** is a Registered Trade Mark owned by Datanet.
- 2. All the maps are sketched and graphical representation only and have not been drawn to the scale and also not to represent the actual geographical area or boundary of the unit.
- 3. The data for the aforesaid analysis is based on authentic sources and has been culled from the various publications of Census, CSO and NSSO for district and block level data, various central and state government departments, Central & State Elections Commissions and the concerned Returning Officers' releases, Electoral Rolls, Election results and allied publications, internal assessment, surveys, estimates and analysis. Therefore, certain adjustment of data at micro level may have been done to arrive closer to the macro data.
- 4. Data have been provided on an "As Is" and "As AVAILABLE" basis
- 5. The colours shown in the maps or diagram and charts of a particular party, alliance or AC are indicative and do not represent them.
- 6. This publication which includes maps, sheets, graphs and data would be the property under copyright of Datanet only. The user may use these for its internal study, analysis and research purposes. It's public display, re-selling or any commercial uses by the user are not allowed.
- 7. Datanet has taken due care and caution in compilation and processing of data and allied information, but does not guarantee the accuracy, adequacy or completeness of any information/analysis and will be not responsible for any errors or omissions or for the results obtained from the use of such information/analysis.
- 8. All the contents for the publication have been culled from various authentic sources and Datanet reasonably believes such sources to be reliable, but does not make any representations, express or implied as to the accuracy or fitness of use of such information. The information or contents of the information/analysis do not constitute advice and should not be relied upon in making (or refraining from making) any decision. Any reliance placed upon the information provided by Datanet is the sole responsibility and strictly at the user's risk.
- 9. In no event will Datanet be liable for any damages (including, without limitation, damages for loss of business projects, or loss of profits) arising in contract, tort or otherwise from the use of or inability to use any of its contents, or from any action taken (or refrained from being taken) as a result of using the analysis or any of its contents. Datanet its directors, owners, editors, officials, employees, distributor and agents or any associate will not be liable for any errors in the information contained or any consequences arising from the use of the contents of the provided information/analysis.
- 10. If any provision of these terms and conditions is held invalid or illegal or unenforceable for any reason by any court of competent jurisdiction, such provision shall be severed and the remainder of provisions of the terms and conditions shall continue in full force and effect as if the Term of Use had been executed with the invalid, illegal or unenforceable provision eliminated.
- 11. If there are any discrepancies in the information provided, please bring it to attention of Datanet for suitable rectification measures.

Buy Online This Complete Book At

Datanet India eBooks Store

www.indiastatpublications.com

or go directly at

http://www.indiastatpublications.com/
Assembly_factbook/Andhra_Pradesh/Visakhapatnam/
Visakhapatnam South

indiastatelections

