

Delhi

Assembly Factbook[™]

Delhi Cantt Assembly Constituency



Key Electoral Data of Delhi Cantt Assembly Constituency (Vidhan Sabha)

(i) indiastat publications

Delhi Assembly Factbook[™] Delhi Cantt Assembly Constituency



Delhi Cantt Vidhan Sabha

Editor & Director

Dr. R.K. Thukral

Research Editor

Dr. Shafeeq Rahman

Compiled, Researched and Published by

Datanet India Pvt. Ltd. D-100, 1st Floor,

Okhla Industrial Area, Phase-I, New Delhi- 110020. Ph.: 91-11- 43580781-84 Email : support@indiastatpublications.com Website : www.indiastatelections.com

Online Book Store :

www.indiastatpublications.com

Report No. : AFB/DL-38-0125

ISBN : 978-93-5293-408-9

First Edition : January, 2018

Eighth Updated Edition : January, 2025

Price : Rs. 11500/-

US\$ 310

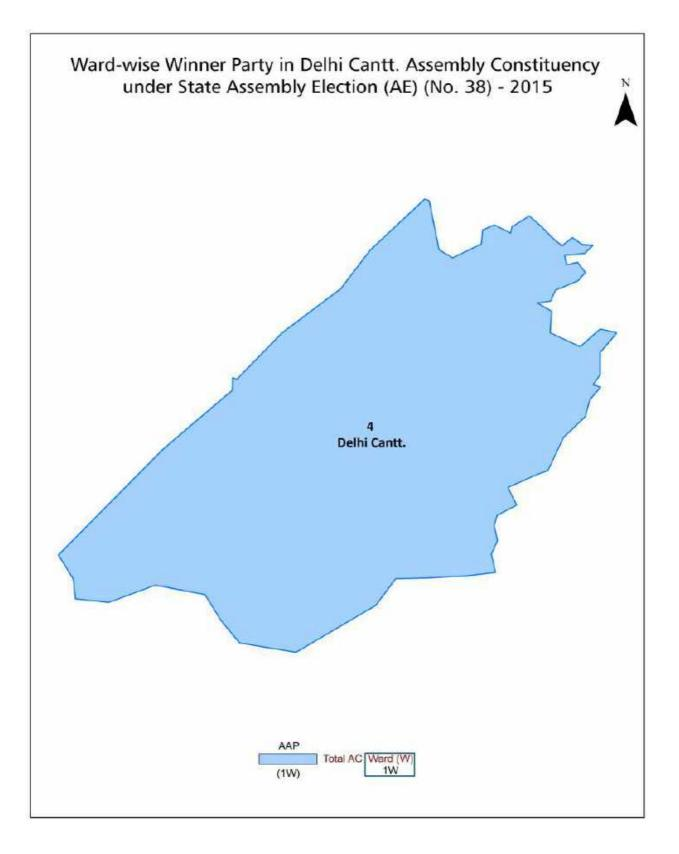
© Datanet India Pvt. Ltd.

All rights reserved. No part of this book may be reproduced, stored in a retrieval system or transmitted in any form or by any means, mechanical photocopying, photographing, scanning, recording or otherwise without the prior written permission of the publisher. Please refer to Disclaimer at page no. 135 for the use of this publication.

Printed in India

No.	Particulars	Page No.
1	Introduction Assembly Constituency at a Glance Features of Assembly as per Delimitation Commission of India (2008)	1-2
2	Location and Political Maps Location Map Boundaries of Assembly Constituency in District Boundaries of Assembly Constituency under Parliamentary Constituency Ward-wise Winner Parties-	3-11
3	Electoral Features Important Dates of Last Elections Held Electors by Gender Service Electors Voters Voters Turnout Polling Stations & Average Number of Electors per Polling Station Electors by Age Group Present Elected Representatives	12-17
4	Historical Summary Election Results Vote Share of Major Parties Winning Margin (Number & Percentage) Polarit Summary Result of Assembly Segment of Parliamentary Election 2024, 2019 2014, 2009, 2004 and 1999 Summary Result of Assembly Elections 2025, 20 2015, 2013, 2008, 2003, 1998, 1993, 1983, 1977, 1972 and 1952	1
5	Polling Station Level Election Results Name and Number of Polling Station 2025, 2024, 2020, 2019, 2015, 2014, 2013, 2009 and 2008 Polling Station-wise Electoral, Voter & Voter Turnout 2025, 2024, 2020, 2019, 2015, 2014, 2013, 2009 and 2008 Polling Station wise Elections Results 2025, 2024, 2020, 2019, 2015, 2014, 2013, 2009 & 20	38-127 08
6	Share of Assembly Constituency Share of Assembly Constituency in State and Parliamentary Constituency	128
7	Abbreviation & Sources	129-130
8	Disclaimer	131

Location & Political Map



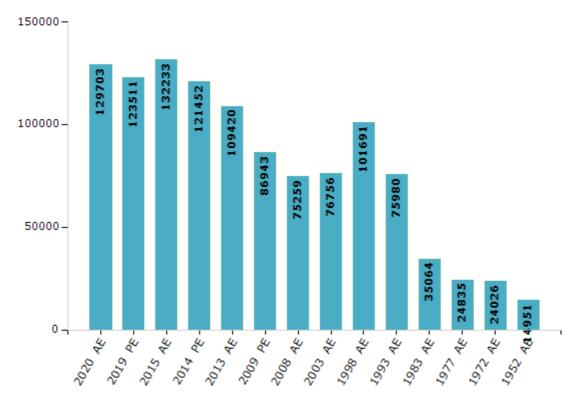




Electoral Features

Electors by Male & Female

Year	Male	Female	Others	Total	Year	Male	Female	Others	Total
2020 AE	75853	53844	6	129703	2003 AE	45480	31276	-	76756
2019 PE	72508	51001	2	123511	1999 PE	-	-	-	-
2015 AE	78031	54191	11	132233	1998 AE	62470	39221	-	101691
2014 PE	71796	49645	11	121452	1993 AE	41903	34077	-	75980
2013 AE	64636	44775	9	109420	1983 AE	20404	14660	-	35064
2009 PE	50751	36192	0	86943	1977 AE	13821	11014	-	24835
2008 AE	42015	33244	-	75259	1972 AE	13865	10161	-	24026
2004 PE	-	-	-	-	1952 AE	-	-	-	14951



Number of Electors

Note : AE : Assembly Election, PE : Assembly Segment of Parliamentary Election

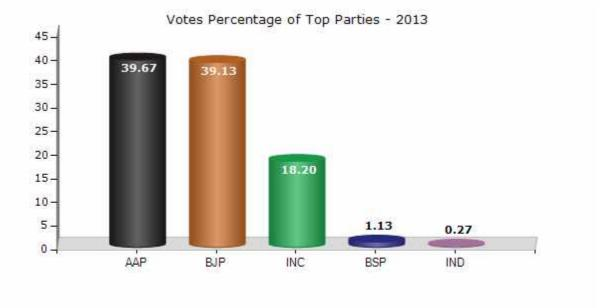
🕽 indiastatelections



Historical Summary Election Results

Summary Result of Assembly Election - 2013

Candidate Name	Party	Votes	Votes %
Surender Singh	AAP	26124	39.67
Karan Singh Tanwar	ВЈР	25769	39.13
Ashok Kumar Jain	INC	11988	18.2
Rajesh Pihal	BSP	745	1.13
Ravi Kumar	IND	176	0.27
Sunil Kumar Singh	IND	146	0.22
Sanjeev Tokas	IND	143	0.22
Sanjay Kumar Nanda	SHS	120	0.18
Surender Kumar	IND	94	0.14
Heera Lal	RJAP	44	0.07
Ashok Jindal	IND	34	0.05
	NOTA	478	0.73





Polling Station Level Election Results

Number and Name of Polling Stations (PS) (2020)

Number of Polling Stations	Name of Polling Stations
1	Kendriya Vidyalaya No-3 Ring Road Naraina C B Naraina
2	Kendriya Vidyalaya No-3 Ring Road Naraina C B Naraina
3	Kendriya Vidyalaya No-3 Ring Road Naraina C B Naraina
4	Kendriya Vidyalaya No-3 Ring Road Naraina C B Naraina
5	Kendriya Vidyalaya No-3 Ring Road Naraina C B Naraina
6	Kendriya Vidyalaya No-3 Ring Road Naraina C B Naraina
7	Kendriya Vidyalaya No-3 Ring Road Naraina C B Naraina
8	Kendriya Vidyalaya No-3 Ring Road Naraina C B Naraina
9	Kendriya Vidyalaya No-3 Ring Road Naraina C B Naraina
10	Kendriya Vidyalaya No-3 Ring Road Naraina C B Naraina
11	Kendriya Vidyalaya No-3 Ring Road Naraina C B Naraina
12	Kendriya Vidyalaya No-3 Ring Road Naraina C B Naraina
13	Smt. Indira Gandhi, Cantonment Board Sr. Sec School, Old Nangal, Delhi Cantt.
14	Smt. Indira Gandhi, Cantonment Board Sr. Sec School, Old Nangal, Delhi Cantt.
15	Smt. Indira Gandhi, Cantonment Board Sr. Sec School, Old Nangal, Delhi Cantt.
16	Smt. Indira Gandhi, Cantonment Board Sr. Sec School, Old Nangal, Delhi Cantt.
17	Smt. Indira Gandhi, Cantonment Board Sr. Sec School, Old Nangal, Delhi Cantt.
18	Community Centre Panchvati Panchvati
19	Community Centre Panchvati Panchvati
20	Community Centre Panchvati Panchvati
21	Community Centre Panchvati Panchvati

Number of Polling Stations	Name of Polling Stations
22	Sardar Vallabhbhai Patel Cantonment Board Sr.Sec School, Sadar Bazar, Delhi Cantt
23	Sardar Vallabhbhai Patel Cantonment Board Sr.Sec School, Sadar Bazar, Delhi Cantt
24	Sardar Vallabhbhai Patel Cantonment Board Sr.Sec School, Sadar Bazar, Delhi Cantt
25	Office Of Cantonment Board Delhi, Delhi Cantt Sadar Bazar
26	K.V No. 1 Sadar Bazar Delhi Cantt
27	K.V No. 1 Sadar Bazar Delhi Cantt
28	K.V No. 1 Sadar Bazar Delhi Cantt
29	K.V No. 1 Sadar Bazar Delhi Cantt
30	Sardar Vallabhbhai Patel Cantonment Board Sr.Sec School, Sadar Bazar, Delhi Cantt
31	Office Of Cantonment Board Delhi, Delhi Cantt Sadar Bazar
32	Army Public School, Delhi Cantt Delhi Cantt
33	Army Public School, Delhi Cantt Delhi Cantt
34	Army Public School, Delhi Cantt Delhi Cantt
35	Army Public School, Delhi Cantt Delhi Cantt
36	Employment Exchange Office, Kirbi Place, Delhi Cantt Kirbi Place Delhi Cantt
37	Employment Exchange Office, Kirbi Place, Delhi Cantt Kirbi Place Delhi Cantt
38	St. Mother Teresa, Cantonment Board Sr. Sec. School, Uri Enclave, Delhi Cantt
39	St. Mother Teresa, Cantonment Board Sr. Sec. School, Uri Enclave, Delhi Cantt
40	K.V No. 4 Kandhar Line, Delhi Cantt
41	St. Mother Teresa, Cantonment Board Sr. Sec. School, Uri Enclave, Delhi Cantt
42	Sbv Delhi Cantt Kabul Line

Contd....

Polling Station Level Election Results

Polling Station-wise Votes Secured by Overall Top Five Parties in Delhi Cantt Assembly in Assembly Election (AE) under New Delhi Parliamentary Constituency in Delhi (2020)

Number of Polling Station	Winner - Virender Singh Kadian (AAP)	Runner-up - Manish Singh (BJP)	3rd - Sandeep Tanwar (INC)	4th - Nand Kishore Beniwal (BSP)	5th - Surender Singh (NCP)	ΝΟΤΑ		Total Votes Secured
36	90	81	33	0	1	3	1	209
37	209	89	39	2	0	1	5	345
38	269	133	391	41	32	8	22	896
39	236	131	45	11	1	1	3	428
40	54	65	8	0	6	2	0	135
41	248	156	44	4	2	7	1	462
42	187	136	39	1	6	2	2	373
43	137	110	35	0	4	2	0	288
44	248	147	77	1	4	1	1	479
45	59	31	38	1	0	0	2	131
46	362	304	110	2	2	4	5	789
47	12	11	0	0	0	0	0	23
48	274	128	29	3	0	0	6	440
49	210	140	44	135	5	3	2	539
50	251	136	33	34	2	2	3	461
51	280	371	82	44	74	4	5	860
52	165	190	46	10	43	0	0	454
53	102	115	18	0	7	1	0	243
54	291	188	35	75	8	3	6	606
55	313	156	20	208	4	5	10	716
56	412	121	107	107	13	3	7	770
57	107	161	40	19	2	2	1	332
58	169	121	50	24	0	1	0	365
59	335	154	41	118	5	3	16	672
60	112	104	16	5	29	0	2	268
61	642	155	57	149	26	2	21	1052
62	468	134	33	172	3	7	52	869
63	458	109	38	126	5	1	28	765
64	231	186	42	2	5	1	6	473
65	120	103	11	0	3	2	5	244
66	300	145	47	8	3	1	6	510
67	8	4	0	1	0	0	0	13
68	250	162	22	1	2	1	4	442
69	247	186	98	2	1	2	3	539
70	128	148	19	1	0	1	0	297

Contd....



Polling Station Level Election Results

Winner, Runner-up and 3rd Party Position & Winning Margin According to Polling Stations in Delhi Cantt Assembly in Assembly Election (AE) under New Delhi Parliamentary Constituency in Delhi (2020)

AAP IG3 (47.38) BJP IJ3 (40.12) Z2 (7.26) IAC IJ3 (9.59) ID (2.11) 72 AAP 220 (48.35) BAP ID (2.11) INC ID (2.13) IC (1.13) 73 BAP 78 (5.13.2) AAP ID (3.13,3) IC (1.13) INC ID (6.8) ID (6.8) 74 AAP III (53.08) AAP III (3.8.39) III (4.8.39) III (4.8.39) INC ID (5.1.4) C (1.2.1) 76 BAP III (53.08) AAP III (3.8.39) III (4.8.39) III (4.3.5) INC III (5.6.3) ID (5.1.4) C (1.2.1.4) C (1.2.1.4) III (2.1.3.3) 76 BAP III (5.1.6.1.4) AAP III (2.5.0.8) III (3.1.3.3.3) III (2.1.3.3) IIII (2.1.3.3) III (2.1.3.3)	Polling Station Number	Winner Party	Winner Votes (%)	Runner- up Party	Runner- up Votes (%)	Winning Margin Votes (%)	Third Party	Third Party Votes (%)	Other Votes (%)
73 BJP 78 (51.32) AAP 61 (40.13) 17 (11.19) NCP 9 (5.92) 4 (2.63) 74 AAP 135 (48.91) BJP 103 (37.32) 32 (11.59) NCP 19 (5.88) 19 (5.88) 75 AAP 278 (48.77) BJP 205 (39.47) 53 (9.3) INC 102 (5.69) 62 (2.84) 76 BJP 80 (57.14) AAP 41 (29.29) 39 (27.85) INC 17 (12.14) 2 (1.43) 78 BJP 60 (47.24) AAP 56 (44.09) 4 (3.15) NCP 5 (3.94) 6 (4.72) 79 AAP 412 (60.15) BJP 206 (30.07) 206 (30.08) INC 19 (9.93) (3.78) 81 AAP 121 (34.07) INC 181 (37.63) 31 (6.44) BJP 74 (15.38) 14 (2.91) 82 AAP 422 (56.72) BJP 233 (31.32) 189 (25.4) INC 66 (8.87) 233 (3.39) 83 AAP 166 (61.53) BJP 124 (38.04) 414 (3.4) INC 66 (8.87) 233 (3.63) INC 236 (3.63) <td>71</td> <td>AAP</td> <td>163 (47.38)</td> <td>BJP</td> <td>138 (40.12)</td> <td>25 (7.26)</td> <td>INC</td> <td>33 (9.59)</td> <td>10 (2.91)</td>	71	AAP	163 (47.38)	BJP	138 (40.12)	25 (7.26)	INC	33 (9.59)	10 (2.91)
74 AAP 135 (48.91) BJP 103 (37.32) 32 (11.99) NCP 19 (6.88) 19 (6.88) 75 AAP 278 (48.77) BJP 225 (39.47) 53 (9.3) INC 44 (8.42) 19 (3.33) 76 BJP 112 (53.08) AAP 81 (38.39) 31 (14.69) INC 12 (5.69) 6 (2.44) 77 BJP 80 (57.14) AAP 41 (129.29) 39 (27.85) INC 17 (12.14) 2 (1.43) 78 BJP 60 (47.24) AAP 56 (4.09) 4 (1.15) NCP 5 (3.40) 64 (4.22) 23 (3.36) 80 AAP 127 (53.36) BJP 236 (31.32) 189 (25.4) INC 66 (8.7) 23 (3.39) 81 AAP 422 (56.72) BJP 233 (31.2) 189 (25.4) INC 66 (8.8) 22 (4.21) 84 AAP 166 (51.53) BJP 124 (38.04) 44 (13.49) INC 24 (5.8) 17 (3.84) INC 67 (11.47) 13 (2.23) 85 AAP 256 (56.62) BJP 139 (26.58) 177 (3.84) INC <td>72</td> <td>AAP</td> <td>220 (48.35)</td> <td>BJP</td> <td>193 (42.42)</td> <td>27 (5.93)</td> <td>INC</td> <td>37 (8.13)</td> <td>5 (1.1)</td>	72	AAP	220 (48.35)	BJP	193 (42.42)	27 (5.93)	INC	37 (8.13)	5 (1.1)
75 AAP 278 (48.77) BJP 225 (39.47) 53 (9.3) INC 48 (8.42) 19 (3.3) 76 BJP 112 (53.08) AAP 81 (38.39) 31 (14.69) INC 12 (5.69) 6 (2.84) 77 BJP 80 (57.14) AAP 41 (29.29) 39 (27.85) INC 17 (12.14) 2 (1.3) 78 BJP 60 (47.24) AAP 56 (44.09) 4 (3.15) NCP 5 (3.94) 6 (4.22) 79 AAP 412 (61.5) BJP 206 (30.07) 206 (30.08) INC 44 (6.42) 23 (3.36) 80 AAP 127 (53.36) BJP 233 (31.32) 189 (25.4) INC 19 (7.98) 9 (3.76) 81 AAP 216 (60.42) BJP 139 (26.59) 177 (3.84) INC 46 (8.8) 22 (3.09) 83 AAP 356 (52.75) BJP 249 (40.29) 77 (12.46) INC 33 (5.3) 10 (1.62) 84 AAP 266 (53.5) BJP 277 (42.93) <td>73</td> <td>BJP</td> <td>78 (51.32)</td> <td>AAP</td> <td>61 (40.13)</td> <td>17 (11.19)</td> <td>NCP</td> <td>9 (5.92)</td> <td>4 (2.63)</td>	73	BJP	78 (51.32)	AAP	61 (40.13)	17 (11.19)	NCP	9 (5.92)	4 (2.63)
76 BJP 112 (53.08) AAP 81 (38.39) 31 (14.69) INC 12 (5.69) 6 (2.84) 77 BJP 80 (57.14) AAP 41 (29.29) 39 (27.85) INC 17 (12.14) 2 (1.43) 78 BJP 60 (47.24) AAP 56 (44.09) 4 (3.15) NCP 5 (3.94) 66 (4.22) 79 AAP 412 (60.15) BJP 206 (30.07) 206 (30.08) INC 44 (6.42) 23 (3.78) 81 AAP 212 (44.07) INC 181 (37.63) 31 (6.44) BJP 74 (15.38) 14 (2.91) 82 AAP 422 (56.72) BJP 233 (3.132) 189 (25.4) INC 66 (8.87) 23 (3.09) 83 AAP 316 (60.42) BJP 124 (38.04) 44 (13.49) INC 22 (6.75) 12 (3.68) 84 AAP 354 (60.62) BJP 120 (25.68) 204 (34.94) INC 67 (11.47) 13 (2.23) 87 AAP 268 (48.55) BJP 25	74	AAP	135 (48.91)	BJP	103 (37.32)	32 (11.59)	NCP	19 (6.88)	19 (6.88)
77 BJP 80 (57.14) AAP 41 (29.29) 39 (27.85) INC 17 (12.14) 2 (1.43) 78 BJP 60 (47.24) AAP 56 (44.09) 4 (3.15) NCP 5 (3.94) 6 (4.72) 79 AAP 412 (60.15) BJP 206 (30.07) 206 (30.08) INC 44 (6.42) 23 (3.36) 80 AAP 127 (53.36) BJP 83 (34.87) 44 (18.49) INC 19 (7.98) 9 (3.78) 81 AAP 212 (44.07) INC 181 (37.63) 31 (6.44) BJP 74 (15.38) 14 (2.91) 82 AAP 422 (56.72) BJP 139 (26.58) 177 (33.84) INC 46 (8.8) 22 (4.21) 84 AAP 166 (51.53) BJP 124 (38.04) 44 (13.49) INC 33 (5.34) 10 (1.62) 85 AAP 326 (52.75) BJP 237 (42.93) 31 (5.22) INC 30 (5.43) 17 (3.82) 86 AAP 266 (54.55) BJP 237 (4	75	AAP	278 (48.77)	BJP	225 (39.47)	53 (9.3)	INC	48 (8.42)	19 (3.33)
78 BJP 60 (47.24) AAP 56 (44.09) 4 (3.15) NCP 5 (3.94) 6 (4.72) 79 AAP 412 (60.15) BJP 206 (30.07) 206 (30.08) INC 44 (6.42) 23 (3.36) 80 AAP 127 (53.36) BJP 83 (34.87) 44 (18.49) INC 19 (7.98) 9 (3.78) 81 AAP 212 (44.07) INC 181 (37.63) 31 (6.44) BJP 74 (15.38) 14 (2.91) 82 AAP 422 (55.7) BJP 233 (3.32) 189 (25.4) INC 66 (8.87) 23 (3.09) 83 AAP 166 (51.53) BJP 124 (38.04) 44 (13.49) INC 22 (6.75) 12 (3.68) 85 AAP 326 (52.75) BJP 237 (2.93) INC 30 (5.34) 17 (3.84) 86 AAP 266 (4.55) BJP 237 (2.93) INC 30 (5.34) 17 (3.28) 87 AAP 266 (54.62) BJP 150 (2.93) INC S0 (5.48)	76	BJP	112 (53.08)	AAP	81 (38.39)	31 (14.69)	INC	12 (5.69)	6 (2.84)
79AAP412 (60.15)BJP206 (30.07)206 (30.08)INC44 (6.42)22 (3.36)80AAP127 (53.36)BJP83 (34.87)44 (18.49)INC19 (7.98)9 (3.78)81AAP212 (44.07)INC181 (37.63)31 (6.44)BJP74 (15.38)14 (2.91)82AAP422 (56.72)BJP233 (31.32)189 (25.4)INC66 (8.87)22 (3.09)83AAP316 (60.42)BJP139 (26.58)177 (33.84)INC46 (8.8)22 (4.21)84AAP136 (60.42)BJP124 (38.04)44 (13.49)INC46 (8.8)22 (4.21)85AAP326 (52.75)BJP249 (40.29)77 (12.46)INC33 (5.34)10 (1.62)86AAP354 (60.62)BJP150 (25.68)204 (34.94)INC67 (11.47)13 (2.23)87AAP268 (48.55)BJP227 (42.93)31 (5.62)INC30 (5.43)17 (3.08)88AAP462 (57.89)BJP250 (31.33)212 (26.56)INC66 (8.27)20 (2.51)89AAP236 (53.95)BJP174 (35.73)92 (18.89)INC36 (6.64)13 (3.26)91AAP269 (54.62)BJP174 (25.73)INC73 (9.03)19 (2.75)92AAP244 (56.48)BJP150 (34.72)94 (21.76)INC30 (6.94)8 (1.85)93AAP246 (55.07)BJP271 (33.54)174 (21.53)<	77	BJP	80 (57.14)	AAP	41 (29.29)	39 (27.85)	INC	17 (12.14)	2 (1.43)
80 AAP 127 (53.36) BJP 83 (34.87) 44 (18.49) INC 19 (7.98) 9 (3.78) 81 AAP 212 (44.07) INC 181 (37.63) 31 (6.44) BJP 74 (15.38) 14 (2.91) 82 AAP 422 (56.72) BJP 233 (31.32) 189 (25.4) INC 66 (8.87) 23 (3.09) 83 AAP 316 (60.42) BJP 139 (26.58) 177 (3.84) INC 46 (8.8) 22 (4.21) 84 AAP 168 (51.53) BJP 124 (38.04) 44 (13.49) INC 22 (6.75) 12 (3.68) 85 AAP 326 (52.75) BJP 237 (42.93) 31 (5.62) INC 30 (5.43) 17 (3.80) 86 AAP 462 (57.89) BJP 250 (31.33) 212 (26.56) INC 66 (8.27) 20 (2.51) 87 AAP 266 (48.55) BJP 150 (25.78) 123 (30.53) INC 36 (6.82) 13 (3.23) 90 AAP 266 (54.62) BJP <t< td=""><td>78</td><td>BJP</td><td>60 (47.24)</td><td>AAP</td><td>56 (44.09)</td><td>4 (3.15)</td><td>NCP</td><td>5 (3.94)</td><td>6 (4.72)</td></t<>	78	BJP	60 (47.24)	AAP	56 (44.09)	4 (3.15)	NCP	5 (3.94)	6 (4.72)
AAP 212 (44.07) INC 181 (37.6) 31 (6.41) BP 74 (5.38) 14 (2.91) 82 AAP 422 (56.72) BJP 233 (31.32) 189 (25.4) INC 66 (8.87) 23 (3.9) 83 AAP 316 (60.42) BJP 139 (26.58) 177 (33.84) INC 46 (8.8) 22 (4.21) 84 AAP 168 (51.53) BJP 124 (38.04) 44 (13.49) INC 22 (6.75) 12 (3.68) 85 AAP 326 (52.75) BJP 249 (40.29) 77 (12.46) INC 67 (11.47) 13 (2.33) 86 AAP 354 (60.62) BJP 150 (25.68) 204 (34.94) INC 67 (11.47) 13 (2.33) 87 AAP 268 (48.55) BJP 250 (31.33) 212 (2.65) INC 66 (8.27) 20 (2.51) 88 AAP 266 (54.62) BJP 174 (35.73) 92 (18.89) INC 34 (6.98) 13 (2.67) 91 AAP 266 (54.62) BJP 157 (33.54)	79	AAP	412 (60.15)	BJP	206 (30.07)	206 (30.08)	INC	44 (6.42)	23 (3.36)
82 AAP 422 (56.72) BJP 233 (31.32) 189 (25.4) INC 66 (8.87) 23 (3.9) 83 AAP 316 (60.42) BJP 139 (26.58) 177 (33.84) INC 46 (8.8) 22 (4.21) 84 AAP 168 (51.53) BJP 124 (38.04) 44 (13.49) INC 22 (6.75) 12 (3.68) 85 AAP 326 (52.75) BJP 249 (40.29) 77 (12.46) INC 33 (5.34) 10 (1.62) 86 AAP 354 (60.62) BJP 150 (25.68) 204 (34.94) INC 67 (11.47) 13 (2.33) 87 AAP 268 (48.55) BJP 237 (42.93) 31 (5.62) INC 30 (5.43) 17 (3.08) 88 AAP 462 (57.89) BJP 116 (28.78) 123 (3.53) INC 35 (8.68) 13 (2.67) 90 AAP 266 (54.62) BJP 197 (28.8) 172 (25.15) INC 39 (6.94) 81 (8.5) 91 AAP 244 (56.48) BJP <	80	AAP	127 (53.36)	BJP	83 (34.87)	44 (18.49)	INC	19 (7.98)	9 (3.78)
83 AAP 316 (60.42) BJP 139 (26.58) 177 (3.84) INC 46 (8.8) 22 (4.21) 84 AAP 168 (51.53) BJP 124 (38.04) 44 (13.49) INC 22 (6.75) 12 (3.68) 85 AAP 326 (52.75) BJP 249 (40.29) 77 (12.46) INC 33 (5.34) 10 (1.62) 86 AAP 354 (60.62) BJP 150 (25.68) 204 (34.94) INC 67 (11.47) 13 (2.23) 87 AAP 268 (48.55) BJP 237 (42.93) 31 (5.62) INC 30 (5.43) 17 (3.08) 88 AAP 462 (57.89) BJP 250 (31.33) 212 (26.56) INC 66 (8.27) 20 (2.51) 89 AAP 239 (59.31) BJP 116 (28.78) 123 (30.53) INC 35 (8.68) 13 (3.23) 90 AAP 266 (54.62) BJP 197 (28.8) 17C (2.51) INC 94 (4.47) 19 (2.85) 91 AAP 291 (45.54) BJP 291 (28.8) 1NC 73 (9.03) 19 (2.55) 92 AAP <td>81</td> <td>AAP</td> <td>212 (44.07)</td> <td>INC</td> <td>181 (37.63)</td> <td>31 (6.44)</td> <td>BJP</td> <td>74 (15.38)</td> <td>14 (2.91)</td>	81	AAP	212 (44.07)	INC	181 (37.63)	31 (6.44)	BJP	74 (15.38)	14 (2.91)
84 AAP 168 (51.53) BJP 124 (38.04) 44 (13.49) INC 22 (6.75) 12 (3.68) 85 AAP 326 (52.75) BJP 249 (40.29) 77 (12.46) INC 33 (5.34) 10 (1.62) 86 AAP 354 (60.62) BJP 150 (25.68) 204 (34.94) INC 67 (11.47) 13 (2.23) 87 AAP 268 (48.55) BJP 237 (42.93) 31 (5.62) INC 30 (5.43) 17 (3.08) 88 AAP 462 (57.89) BJP 250 (31.33) 212 (26.56) INC 66 (8.27) 20 (2.51) 89 AAP 239 (59.31) BJP 116 (28.78) 123 (30.53) INC 34 (6.98) 13 (2.67) 91 AAP 266 (54.62) BJP 197 (28.8) 172 (25.15) INC 99 (14.47) 19 (2.78) 92 AAP 244 (56.48) BJP 150 (34.72) 94 (21.76) INC 30 (6.94) 8 (1.85) 93 AAP 244 (56.48) BJP	82	AAP	422 (56.72)	BJP	233 (31.32)	189 (25.4)	INC	66 (8.87)	23 (3.09)
85AAP326 (52.75)BJP249 (40.29)77 (12.46)INC33 (5.34)10 (1.62)86AAP354 (60.62)BJP150 (25.68)204 (34.94)INC67 (11.47)13 (2.23)87AAP268 (48.55)BJP237 (42.93)31 (5.62)INC30 (5.43)17 (3.08)88AAP462 (57.89)BJP250 (31.33)212 (26.56)INC66 (8.27)20 (2.51)89AAP239 (59.31)BJP116 (28.78)123 (30.53)INC35 (6.68)13 (3.23)90AAP266 (54.62)BJP174 (35.73)92 (18.99)INC34 (6.98)13 (2.67)91AAP369 (53.95)BJP197 (28.8)172 (25.15)INC99 (14.47)19 (2.78)92AAP244 (56.48)BJP150 (34.72)94 (21.76)INC30 (6.94)8 (1.85)93AAP445 (55.07)BJP271 (33.54)174 (21.53)INC73 (9.03)19 (2.35)94AAP291 (45.54)BJP209 (32.71)82 (12.83)INC77 (15.18)42 (6.57)95AAP483 (62.08)BJP133 (23.52)300 (38.65)INC57 (7.33)55 (7.07)96AAP250 (59.52)BJP147 (35)103 (24.52)INC16 (3.81)7 (1.67)97AAP266 (57.87)BJP122 (34.27)84 (23.6)INC20 (5.62)8 (2.52)98AAP186 (58.68)BJP103 (24.29)	83	AAP	316 (60.42)	BJP	139 (26.58)	177 (33.84)	INC	46 (8.8)	22 (4.21)
86AAP354 (60.62)BJP150 (25.68)204 (34.94)INC67 (11.47)13 (2.23)87AAP268 (48.55)BJP237 (42.93)31 (5.62)INC30 (5.43)17 (3.08)88AAP462 (57.89)BJP250 (31.33)212 (26.56)INC66 (8.27)20 (2.51)89AAP239 (59.31)BJP116 (28.78)123 (30.53)INC35 (8.68)13 (3.23)90AAP266 (54.62)BJP174 (35.73)92 (18.89)INC34 (6.98)13 (2.67)91AAP369 (53.95)BJP197 (28.8)172 (25.15)INC99 (14.47)19 (2.78)92AAP244 (56.48)BJP150 (34.72)94 (21.76)INC30 (6.94)8 (1.85)93AAP445 (55.07)BJP271 (33.54)174 (21.53)INC73 (9.03)19 (2.35)94AAP291 (45.54)BJP209 (32.71)82 (12.83)INC97 (15.18)42 (6.57)95AAP483 (62.08)BJP183 (23.52)300 (38.56)INC57 (7.33)55 (7.07)96AAP250 (59.52)BJP147 (35)103 (24.52)INC16 (3.81)7 (1.67)97AAP206 (57.87)BJP122 (34.27)84 (23.6)INC20 (6.31)8 (2.52)98AAP186 (58.68)BJP103 (32.49)83 (26.19)INC20 (6.31)8 (2.52)99AAP300 (61.35)BJP165 (33.74)<	84	AAP	168 (51.53)	BJP	124 (38.04)	44 (13.49)	INC	22 (6.75)	12 (3.68)
87AAP268 (48.55)BJP237 (42.93)31 (5.62)INC30 (5.43)17 (3.08)88AAP462 (57.89)BJP250 (31.33)212 (26.56)INC66 (8.27)20 (2.51)89AAP239 (59.31)BJP116 (28.78)123 (30.53)INC35 (8.68)13 (3.23)90AAP266 (54.62)BJP174 (35.73)92 (18.89)INC34 (6.98)13 (2.67)91AAP369 (53.95)BJP197 (28.8)172 (25.15)INC99 (14.47)19 (2.78)92AAP244 (56.48)BJP150 (34.72)94 (21.76)INC30 (6.94)8 (1.85)93AAP445 (55.07)BJP271 (33.54)174 (21.53)INC73 (9.03)19 (2.35)94AAP291 (45.54)BJP209 (32.71)82 (12.83)INC97 (15.18)42 (6.57)95AAP483 (62.08)BJP183 (23.52)300 (38.56)INC57 (7.33)55 (7.07)96AAP250 (59.52)BJP147 (35)103 (24.52)INC16 (3.81)7 (1.67)97AAP206 (57.87)BJP122 (34.27)84 (23.6)INC20 (5.62)8 (2.25)98AAP186 (58.68)BJP103 (32.49)83 (26.19)INC20 (6.31)8 (2.52)99AAP357 (62.74)BJP181 (31.81)176 (30.93)INC20 (3.51)111 (1.93)100AAP300 (61.35)BJP90 (20.45)<	85	AAP	326 (52.75)	BJP	249 (40.29)	77 (12.46)	INC	33 (5.34)	10 (1.62)
88AAP462 (57.89)BJP250 (31.33)212 (26.56)INC66 (8.27)20 (25.1)89AAP239 (59.31)BJP116 (28.78)123 (30.53)INC35 (8.68)13 (3.23)90AAP266 (54.62)BJP174 (35.73)92 (18.89)INC34 (6.98)13 (2.67)91AAP369 (53.95)BJP197 (28.8)172 (25.15)INC99 (14.47)19 (2.78)92AAP244 (56.48)BJP150 (34.72)94 (21.76)INC30 (6.94)8 (1.85)93AAP445 (55.07)BJP271 (33.54)174 (21.53)INC73 (9.03)19 (2.35)94AAP291 (45.54)BJP209 (32.71)82 (12.83)INC97 (15.18)42 (6.57)95AAP483 (62.08)BJP183 (23.52)300 (38.56)INC57 (7.33)55 (7.07)96AAP250 (59.52)BJP147 (35)103 (24.52)INC16 (3.81)7 (1.67)97AAP206 (57.87)BJP122 (34.27)84 (23.6)INC20 (5.62)8 (2.25)98AAP186 (58.68)BJP103 (32.49)83 (26.19)INC20 (3.51)11 (1.93)100AAP300 (61.35)BJP165 (33.74)135 (27.61)INC17 (3.48)7 (1.43)101AAP268 (60.91)BJP90 (20.45)178 (40.46)INC74 (16.82)8 (1.82)102AAP317 (48.47)BJP180 (27.5	86	AAP	354 (60.62)	BJP	150 (25.68)	204 (34.94)	INC	67 (11.47)	13 (2.23)
89AAP239 (59.1)BJP116 (28.78)123 (30.53)INC35 (8.68)13 (3.23)90AAP266 (54.62)BJP174 (35.73)92 (18.89)INC34 (6.98)13 (2.67)91AAP369 (53.95)BJP197 (28.8)172 (25.15)INC99 (14.47)19 (2.78)92AAP244 (56.48)BJP150 (34.72)94 (21.76)INC30 (6.94)8 (1.85)93AAP445 (55.07)BJP271 (33.54)174 (21.53)INC73 (9.03)19 (2.35)94AAP291 (45.54)BJP209 (32.71)82 (12.83)INC97 (15.18)42 (6.57)95AAP483 (62.08)BJP183 (23.52)300 (38.56)INC57 (7.33)55 (7.07)96AAP250 (59.52)BJP147 (35)103 (24.52)INC16 (3.81)7 (1.67)97AAP206 (57.87)BJP122 (34.27)84 (23.6)INC20 (5.62)8 (2.25)98AAP186 (58.68)BJP103 (32.49)83 (26.19)INC20 (3.51)111 (1.93)100AAP300 (61.35)BJP165 (33.74)135 (27.61)INC17 (3.48)7 (1.43)101AAP268 (60.91)BJP90 (20.45)178 (40.46)INC74 (16.82)8 (1.82)102AAP317 (48.47)BJP180 (27.52)137 (20.95)INC101 (15.44)56 (8.56)103AAP395 (58.17)BJP154 (2	87	AAP	268 (48.55)	BJP	237 (42.93)	31 (5.62)	INC	30 (5.43)	17 (3.08)
90AAP266 (54.62)BJP174 (35.73)92 (18.89)INC34 (6.98)13 (2.67)91AAP369 (53.95)BJP197 (28.8)172 (25.15)INC99 (14.47)19 (2.78)92AAP244 (56.48)BJP150 (34.72)94 (21.76)INC30 (6.94)8 (1.85)93AAP445 (55.07)BJP271 (33.54)174 (21.53)INC73 (9.03)19 (2.35)94AAP291 (45.54)BJP209 (32.71)82 (12.83)INC97 (15.18)42 (6.57)95AAP483 (62.08)BJP183 (23.52)300 (38.56)INC57 (7.33)55 (7.07)96AAP250 (59.52)BJP147 (35)103 (24.52)INC16 (3.81)7 (1.67)97AAP206 (57.87)BJP122 (34.27)84 (23.6)INC20 (5.62)8 (2.25)98AAP186 (58.68)BJP103 (32.49)83 (26.19)INC20 (3.51)111 (1.93)100AAP300 (61.35)BJP165 (33.74)135 (27.61)INC17 (3.48)7 (1.43)101AAP268 (60.91)BJP90 (20.45)178 (40.46)INC74 (16.82)8 (1.82)102AAP317 (48.47)BJP180 (27.52)137 (20.95)INC101 (1.54.4)56 (8.56)103AAP395 (58.17)BJP154 (22.68)241 (35.49)INC87 (12.81)43 (6.33)104AAP437 (52.4)BJP232	88	AAP	462 (57.89)	BJP	250 (31.33)	212 (26.56)	INC	66 (8.27)	20 (2.51)
91AAP369 (53.95)BJP197 (28.8)172 (25.15)INC99 (14.47)19 (2.78)92AAP244 (56.48)BJP150 (34.72)94 (21.76)INC30 (6.94)8 (1.85)93AAP445 (55.07)BJP271 (33.54)174 (21.53)INC73 (9.03)19 (2.35)94AAP291 (45.54)BJP209 (32.71)82 (12.83)INC97 (15.18)42 (6.57)95AAP483 (62.08)BJP183 (23.52)300 (38.56)INC57 (7.33)55 (7.07)96AAP250 (59.52)BJP147 (35)103 (24.52)INC16 (3.81)7 (1.67)97AAP206 (57.87)BJP122 (34.27)84 (23.6)INC20 (5.62)8 (2.25)98AAP186 (58.68)BJP103 (32.49)83 (26.19)INC20 (6.31)8 (2.52)99AAP357 (62.74)BJP181 (31.81)176 (30.93)INC20 (3.51)11 (1.93)100AAP300 (61.35)BJP165 (33.74)135 (27.61)INC74 (16.82)8 (1.82)101AAP268 (60.91)BJP90 (20.45)178 (40.46)INC74 (16.82)8 (1.82)102AAP317 (48.47)BJP180 (27.52)137 (20.95)INC101 (15.44)56 (8.56)103AAP395 (58.17)BJP154 (22.68)241 (35.49)INC87 (12.81)43 (6.33)104AAP437 (52.4)BJP232	89	AAP	239 (59.31)	BJP	116 (28.78)	123 (30.53)	INC	35 (8.68)	13 (3.23)
92AAP244 (56.48)BJP150 (34.72)94 (21.76)INC30 (6.94)8 (1.85)93AAP445 (55.07)BJP271 (33.54)174 (21.53)INC73 (9.03)19 (2.35)94AAP291 (45.54)BJP209 (32.71)82 (12.83)INC97 (15.18)42 (6.57)95AAP483 (62.08)BJP183 (23.52)300 (38.56)INC57 (7.33)55 (7.07)96AAP250 (59.52)BJP147 (35)103 (24.52)INC16 (3.81)7 (1.67)97AAP206 (57.87)BJP122 (34.27)84 (23.6)INC20 (5.62)8 (2.25)98AAP186 (58.68)BJP103 (32.49)83 (26.19)INC20 (6.31)8 (2.52)99AAP357 (62.74)BJP181 (31.81)176 (30.93)INC20 (3.51)11 (1.93)100AAP300 (61.35)BJP165 (33.74)135 (27.61)INC74 (16.82)8 (1.82)101AAP268 (60.91)BJP180 (27.52)137 (20.95)INC101 (15.44)56 (8.56)103AAP395 (58.17)BJP154 (22.68)241 (35.49)INC87 (12.81)43 (6.33)104AAP437 (52.4)BJP232 (27.82)205 (24.58)INC113 (13.55)52 (6.24)	90	AAP	266 (54.62)	BJP	174 (35.73)	92 (18.89)	INC	34 (6.98)	13 (2.67)
93AAP445 (55.07)BJP271 (33.54)174 (21.53)INC73 (9.03)19 (2.35)94AAP291 (45.54)BJP209 (32.71)82 (12.83)INC97 (15.18)42 (6.57)95AAP483 (62.08)BJP183 (23.52)300 (38.56)INC57 (7.33)55 (7.07)96AAP250 (59.52)BJP147 (35)103 (24.52)INC16 (3.81)7 (1.67)97AAP206 (57.87)BJP122 (34.27)84 (23.6)INC20 (5.62)8 (2.25)98AAP186 (58.68)BJP103 (32.49)83 (26.19)INC20 (6.31)8 (2.52)99AAP357 (62.74)BJP181 (31.81)176 (30.93)INC20 (3.51)111 (1.93)100AAP300 (61.35)BJP165 (33.74)135 (27.61)INC17 (3.48)7 (1.43)101AAP268 (60.91)BJP180 (27.52)137 (20.95)INC101 (15.44)56 (8.56)103AAP395 (58.17)BJP154 (22.68)241 (35.49)INC87 (12.81)43 (6.33)104AAP437 (52.4)BJP232 (27.82)205 (24.58)INC113 (13.55)52 (6.24)	91	AAP	369 (53.95)	BJP	197 (28.8)	172 (25.15)	INC	99 (14.47)	19 (2.78)
94AAP291 (45.54)BJP209 (32.71)82 (12.83)INC97 (15.18)42 (6.57)95AAP483 (62.08)BJP183 (23.52)300 (38.56)INC57 (7.33)55 (7.07)96AAP250 (59.52)BJP147 (35)103 (24.52)INC16 (3.81)7 (1.67)97AAP206 (57.87)BJP122 (34.27)84 (23.6)INC20 (5.62)8 (2.25)98AAP186 (58.68)BJP103 (32.49)83 (26.19)INC20 (6.31)8 (2.52)99AAP357 (62.74)BJP181 (31.81)176 (30.93)INC20 (3.51)111 (1.93)100AAP300 (61.35)BJP165 (33.74)135 (27.61)INC17 (3.48)7 (1.43)101AAP268 (60.91)BJP90 (20.45)178 (40.46)INC74 (16.82)8 (1.82)102AAP317 (48.47)BJP180 (27.52)137 (20.95)INC101 (15.44)56 (8.56)103AAP395 (58.17)BJP154 (22.68)241 (35.49)INC87 (12.81)43 (6.33)104AAP437 (52.4)BJP232 (27.82)205 (24.58)INC113 (13.55)52 (6.24)	92	AAP	244 (56.48)	BJP	150 (34.72)	94 (21.76)	INC	30 (6.94)	8 (1.85)
95AAP483 (62.08)BJP183 (23.52)300 (38.56)INC57 (7.33)55 (7.07)96AAP250 (59.52)BJP147 (35)103 (24.52)INC16 (3.81)7 (1.67)97AAP206 (57.87)BJP122 (34.27)84 (23.6)INC20 (5.62)8 (2.25)98AAP186 (58.68)BJP103 (32.49)83 (26.19)INC20 (6.31)8 (2.52)99AAP357 (62.74)BJP181 (31.81)176 (30.93)INC20 (3.51)111 (1.93)100AAP300 (61.35)BJP165 (33.74)135 (27.61)INC17 (3.48)7 (1.43)101AAP268 (60.91)BJP90 (20.45)178 (40.46)INC74 (16.82)8 (1.82)102AAP317 (48.47)BJP180 (27.52)137 (20.95)INC101 (15.44)56 (8.56)103AAP395 (58.17)BJP154 (22.68)241 (35.49)INC87 (12.81)43 (6.33)104AAP437 (52.4)BJP232 (27.82)205 (24.58)INC113 (13.55)52 (6.24)	93	AAP	445 (55.07)	BJP	271 (33.54)	174 (21.53)	INC	73 (9.03)	19 (2.35)
96AAP250 (59.52)BJP147 (35)103 (24.52)INC16 (3.81)7 (1.67)97AAP206 (57.87)BJP122 (34.27)84 (23.6)INC20 (5.62)8 (2.25)98AAP186 (58.68)BJP103 (32.49)83 (26.19)INC20 (6.31)8 (2.52)99AAP357 (62.74)BJP181 (31.81)176 (30.93)INC20 (3.51)111 (1.93)100AAP300 (61.35)BJP165 (33.74)135 (27.61)INC17 (3.48)7 (1.43)101AAP268 (60.91)BJP90 (20.45)178 (40.46)INC74 (16.82)8 (1.82)102AAP317 (48.47)BJP180 (27.52)137 (20.95)INC101 (15.44)56 (8.56)103AAP395 (58.17)BJP154 (22.68)241 (35.49)INC87 (12.81)43 (6.33)104AAP437 (52.4)BJP232 (27.82)205 (24.58)INC113 (13.55)52 (6.24)	94	AAP	291 (45.54)	BJP	209 (32.71)	82 (12.83)	INC	97 (15.18)	42 (6.57)
97AAP206 (57.87)BJP122 (34.27)84 (23.6)INC20 (5.62)8 (2.25)98AAP186 (58.68)BJP103 (32.49)83 (26.19)INC20 (6.31)8 (2.52)99AAP357 (62.74)BJP181 (31.81)176 (30.93)INC20 (3.51)111 (1.93)100AAP300 (61.35)BJP165 (33.74)135 (27.61)INC17 (3.48)7 (1.43)101AAP268 (60.91)BJP90 (20.45)178 (40.46)INC74 (16.82)8 (1.82)102AAP317 (48.47)BJP180 (27.52)137 (20.95)INC101 (15.44)56 (8.56)103AAP395 (58.17)BJP154 (22.68)241 (35.49)INC87 (12.81)43 (6.33)104AAP437 (52.4)BJP232 (27.82)205 (24.58)INC113 (13.55)52 (6.24)	95	AAP	483 (62.08)	BJP	183 (23.52)	300 (38.56)	INC	57 (7.33)	55 (7.07)
98AAP186 (58.68)BJP103 (32.49)83 (26.19)INC20 (6.31)8 (2.52)99AAP357 (62.74)BJP181 (31.81)176 (30.93)INC20 (3.51)111 (1.93)100AAP300 (61.35)BJP165 (33.74)135 (27.61)INC17 (3.48)7 (1.43)101AAP268 (60.91)BJP90 (20.45)178 (40.46)INC74 (16.82)8 (1.82)102AAP317 (48.47)BJP180 (27.52)137 (20.95)INC101 (15.44)56 (8.56)103AAP395 (58.17)BJP154 (22.68)241 (35.49)INC87 (12.81)43 (6.33)104AAP437 (52.4)BJP232 (27.82)205 (24.58)INC113 (13.55)52 (6.24)	96	AAP	250 (59.52)	BJP	147 (35)	103 (24.52)	INC	16 (3.81)	7 (1.67)
99AAP357 (62.74)BJP181 (31.81)176 (30.93)INC20 (3.51)111 (1.93)100AAP300 (61.35)BJP165 (33.74)135 (27.61)INC17 (3.48)7 (1.43)101AAP268 (60.91)BJP90 (20.45)178 (40.46)INC74 (16.82)8 (1.82)102AAP317 (48.47)BJP180 (27.52)137 (20.95)INC101 (15.44)56 (8.56)103AAP395 (58.17)BJP154 (22.68)241 (35.49)INC87 (12.81)43 (6.33)104AAP437 (52.4)BJP232 (27.82)205 (24.58)INC113 (13.55)52 (6.24)	97	AAP	206 (57.87)	BJP	122 (34.27)	84 (23.6)	INC	20 (5.62)	8 (2.25)
100AAP300 (61.35)BJP165 (33.74)135 (27.61)INC17 (3.48)7 (1.43)101AAP268 (60.91)BJP90 (20.45)178 (40.46)INC74 (16.82)8 (1.82)102AAP317 (48.47)BJP180 (27.52)137 (20.95)INC101 (15.44)56 (8.56)103AAP395 (58.17)BJP154 (22.68)241 (35.49)INC87 (12.81)43 (6.33)104AAP437 (52.4)BJP232 (27.82)205 (24.58)INC113 (13.55)52 (6.24)	98	AAP	186 (58.68)	BJP	103 (32.49)	83 (26.19)	INC	20 (6.31)	8 (2.52)
101AAP268 (60.91)BJP90 (20.45)178 (40.46)INC74 (16.82)8 (1.82)102AAP317 (48.47)BJP180 (27.52)137 (20.95)INC101 (15.44)56 (8.56)103AAP395 (58.17)BJP154 (22.68)241 (35.49)INC87 (12.81)43 (6.33)104AAP437 (52.4)BJP232 (27.82)205 (24.58)INC113 (13.55)52 (6.24)	99	AAP	357 (62.74)	BJP	181 (31.81)	176 (30.93)	INC	20 (3.51)	11 (1.93)
102AAP317 (48.47)BJP180 (27.52)137 (20.95)INC101 (15.44)56 (8.56)103AAP395 (58.17)BJP154 (22.68)241 (35.49)INC87 (12.81)43 (6.33)104AAP437 (52.4)BJP232 (27.82)205 (24.58)INC113 (13.55)52 (6.24)	100	AAP	300 (61.35)	BJP	165 (33.74)	135 (27.61)	INC	17 (3.48)	7 (1.43)
103AAP395 (58.17)BJP154 (22.68)241 (35.49)INC87 (12.81)43 (6.33)104AAP437 (52.4)BJP232 (27.82)205 (24.58)INC113 (13.55)52 (6.24)	101	AAP	268 (60.91)	BJP	90 (20.45)	178 (40.46)	INC	74 (16.82)	8 (1.82)
104 AAP 437 (52.4) BJP 232 (27.82) 205 (24.58) INC 113 (13.55) 52 (6.24)	102	AAP	317 (48.47)	BJP	180 (27.52)	137 (20.95)	INC	101 (15.44)	56 (8.56)
	103	AAP	395 (58.17)	BJP	154 (22.68)	241 (35.49)	INC	87 (12.81)	43 (6.33)
105 AAP 360 (46.75) BJP 249 (32.34) 111 (14.41) INC 85 (11.04) 76 (9.87)	104	AAP	437 (52.4)	BJP	232 (27.82)	205 (24.58)	INC	113 (13.55)	52 (6.24)
	105	AAP	360 (46.75)	BJP	249 (32.34)	111 (14.41)	INC	85 (11.04)	76 (9.87)

Contd....





DISCLAIMER

The Terms of Use and Disclaimer of Datanet India Private Limited (hereinafter referred to as "Datanet") for use of this analysis report of **Delhi Cantt Assembly Constituency (Delhi Cantt Vidhan Sabha)** :-

- 1. **Assembly Factbook**[™] is a Registered Trade Mark owned by Datanet.
- 2. All the maps are sketched and graphical representation only and have not been drawn to the scale and also not to represent the actual geographical area or boundary of the unit.
- 3. The data for the aforesaid analysis is based on authentic sources and has been culled from the various publications of Census, CSO and NSSO for district and block level data, various central and state government departments, Central & State Elections Commissions and the concerned Returning Officers' releases, Electoral Rolls, Election results and allied publications, internal assessment, surveys, estimates and analysis. Therefore, certain adjustment of data at micro level may have been done to arrive closer to the macro data.
- 4. Data have been provided on an "As Is" and "As AVAILABLE" basis
- 5. The colours shown in the maps or diagram and charts of a particular party, alliance or AC are indicative and do not represent them.
- 6. This publication which includes maps, sheets, graphs and data would be the property under copyright of Datanet only. The user may use these for its internal study, analysis and research purposes. It's public display, re-selling or any commercial uses by the user are not allowed.
- 7. Datanet has taken due care and caution in compilation and processing of data and allied information, but does not guarantee the accuracy, adequacy or completeness of any information/analysis and will be not responsible for any errors or omissions or for the results obtained from the use of such information/analysis.
- 8. All the contents for the publication have been culled from various authentic sources and Datanet reasonably believes such sources to be reliable, but does not make any representations, express or implied as to the accuracy or fitness of use of such information. The information or contents of the information/analysis do not constitute advice and should not be relied upon in making (or refraining from making) any decision. Any reliance placed upon the information provided by Datanet is the sole responsibility and strictly at the user's risk.
- 9. In no event will Datanet be liable for any damages (including, without limitation, damages for loss of business projects, or loss of profits) arising in contract, tort or otherwise from the use of or inability to use any of its contents, or from any action taken (or refrained from being taken) as a result of using the analysis or any of its contents. Datanet its directors, owners, editors, officials, employees, distributor and agents or any associate will not be liable for any errors in the information contained or any consequences arising from the use of the contents of the provided information/analysis.
- 10. If any provision of these terms and conditions is held invalid or illegal or unenforceable for any reason by any court of competent jurisdiction, such provision shall be severed and the remainder of provisions of the terms and conditions shall continue in full force and effect as if the Term of Use had been executed with the invalid, illegal or unenforceable provision eliminated.
- 11. If there are any discrepancies in the information provided, please bring it to attention of Datanet for suitable rectification measures.

Buy Online This Complete Book At

Datanet India eBooks Store

www.indiastatpublications.com

or go directly at

http://www.indiastatpublications.com/ Assembly_factbook/Delhi/New_Delhi/ Delhi_Cantt

Indiastatelections

