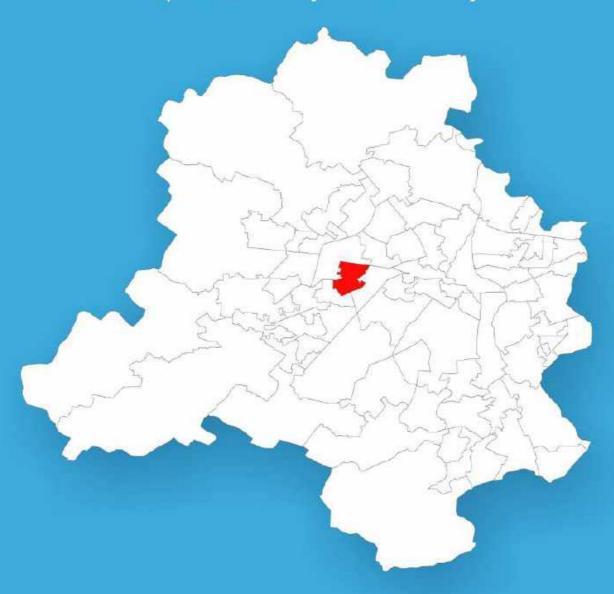


Delhi Assembly Factbook™

Madipur Assembly Constituency

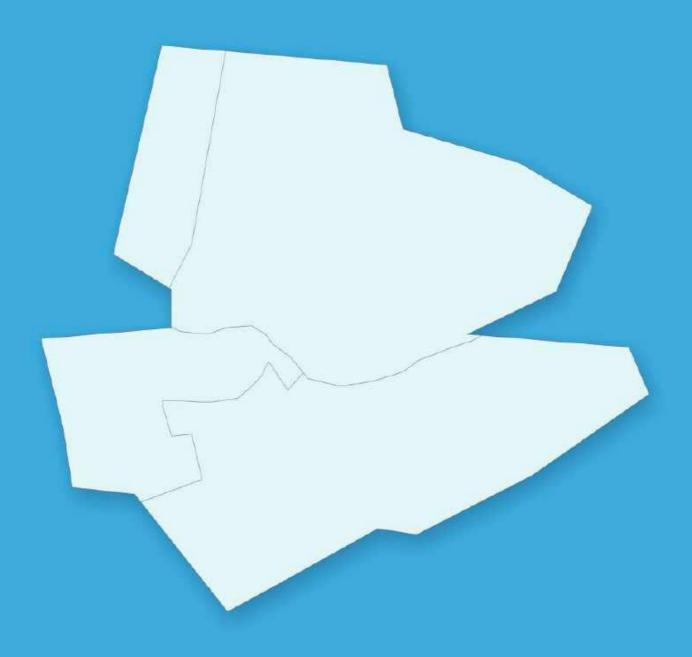


Key Electoral Data of Madipur Assembly Constituency (Vidhan Sabha)



Delhi **Assembly Factbook**™

Madipur Assembly Constituency



Madipur Vidhan Sabha

Editor & Director

Dr. R.K. Thukral

Research Editor

Dr. Shafeeq Rahman

Compiled, Researched and Published by

Datanet India Pvt. Ltd.

D-100, 1st Floor,

Okhla Industrial Area, Phase-I, New Delhi- 110020.

Ph.: 91-11- 43580781-84

Email: support@indiastatpublications.com Website: www.indiastatelections.com

Online Book Store:

www.indiastatpublications.com

Report No.: AFB/DL-26-0125

ISBN: 978-93-5293-427-0

First Edition: January, 2018

Seventh Updated Edition: January, 2025

Price: Rs. 11500/-

US\$ 310

© Datanet India Pvt. Ltd.

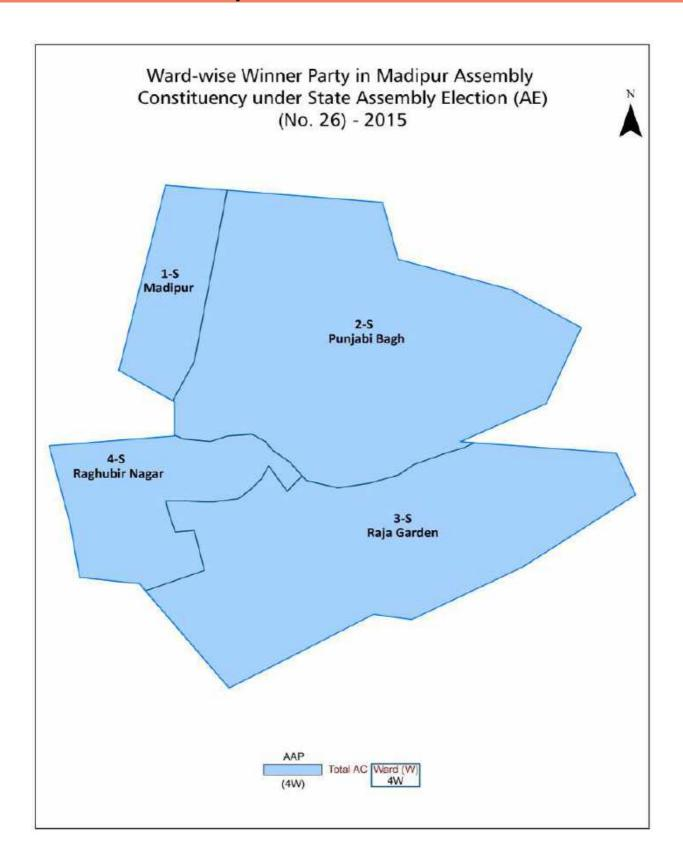
All rights reserved. No part of this book may be reproduced, stored in a retrieval system or transmitted in any form or by any means, mechanical photocopying, photographing, scanning, recording or otherwise without the prior written permission of the publisher. Please refer to Disclaimer at page no. 171 for the use of this publication.

Printed in India

Contents

No.	Particulars	Page No.					
1	Introduction Assembly Constituency at a Glance Features of Assembly as per	1-2					
	Delimitation Commission of India (2008)						
	Location and Political Maps						
2	Location Map Boundaries of Assembly Constituency in District Boundaries of Assembly Constituency under Parliamentary Constituency Ward-wise Winner Parties- 2025, 2024, 2020, 2019, 2015, 2014, 2013, 2009 and 2008	3-11					
_	Administrative Setup & Demographics (2011)	4.2					
3	Ward Name Ward Number Population Population by Ward Sex Ratio Religious Population Social Population	12					
	Electoral Features						
4	Important Dates of Last Elections Held Electors by Gender Service Electors Voters Voters Turnout Polling Stations & Average Number of Electors per Polling Station Electors by Age Group Present Elected Representatives	13-18					
	Historical Summary Election Results						
5	Vote Share of Major Parties Winning Margin (Number & Percentage Polarity Summary Result of Assembly Segment of Parliamentary Election 2024, 2019, 2014, 2009, 2004 and 1999 Summary Result of Assembly Elections 2025, 2020, 2015, 2013, 2008, 2003, 1998, 1993, 1983 and 1977	19-36					
	Polling Station Level Election Results						
6	Name and Number of Polling Station 2025, 2024, 2020, 2019, 2015, 2014, 2013, 2009 and 2008 Polling Station-wise Electoral, Voter & Voter Turnout 2025, 2024, 2020, 2019, 2015, 2014, 2013, 2009 and 2008 Polling Station wise Elections Results 2025, 2024, 2020, 2019, 2015, 2014, 2013, 2009 & 20	37-153 08					
7	MCD Ward Election Result	154-164					
	MCD Election 2017 and 2012						
8	Share of Assembly Constituency	165					
_	Share of Assembly Constituency in State and Parliamentary Constituency						
9	Abbreviation & Sources	168-169					
10	Disclaimer	171					

Location & Political Map



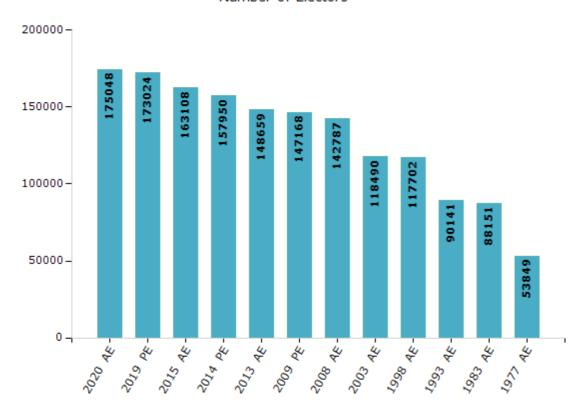


Electoral Features

Electors by Male & Female

Year	Male	Female	Others	Total	Year	Male	Female	Others	Total
2020 AE	92735	82310	3	175048	2003 AE	62764	55726	-	118490
2019 PE	91759	81262	3	173024	1999 PE	-	-	-	-
2015 AE	87090	76014	4	163108	1998 AE	64167	53535	-	117702
2014 PE	84212	73732	6	157950	1993 AE	49579	40562	-	90141
2013 AE	78880	69777	2	148659	1983 AE	52891	35260	-	88151
2009 PE	79861	67307	0	147168	1977 AE	29915	23934	-	53849
2008 AE	77244	65543	-	142787	1972 AE	-	-	-	-
2004 PE	-	-	-	-	1952 AE	-	-	-	-

Number of Electors

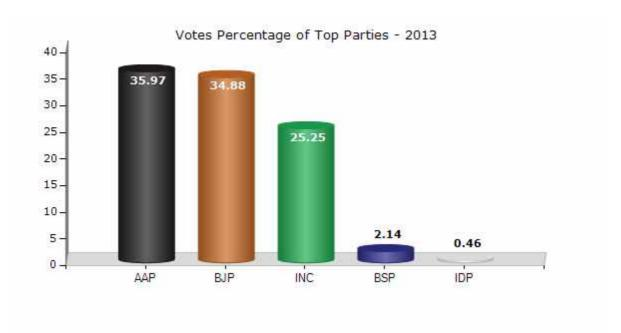


Note: AE: Assembly Election, PE: Assembly Segment of Parliamentary Election

Historical Summary Election Results

Summary Result of Assembly Election - 2013

Candidate Name	Party	Votes	Votes %
Girish Soni	AAP	36393	35.97
Kailash Sankla	ВЈР	35290	34.88
Mala Ram Gangwal	INC	25545	25.25
Mishri Lal Khorwal	BSP	2169	2.14
Tara Chand	IDP	464	0.46
Lalit Kumar Johar	IND	269	0.27
Mala Ram	IND	190	0.19
	NOTA	848	0.84



Polling Station Level Election Results

Number and Name of Polling Stations (PS) (2020)

Number of Polling Stations	Name of Polling Stations	Number of Polling Stations	Name of Polling Stations
1	Sdmc Pry Model School Janta Flat Paschim Puri Near Pragati Aptt.	22	Sarvodya Kanya Vidhalaya No-2 Madipur
2	Sdmc Pry Model School Janta Flat Paschim Puri Near Pragati Aptt.	23	Sarvodya Kanya Vidhalaya No-2 Madipur
3	Sdmc Pry Model School Janta Flat Paschim Puri Near Pragati Aptt.	24	Sdmc Pry School F-Block J J Madipur
4	Sdmc Pry Model School Janta Flat Paschim Puri Near Pragati Aptt.	25	Sdmc Pry School F-Block J J Madipur
5	Dda Community Center Pocket -3 Paschim Puri	26	Sdmc Pry School F-Block J J Madipur
6	Dda Community Center Pocket -3 Paschim Puri	27	Sarvodya Kanya Vidhalaya No-2 Madipur
7	Sdmc Pry School Punjabi Bagh Extn	28	Rehabilation Service Center Social Welfare Deptt F- Block Madipur Colony
8	Community Center Slum & J.J (Mcd) Old Slum Qtr Paschim Puri	29	Rehabilation Service Center Social Welfare Deptt F- Block Madipur Colony
9	Community Center Slum & J.J (Mcd) Old Slum Qtr Paschim Puri	30	Sdmc Pry School F-Block J J Madipur
10	Sdmc Pry School Punjabi Bagh Extn	31	Sdmc Pry School F-Block J J Madipur
11	Sdmc Pry Pratibha School Pocket-2 Paschim Puri	32	Sdmc Pry School F-Block J J Madipur
12	Sdmc Pry Pratibha School Pocket-2 Paschim Puri	33	Sdmc Pry School Madipur Village (Behind Subji Mandi Madipur)
13	Sdmc Pry Pratibha School Pocket-2 Paschim Puri	34	Sdmc Pry School Madipur Village (Behind Subji Mandi Madipur)
14	Sdmc Pry Pratibha School Pocket-2 Paschim Puri	35	Sdmc Pry School Madipur Village (Behind Subji Mandi Madipur)
15	Sdmc Pry Pratibha School Pocket-2 Paschim Puri	36	Sdmc Pry School Madipur Village (Behind Subji Mandi Madipur)
16	Sarvodya Bal Vidhalya No. 1, Madipur	37	Sdmc Pry School Madipur Village (Behind Subji Mandi Madipur)
17	Sarvodya Bal Vidhalya No. 1, Madipur	38	Community Center Opposite Sfs Flats Madipur
18	Sarvodya Bal Vidhalya No. 1, Madipur	39	Community Center Opposite Sfs Flats Madipur
19	Sarvodya Bal Vidhalya No. 1, Madipur	40	Bharat Ghar A-Block Madipur Colony
20	Sarvodya Kanya Vidhalaya No-2 Madipur	41	Bharat Ghar A-Block Madipur Colony
21	Sarvodya Kanya Vidhalaya No-2 Madipur	42	Bharat Ghar A-Block Madipur Colony

Contd....



Polling Station Level Election Results

Polling Station-wise Votes Secured by Overall Top Five Parties in Madipur Assembly in Assembly Election (AE) under West Delhi Parliamentary Constituency in Delhi (2020)

Number of Polling Station	Winner - Girish Soni (AAP)	Runner-up - Kailash Sankla (BJP)	3rd - Jai Prakash Panwar (INC)	4th - Hansraj Jaluthria (BSP)	5th - Girish Prakash (IND)	NOTA	Other	Total Votes Secured
36	670	158	45	17	2	3	3	898
37	663	153	51	22	0	6	7	902
38	367	134	141	4	3	1	3	653
39	361	148	80	7	0	3	4	603
40	568	211	161	1	3	0	2	946
41	455	209	276	14	4	2	3	963
42	506	221	108	7	1	2	1	846
43	380	273	129	2	1	1	0	786
44	312	312	123	2	1	4	1	755
45	416	271	36	3	1	3	3	733
46	290	262	64	3	3	2	1	625
47	339	273	64	2	1	2	0	681
48	444	368	60	2	1	4	5	884
49	440	286	103	5	2	1	2	839
50	507	226	74	0	0	8	0	815
51	328	432	29	1	1	5	0	796
52	304	384	37	1	2	12	2	742
53	223	398	23	1	0	5	1	651
54	405	367	36	0	3	6	0	817
55	560	317	39	5	5	1	4	931
56	474	225	62	3	2	3	3	772
57	350	330	22	2	0	3	0	707
58	270	327	23	0	2	13	0	635
59	281	393	27	0	0	4	1	706
60	322	418	25	0	0	12	0	777
61	236	345	15	1	2	6	1	606
62	281	307	18	0	0	1	0	607
63	562	319	35	2	2	1	0	921
64	467	127	28	2	1	2	1	628
65	395	214	32	1	3	4	3	652
66	255	505	31	1	1	7	0	800
67	343	495	30	1	0	3	0	872
68	276	407	37	0	2	7	2	731
69	307	256	32	1	0	4	2	602
70	303	366	31	1	1	11	2	715 Contd

Contd....

Polling Station Level Election Results

Winner, Runner-up and 3rd Party Position & Winning Margin According to Polling Stations in Madipur Assembly in Assembly Election (AE) under West Delhi Parliamentary Constituency in Delhi (2020)

Polling Station Number	Winner Party	Winner Votes (%)	Runner- up Party	Runner- up Votes (%)	Winning Margin Votes (%)	Third Party	Third Party Votes (%)	Other Votes (%)
71	AAP	441 (56.39)	ВЈР	316 (40.41)	125 (15.98)	INC	17 (2.17)	8 (1.02)
72	AAP	364 (60.47)	ВЈР	190 (31.56)	174 (28.91)	INC	43 (7.14)	5 (0.83)
73	AAP	283 (61.52)	ВЈР	158 (34.35)	125 (27.17)	INC	18 (3.91)	1 (0.22)
74	AAP	282 (56.29)	ВЈР	188 (37.52)	94 (18.77)	INC	17 (3.39)	14 (2.79)
75	AAP	389 (63.15)	ВЈР	205 (33.28)	184 (29.87)	INC	14 (2.27)	8 (1.3)
76	AAP	316 (47.09)	ВЈР	277 (41.28)	39 (5.81)	INC	69 (10.28)	9 (1.34)
77	AAP	227 (49.78)	ВЈР	191 (41.89)	36 (7.89)	INC	28 (6.14)	10 (2.19)
78	AAP	269 (48.73)	ВЈР	239 (43.3)	30 (5.43)	INC	36 (6.52)	8 (1.45)
79	ВЈР	367 (47.85)	AAP	361 (47.07)	6 (0.78)	INC	23 (3)	16 (2.09)
80	AAP	527 (64.82)	ВЈР	239 (29.4)	288 (35.42)	INC	23 (2.83)	24 (2.95)
81	ВЈР	424 (59.47)	AAP	247 (34.64)	177 (24.83)	INC	25 (3.51)	17 (2.38)
82	AAP	287 (47.99)	ВЈР	273 (45.65)	14 (2.34)	INC	31 (5.18)	7 (1.17)
83	ВЈР	296 (54.31)	AAP	225 (41.28)	71 (13.03)	INC	15 (2.75)	9 (1.65)
84	AAP	244 (47.1)	ВЈР	234 (45.17)	10 (1.93)	INC	32 (6.18)	8 (1.54)
85	ВЈР	269 (51.43)	AAP	209 (39.96)	60 (11.47)	INC	32 (6.12)	13 (2.49)
86	AAP	349 (48.34)	ВЈР	334 (46.26)	15 (2.08)	INC	30 (4.16)	9 (1.25)
87	ВЈР	397 (49.07)	AAP	387 (47.84)	10 (1.23)	INC	21 (2.6)	4 (0.49)
88	ВЈР	270 (57.82)	AAP	183 (39.19)	87 (18.63)	INC	10 (2.14)	4 (0.86)
89	ВЈР	208 (50.86)	AAP	186 (45.48)	22 (5.38)	INC	8 (1.96)	7 (1.71)
90	AAP	247 (51.14)	ВЈР	209 (43.27)	38 (7.87)	INC	22 (4.55)	5 (1.04)
91	ВЈР	356 (53.78)	AAP	272 (41.09)	84 (12.69)	INC	22 (3.32)	12 (1.81)
92	AAP	240 (59.55)	ВЈР	134 (33.25)	106 (26.3)	INC	24 (5.96)	5 (1.24)
93	AAP	328 (50.85)	ВЈР	288 (44.65)	40 (6.2)	INC	20 (3.1)	9 (1.4)
94	AAP	470 (63.95)	ВЈР	223 (30.34)	247 (33.61)	INC	29 (3.95)	13 (1.77)
95	AAP	360 (62.39)	ВЈР	188 (32.58)	172 (29.81)	INC	24 (4.16)	5 (0.87)
96	AAP	376 (60.84)	ВЈР	199 (32.2)	177 (28.64)	INC	40 (6.47)	3 (0.49)
97	AAP	405 (63.58)	ВЈР	205 (32.18)	200 (31.4)	INC	22 (3.45)	5 (0.78)
98	AAP	479 (69.12)	ВЈР	194 (27.99)	285 (41.13)	INC	17 (2.45)	3 (0.43)
99	AAP	345 (68.45)	ВЈР	148 (29.37)	197 (39.08)	INC	9 (1.79)	2 (0.4)
100	AAP	437 (65.91)	ВЈР	187 (28.21)	250 (37.7)	INC	35 (5.28)	4 (0.6)
101	AAP	779 (84.31)	ВЈР	91 (9.85)	688 (74.46)	INC	35 (3.79)	19 (2.06)
102	ВЈР	554 (86.29)	AAP	73 (11.37)	481 (74.92)	INC	12 (1.87)	3 (0.47)
103	ВЈР	259 (77.78)	AAP	57 (17.12)	202 (60.66)	INC	13 (3.9)	4 (1.2)
104	ВЈР	314 (54.9)	AAP	232 (40.56)	82 (14.34)	INC	16 (2.8)	10 (1.75)
105	ВЈР	398 (66.22)	AAP	188 (31.28)	210 (34.94)	INC	7 (1.16)	8 (1.33)

Contd....



MCD Election Results

Number and Name of Ward (2017)

Number of Ward	Name of Ward	Number of Ward	Name of Ward
001S	Madipur		
002S	Punjabi Bagh		
003S	Raja Garden		
004S	Raghubir Nagar		

Number and Name of Ward (2012)

101 Raja Garden (W) 102 Raghubir Nagar 103 Punjabi Bagh (W) 104 Madipur (SCW)	Number of Ward	Name of Ward	Number of Ward	Name of Ward
103 Punjabi Bagh (W)	101	Raja Garden (W)		
	102	Raghubir Nagar		
104 Madipur (SCW)	103	Punjabi Bagh (W)		
	104	Madipur (SCW)		

MCD Election Results

Ward-wise Winner & Runner-up in Madipur Assembly Constituency (MCD Election 2017)

MCD Ward Number	Winner Party	Winner Votes (%)	Runner-up Party	Runner-up Votes (%)	Winning Margin Votes (%)
001S	ВЈР	6422 (27.64)	AAP	5720 (24.62)	702 (3.02)
002S	ВЈР	10390 (45.88)	INC	7187 (31.74)	3203 (14.14)
003S	ВЈР	9961 (39.04)	AAP	8876 (34.78)	1085 (4.26)
004S	ВЈР	8504 (35.71)	INC	6823 (28.65)	1681 (7.06)



MCD Election Results

Summary Result of Ward 001 S (Madipur): MCD Election - 2017

Candidate Name	Party	Votes	Votes%
Ward 001 S : Madipur			
Sunita	ВЈР	6422	27.64
Jai Shree	AAP	5720	24.62
Parwati	BSP	3845	16.55
Sunita	INC	3252	14
Radha	NCP	1973	8.49
Shantosh	IND	723	3.11
Jyoti	IND	507	2.18
Lajwanti	SHS	235	1.01
Babita	AIFB	225	0.97
Kanta Rani	IND	106	0.46
	NOTA	228	0.98



DISCLAIMER

The Terms of Use and Disclaimer of Datanet India Private Limited (hereinafter referred to as "Datanet") for use of this analysis report of **Madipur Assembly Constituency (Madipur Vidhan Sabha)**:-

- 1. **Assembly Factbook™** is a Registered Trade Mark owned by Datanet.
- 2. All the maps are sketched and graphical representation only and have not been drawn to the scale and also not to represent the actual geographical area or boundary of the unit.
- 3. The data for the aforesaid analysis is based on authentic sources and has been culled from the various publications of Census, CSO and NSSO for district and block level data, various central and state government departments, Central & State Elections Commissions and the concerned Returning Officers' releases, Electoral Rolls, Election results and allied publications, internal assessment, surveys, estimates and analysis. Therefore, certain adjustment of data at micro level may have been done to arrive closer to the macro data.
- 4. Data have been provided on an "As Is" and "As AVAILABLE" basis
- 5. The colours shown in the maps or diagram and charts of a particular party, alliance or AC are indicative and do not represent them.
- 6. This publication which includes maps, sheets, graphs and data would be the property under copyright of Datanet only. The user may use these for its internal study, analysis and research purposes. It's public display, re-selling or any commercial uses by the user are not allowed.
- 7. Datanet has taken due care and caution in compilation and processing of data and allied information, but does not guarantee the accuracy, adequacy or completeness of any information/analysis and will be not responsible for any errors or omissions or for the results obtained from the use of such information/analysis.
- 8. All the contents for the publication have been culled from various authentic sources and Datanet reasonably believes such sources to be reliable, but does not make any representations, express or implied as to the accuracy or fitness of use of such information. The information or contents of the information/analysis do not constitute advice and should not be relied upon in making (or refraining from making) any decision. Any reliance placed upon the information provided by Datanet is the sole responsibility and strictly at the user's risk.
- 9. In no event will Datanet be liable for any damages (including, without limitation, damages for loss of business projects, or loss of profits) arising in contract, tort or otherwise from the use of or inability to use any of its contents, or from any action taken (or refrained from being taken) as a result of using the analysis or any of its contents. Datanet its directors, owners, editors, officials, employees, distributor and agents or any associate will not be liable for any errors in the information contained or any consequences arising from the use of the contents of the provided information/analysis.
- 10. If any provision of these terms and conditions is held invalid or illegal or unenforceable for any reason by any court of competent jurisdiction, such provision shall be severed and the remainder of provisions of the terms and conditions shall continue in full force and effect as if the Term of Use had been executed with the invalid, illegal or unenforceable provision eliminated.
- 11. If there are any discrepancies in the information provided, please bring it to attention of Datanet for suitable rectification measures.

Buy Online This Complete Book At

Datanet India eBooks Store

www.indiastatpublications.com

or go directly at

http://www.indiastatpublications.com/ Assembly_factbook/Delhi/West_Delhi/ Madipur indiastatelections

