

# Delhi Assembly Factbook™

Vikaspuri Assembly Constituency

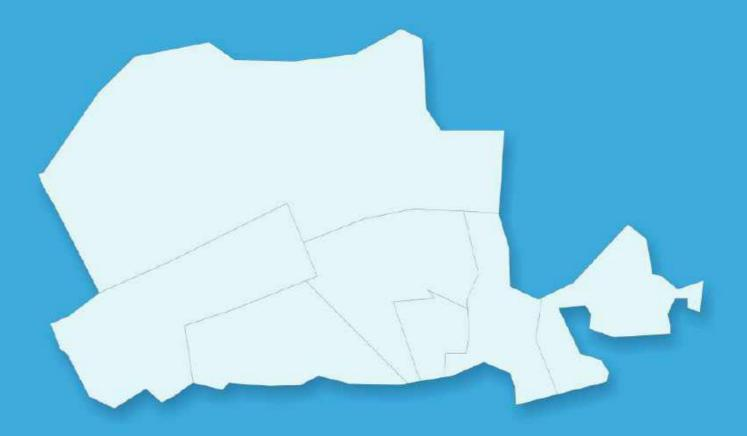


Key Electoral Data of Vikaspuri Assembly Constituency (Vidhan Sabha)



# Delhi Assembly Factbook<sup>™</sup>

Vikaspuri Assembly Constituency



Vikaspuri Vidhan Sabha

#### **Editor & Director**

Dr. R.K. Thukral

#### **Research Editor**

Dr. Shafeeq Rahman

#### Compiled, Researched and Published by

**Datanet India Pvt. Ltd.** 

D-100, 1st Floor,

Okhla Industrial Area, Phase-I, New Delhi- 110020.

Ph.: 91-11- 43580781-84

Email: support@indiastatpublications.com Website: www.indiastatelections.com

#### **Online Book Store:**

www.indiastatpublications.com

**Report No.:** AFB/DL-31-0125

**ISBN**: 978-93-5293-463-8

First Edition: January, 2018

Eighth Updated Edition: January, 2025

Price: Rs. 11500/-

US\$ 310

#### © Datanet India Pvt. Ltd.

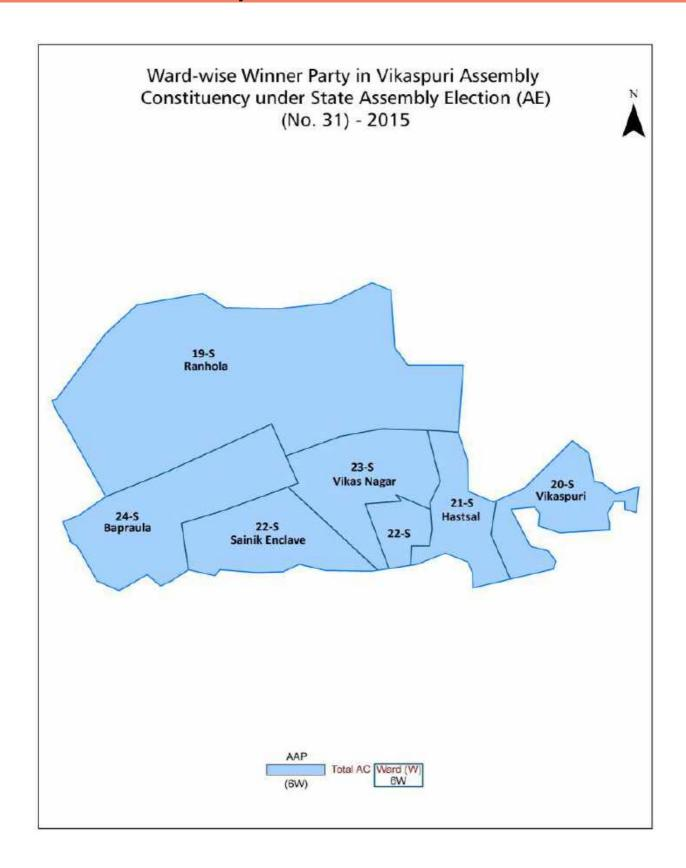
All rights reserved. No part of this book may be reproduced, stored in a retrieval system or transmitted in any form or by any means, mechanical photocopying, photographing, scanning, recording or otherwise without the prior written permission of the publisher. Please refer to Disclaimer at page no. 263 for the use of this publication.

Printed in India

## Contents

No.	Particulars	Page No.
1	Introduction  Assembly Constituency at a Glance   Features of Assembly as per Delimitation Commission of India (2008)	1-2
2	Location and Political Maps  Location Map   Boundaries of Assembly Constituency in District   Boundaries of Assembly Constituency under Parliamentary Constituency   Ward-wise Winner Parties- 2025, 2024, 2020, 2019, 2015, 2014, 2013, 2009 and 2008	3-11
3	Administrative Setup & Demographics (2011)  Ward Name   Ward Number   Population   Population by Ward   Sex Ratio   Religious Population   Social Population	12
4	Electoral Features  Important Dates of Last Elections Held   Electors by Gender   Service Electors   Voters   Voters Turnout   Polling Stations & Average Number of Electors per Polling Station   Electors by Age Group   Present Elected Representatives	13-18
5	Historical Summary Election Results  Vote Share of Major Parties   Winning Margin (Number & Percentage   Polarity   Summary Result of Assembly Segment of Parliamentary Election 2024, 2019, 2014 and 2009   Summary Result of Assembly Elections 2025, 2020, 2015, 2013 and 2008	19-29
6	Polling Station Level Election Results  Name and Number of Polling Station 2025, 2024, 2020, 2019, 2015, 2014, 2013, 2009 and 2008   Polling Station-wise Electoral, Voter & Voter Turnout 2025, 2024, 2020, 2019, 2015, 2014, 2013, 2009 and 2008   Polling Station wise Elections Results 2025, 2024, 2020, 2019, 2015, 2014, 2013, 2009 & 2015, 2014, 2015, 2014, 2013, 2009 & 2015, 2014, 2013, 2009 & 2015, 2014, 2013, 2009 & 2015, 2014, 2015, 2014, 2013, 2009 & 2015, 2014, 2015, 2014, 2013, 2009 & 2015, 2014, 2013, 2009 & 2015, 2014, 2013, 2009 & 2015, 2014, 2015, 2014, 2013, 2009 & 2015, 2014, 2015, 2014, 2013, 2009 & 2015, 2014, 2013, 2009 & 2015, 2014, 2013, 2009 & 2015, 2014, 2015, 2014, 2013, 2009 & 2015, 2014, 2015, 2014, 2013, 2009 & 2015, 2014, 2015, 2014, 2013, 2009 & 2015, 2014, 2015, 2014, 2013, 2009 & 2015, 2014, 2015, 2014, 2013, 2009 & 2015, 2014, 2015, 2015, 2014, 2015, 2014, 2015, 2015, 2015, 2015, 2015, 2015,	
7	MCD Ward Election Result MCD Election 2017 and 2012	244-256
8	Share of Assembly Constituency Share of Assembly Constituency in State and Parliamentary Constituency	257
9	Abbreviation & Sources	260-261
10	Disclaimer	263

### **Location & Political Map**



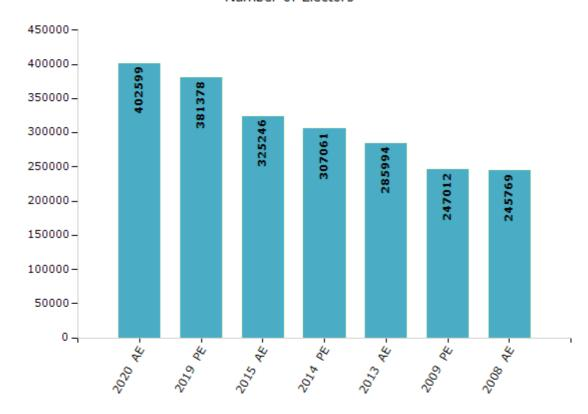


#### **Electoral Features**

#### **Electors by Male & Female**

Year	Male	Female	Others	Total	Year	Male	Female	Others	Total
2020 AE	223395	179193	11	402599	2003 AE	-	-	-	-
2019 PE	212764	168607	7	381378	1999 PE	-	-	-	-
2015 AE	183313	141905	28	325246	1998 AE	-	-	-	-
2014 PE	173315	133719	27	307061	1993 AE	-	-	-	-
2013 AE	160951	125022	21	285994	1983 AE	-	-	-	-
2009 PE	138536	108476	0	247012	1977 AE	-	-	-	-
2008 AE	137874	107895	-	245769	1972 AE	-	-	-	-
2004 PE	-	-	-	-	1952 AE	-	-	-	-

#### Number of Electors

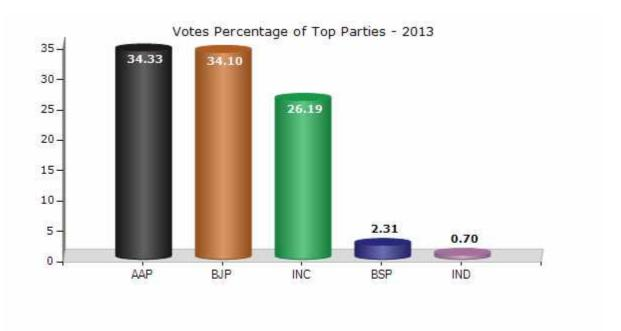


Note : AE : Assembly Election, PE : Assembly Segment of Parliamentary Election

#### **Historical Summary Election Results**

#### **Summary Result of Assembly Election - 2013**

Candidate Name	Party	Votes	Votes %
Mahinder Yadav	AAP	62032	34.33
Krishan Gahlot	ВЈР	61627	34.1
Nand Kishore	INC	47331	26.19
Sanjay Kumar	BSP	4169	2.31
Jitender Dahiya	IND	1267	0.7
Naresh Kumar	JD(U)	1191	0.66
Sangeeta Chauhan	SHS	634	0.35
Suresh Kumar	IND	523	0.29
Radhey Shyam Singh	IND	295	0.16
Mohd. Naeem	IND	218	0.12
	NOTA	1426	0.79



#### **Polling Station Level Election Results**

#### Number and Name of Polling Stations (PS) (2020)

Number of Polling Stations	Name of Polling Stations	Number of Polling Stations	Name of Polling Stations
1	Nigam Pratibha Prathmik Bal Vidyalaya Bakkarwala, New Delhi-110041	22	Dakshini Delhi Nagar Nigam Prathmik Vidyalaya, G Block J J Colony Bakkarwala, New Delhi-110041
2	Nigam Pratibha Prathmik Bal Vidyalaya Bakkarwala, New Delhi-110041	23	Dakshini Delhi Nagar Nigam Prathmik Vidyalaya, G Block J J Colony Bakkarwala, New Delhi-110041
3	Nigam Pratibha Prathmik Bal Vidyalaya Bakkarwala, New Delhi-110041	24	Dakshini Delhi Nagar Nigam Prathmik Vidyalaya, G Block J J Colony Bakkarwala, New Delhi-110041
4	Nigam Pratibha Prathmik Bal Vidyalaya Bakkarwala, New Delhi-110041	25	Nigam Prathmik Bal/Balika Vidyalaya Ranhola Village
5	South Delhi M C Primary School Chanchal Park, Bakkawala,Nd-41	26	Nigam Prathmik Bal/Balika Vidyalaya Ranhola Village
6	South Delhi M C Primary School Chanchal Park, Bakkawala,Nd-41	27	Nigam Prathmik Bal/Balika Vidyalaya Ranhola Village
7	South Delhi M C Primary School Chanchal Park, Bakkawala,Nd-41	28	Nigam Prathmik Bal/Balika Vidyalaya Ranhola Village
8	South Delhi M C Primary School Chanchal Park, Bakkawala,Nd-41	29	Nigam Prathmik Bal/Balika Vidyalaya Ranhola Village
9	South Delhi M C Primary School Chanchal Park, Bakkawala,Nd-41	30	Nigam Prathmik Bal/Balika Vidyalaya Ranhola Village
10	South Delhi M C Primary School Chanchal Park, Bakkawala,Nd-41	31	Nigam Prathmik Bal/Balika Vidyalaya Ranhola Village
11	Govt. Co-Ed. Sr. Sec. School Bakkarwala, New Delhi-110041	32	Nigam Prathmik Bal/Balika Vidyalaya Ranhola Village
12	Govt. Co-Ed. Sr. Sec. School Bakkarwala, New Delhi-110041	33	Nigam Prathmik Bal/Balika Vidyalaya Ranhola Village
13	Govt. Co-Ed. Sr. Sec. School Bakkarwala, New Delhi-110041	34	Nigam Prathmik Bal/Balika Vidyalaya Ranhola Village
14	Govt. Co-Ed. Sr. Sec. School Bakkarwala, New Delhi-110041	35	N.R. Convent (Sr. Secondary) School, Nangloi Nilothi More, Delhi-110041
15	Nagar Nigam Prathmik Vidyalaya, B-Block, Jj Colony, Bakkarwala, New Delhi-110041	36	N.R. Convent (Sr. Secondary) School, Nangloi Nilothi More, Delhi-110041
16	Nagar Nigam Prathmik Vidyalaya, B-Block, Jj Colony, Bakkarwala, New Delhi-110041	37	N.R. Convent (Sr. Secondary) School, Nangloi Nilothi More, Delhi-110041
17	Nagar Nigam Prathmik Vidyalaya, B-Block, Jj Colony, Bakkarwala, New Delhi-110041	38	N.R. Convent (Sr. Secondary) School, Nangloi Nilothi More, Delhi-110041
18	Nagar Nigam Prathmik Vidyalaya, B-Block, Jj Colony, Bakkarwala, New Delhi-110041	39	N.R. Convent (Sr. Secondary) School, Nangloi Nilothi More, Delhi-110041
19	Nagar Nigam Prathmik Vidyalaya, B-Block, Jj Colony, Bakkarwala, New Delhi-110041	40	Govt. Co-Ed Sr. Sec. School, Kunwar Singh Nagar, Ranhaula, New Delhi-110041
20	Dakshini Delhi Nagar Nigam Prathmik Vidyalaya, G Block J J Colony Bakkarwala, New Delhi-110041	41	Govt. Co-Ed Sr. Sec. School, Kunwar Singh Nagar, Ranhaula, New Delhi-110041
21	Dakshini Delhi Nagar Nigam Prathmik Vidyalaya, G Block J J Colony Bakkarwala, New Delhi-110041	42	Govt. Co-Ed Sr. Sec. School, Kunwar Singh Nagar, Ranhaula, New Delhi-110041
			Contd



#### **Polling Station Level Election Results**

Polling Station-wise Votes Secured by Overall Top Five Parties in Vikaspuri Assembly in Assembly Election (AE) under West Delhi Parliamentary Constituency in Delhi (2020)

Number of Polling Station	Winner - Mahinder Yadav (AAP)	Runner-up - Sanjay Singh (BJP)	3rd - Mukesh Sharma (INC)	4th - Krishna Thakur (BSP)	5th - Sharda Dixit (SUCI)	NOTA	Other	Total Votes Secured
36	485	260	17	5	2	5	3	777
37	314	242	17	3	2	1	13	592
38	230	195	15	0	2	3	0	445
39	234	202	8	5	1	1	1	452
40	415	480	23	2	1	2	4	927
41	233	367	6	4	1	4	1	616
42	278	338	8	1	0	0	5	630
43	362	359	16	1	0	0	3	741
44	244	343	17	2	0	3	2	611
45	406	295	35	10	1	3	4	754
46	367	295	24	5	1	2	7	701
47	325	251	17	2	2	3	8	608
48	294	426	21	5	0	2	7	755
49	489	321	18	3	1	0	3	835
50	428	426	14	2	2	1	4	877
51	263	393	34	4	1	4	4	703
52	255	230	25	0	0	4	1	515
53	341	255	18	3	2	6	5	630
54	425	316	24	3	0	3	6	777
55	275	300	9	3	0	3	4	594
56	368	328	20	1	2	7	2	728
57	264	238	8	4	1	0	1	516
58	218	151	5	6	3	2	2	387
59	176	258	121	2	1	7	3	568
60	139	168	87	0	0	0	3	397
61	301	203	154	4	0	6	5	673
62	305	216	146	1	1	3	1	673
63	572	256	24	12	2	2	5	873
64	481	169	19	12	0	0	9	690
65	316	187	15	12	0	2	3	535
66	497	214	37	11	3	3	11	776
67	435	209	29	17	2	3	6	701
68	455	268	20	15	1	2	12	773
69	392	164	19	7	2	1	7	592
70	265	161	20	6	1	1	4	458

Contd....



#### **Polling Station Level Election Results**

Winner, Runner-up and 3rd Party Position & Winning Margin According to Polling Stations in Vikaspuri Assembly in Assembly Election (AE) under West Delhi Parliamentary Constituency in Delhi (2020)

Polling Station Number	Winner Party	Winner Votes (%)	Runner- up Party	Runner- up Votes (%)	Winning Margin Votes (%)	Third Party	Third Party Votes (%)	Other Votes (%)
71	AAP	417 (62.05)	ВЈР	228 (33.93)	189 (28.12)	INC	17 (2.53)	10 (1.49)
72	AAP	403 (60.42)	ВЈР	236 (35.38)	167 (25.04)	INC	19 (2.85)	9 (1.35)
73	AAP	344 (57.62)	ВЈР	224 (37.52)	120 (20.1)	INC	12 (2.01)	17 (2.85)
74	AAP	365 (66.24)	ВЈР	142 (25.77)	223 (40.47)	INC	25 (4.54)	19 (3.45)
75	AAP	277 (61.42)	ВЈР	147 (32.59)	130 (28.83)	INC	15 (3.33)	12 (2.66)
76	AAP	250 (56.43)	ВЈР	174 (39.28)	76 (17.15)	INC	11 (2.48)	8 (1.81)
77	AAP	241 (62.44)	ВЈР	121 (31.35)	120 (31.09)	INC	11 (2.85)	13 (3.37)
78	AAP	369 (64.06)	ВЈР	173 (30.03)	196 (34.03)	INC	12 (2.08)	22 (3.82)
79	AAP	426 (58.12)	ВЈР	244 (33.29)	182 (24.83)	INC	33 (4.5)	30 (4.09)
80	AAP	322 (61.33)	ВЈР	170 (32.38)	152 (28.95)	INC	25 (4.76)	8 (1.52)
81	AAP	307 (58.81)	ВЈР	162 (31.03)	145 (27.78)	INC	31 (5.94)	22 (4.21)
82	AAP	527 (59.82)	ВЈР	297 (33.71)	230 (26.11)	INC	35 (3.97)	22 (2.5)
83	AAP	621 (66.77)	ВЈР	233 (25.05)	388 (41.72)	INC	57 (6.13)	19 (2.04)
84	AAP	267 (52.46)	ВЈР	210 (41.26)	57 (11.2)	INC	17 (3.34)	15 (2.95)
85	AAP	367 (53.65)	ВЈР	281 (41.08)	86 (12.57)	INC	13 (1.9)	23 (3.36)
86	AAP	470 (60.1)	ВЈР	274 (35.04)	196 (25.06)	INC	25 (3.2)	13 (1.66)
87	AAP	451 (53.25)	ВЈР	354 (41.79)	97 (11.46)	INC	22 (2.6)	20 (2.36)
88	AAP	486 (58.13)	ВЈР	289 (34.57)	197 (23.56)	INC	31 (3.71)	30 (3.59)
89	AAP	366 (59.13)	ВЈР	198 (31.99)	168 (27.14)	BSP	22 (3.55)	33 (5.33)
90	AAP	250 (59.38)	ВЈР	149 (35.39)	101 (23.99)	INC	10 (2.38)	12 (2.85)
91	AAP	684 (67.26)	ВЈР	268 (26.35)	416 (40.91)	INC	37 (3.64)	28 (2.75)
92	AAP	732 (70.18)	ВЈР	191 (18.31)	541 (51.87)	INC	76 (7.29)	44 (4.22)
93	AAP	523 (62.41)	ВЈР	273 (32.58)	250 (29.83)	INC	21 (2.51)	21 (2.51)
94	AAP	383 (58.92)	ВЈР	225 (34.62)	158 (24.3)	INC	27 (4.15)	15 (2.31)
95	AAP	552 (69.26)	ВЈР	211 (26.47)	341 (42.79)	INC	25 (3.14)	9 (1.13)
96	AAP	388 (60.44)	ВЈР	211 (32.87)	177 (27.57)	INC	20 (3.12)	23 (3.58)
97	AAP	287 (58.45)	ВЈР	181 (36.86)	106 (21.59)	INC	14 (2.85)	9 (1.83)
98	AAP	445 (63.85)	ВЈР	202 (28.98)	243 (34.87)	INC	26 (3.73)	24 (3.44)
99	AAP	295 (62.77)	ВЈР	145 (30.85)	150 (31.92)	INC	15 (3.19)	15 (3.19)
100	AAP	324 (61.13)	ВЈР	170 (32.08)	154 (29.05)	INC	22 (4.15)	14 (2.64)
101	AAP	339 (59.47)	ВЈР	197 (34.56)	142 (24.91)	INC	20 (3.51)	14 (2.46)
102	AAP	285 (58.16)	ВЈР	175 (35.71)	110 (22.45)	INC	14 (2.86)	16 (3.27)
103	AAP	349 (63)	ВЈР	167 (30.14)	182 (32.86)	INC	20 (3.61)	18 (3.25)
104	AAP	381 (58.44)	ВЈР	227 (34.82)	154 (23.62)	INC	25 (3.83)	19 (2.91)
105	AAP	365 (59.06)	ВЈР	217 (35.11)	148 (23.95)	INC	26 (4.21)	10 (1.62)

Contd....



#### **MCD Election Results**

#### Number and Name of Ward (2017)

Number of Ward	Name of Ward	Number of Ward	Name of Ward
019S	Ranhola		
020S	Vikaspuri		
021S	Hastsal		
022S	Sainik Enclave		
023S	Vikas Nagar		
024S	Bapraula		

#### Number and Name of Ward (2012)

Number of Ward	Name of Ward	Number of Ward	Name of Ward
121	Kunwar Singh Nagar		
122	Hastsal (W)		
123	Vikaspuri (SC)		
124	Vikas Nagar		

#### **MCD Election Results**

#### Ward-wise Winner & Runner-up in Vikaspuri Assembly Constituency (MCD Election 2017)

MCD Ward Number	Winner Party	Winner Votes (%)	Runner-up Party	Runner-up Votes (%)	Winning Margin Votes (%)
019S	INC	7450 (27.41)	ВЈР	6759 (24.87)	691 (2.54)
020S	ВЈР	12855 (39.92)	AAP	12538 (38.93)	317 (0.99)
021S	AAP	10201 (28.34)	ВЈР	9236 (25.66)	965 (2.68)
022S	ВЈР	12389 (39.85)	AAP	8464 (27.22)	3925 (12.63)
023S	ВЈР	9354 (37.32)	INC	7322 (29.21)	2032 (8.11)
024S	AAP	7682 (28.11)	INC	6735 (24.65)	947 (3.46)



#### **MCD Election Results**

#### Summary Result of Ward 019 S (Ranhola): MCD Election - 2017

Candidate Name	Party	Votes	Votes%
Ward 019 S : Ranhola			
Suresh Kumar	INC	7450	27.41
Rohit Sehrawat	ВЈР	6759	24.87
Harinder	AAP	6738	24.79
Pankaj Kumar Singh	IND	5048	18.57
Ajay Kumar	IND	506	1.86
Lalan Yadav	IND	160	0.59
Rakesh	IND	124	0.46
Rakesh Kumar Sharma	JD(U)	101	0.37
Narendra Singh	IND	82	0.3
Raj Singh	IND	56	0.21
	NOTA	157	0.58



#### **DISCLAIMER**

The Terms of Use and Disclaimer of Datanet India Private Limited (hereinafter referred to as "Datanet") for use of this analysis report of **Vikaspuri Assembly Constituency (Vikaspuri Vidhan Sabha)**:-

- 1. **Assembly Factbook™** is a Registered Trade Mark owned by Datanet.
- 2. All the maps are sketched and graphical representation only and have not been drawn to the scale and also not to represent the actual geographical area or boundary of the unit.
- 3. The data for the aforesaid analysis is based on authentic sources and has been culled from the various publications of Census, CSO and NSSO for district and block level data, various central and state government departments, Central & State Elections Commissions and the concerned Returning Officers' releases, Electoral Rolls, Election results and allied publications, internal assessment, surveys, estimates and analysis. Therefore, certain adjustment of data at micro level may have been done to arrive closer to the macro data.
- 4. Data have been provided on an "As Is" and "As AVAILABLE" basis
- 5. The colours shown in the maps or diagram and charts of a particular party, alliance or AC are indicative and do not represent them.
- 6. This publication which includes maps, sheets, graphs and data would be the property under copyright of Datanet only. The user may use these for its internal study, analysis and research purposes. It's public display, re-selling or any commercial uses by the user are not allowed.
- 7. Datanet has taken due care and caution in compilation and processing of data and allied information, but does not guarantee the accuracy, adequacy or completeness of any information/analysis and will be not responsible for any errors or omissions or for the results obtained from the use of such information/analysis.
- 8. All the contents for the publication have been culled from various authentic sources and Datanet reasonably believes such sources to be reliable, but does not make any representations, express or implied as to the accuracy or fitness of use of such information. The information or contents of the information/analysis do not constitute advice and should not be relied upon in making (or refraining from making) any decision. Any reliance placed upon the information provided by Datanet is the sole responsibility and strictly at the user's risk.
- 9. In no event will Datanet be liable for any damages (including, without limitation, damages for loss of business projects, or loss of profits) arising in contract, tort or otherwise from the use of or inability to use any of its contents, or from any action taken (or refrained from being taken) as a result of using the analysis or any of its contents. Datanet its directors, owners, editors, officials, employees, distributor and agents or any associate will not be liable for any errors in the information contained or any consequences arising from the use of the contents of the provided information/analysis.
- 10. If any provision of these terms and conditions is held invalid or illegal or unenforceable for any reason by any court of competent jurisdiction, such provision shall be severed and the remainder of provisions of the terms and conditions shall continue in full force and effect as if the Term of Use had been executed with the invalid, illegal or unenforceable provision eliminated.
- 11. If there are any discrepancies in the information provided, please bring it to attention of Datanet for suitable rectification measures.

# **Buy Online This Complete Book At**

# **Datanet India eBooks Store**

www.indiastatpublications.com

or go directly at

http://www.indiastatpublications.com/ Assembly\_factbook/Delhi/West\_Delhi/ Vikaspuri indiastatelections

