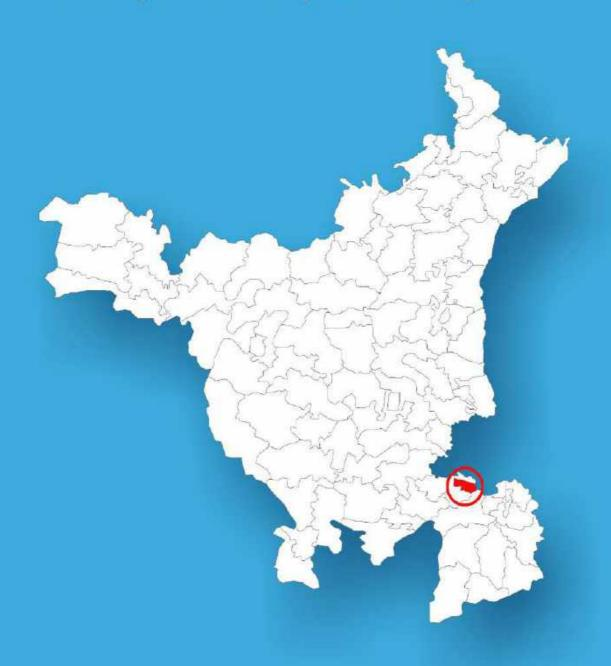


Haryana

Assembly Factbook™

Gurgaon Assembly Constituency



Key Electoral Data of Gurgaon Assembly Constituency (Vidhan Sabha)



(i) indiastat publications

Haryana Assembly Factbook[™]

Gurgaon Assembly Constituency



Gurgaon Vidhan Sabha

Editor & Director

Dr. R.K. Thukral

Research Editor

Dr. Shafeeq Rahman

Compiled, Researched and Published by

Datanet India Pvt. Ltd.

D-100, 1st Floor, Okhla Industrial Area, Phase-I, New Delhi- 110020.

Ph.: 91-11- 43580781-84

Email: support@indiastatpublications.com Website: www.indiastatelections.com

Online Book Store:

www.indiastatpublications.com

Report No.: AFB/HR-77-0125

ISBN: 978-93-5293-494-2

First Edition: January, 2018

Eighth Updated Edition: January, 2025

Price: Rs. 11500/-

US\$ 310

© Datanet India Pvt. Ltd.

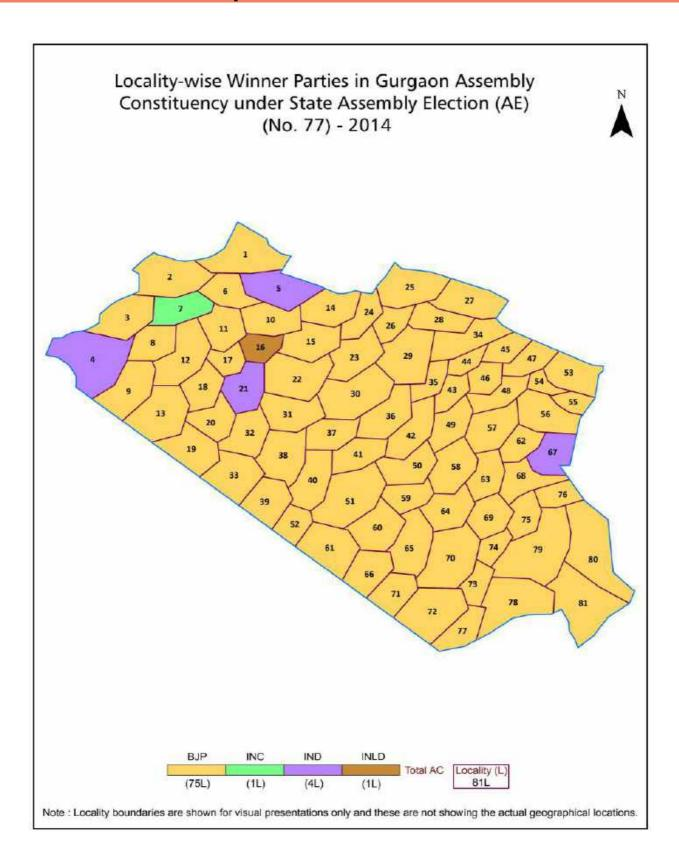
All rights reserved. No part of this book may be reproduced, stored in a retrieval system or transmitted in any form or by any means, mechanical photocopying, photographing, scanning, recording or otherwise without the prior written permission of the publisher. Please refer to Disclaimer at page no. 213 for the use of this publication.

Printed in India

Contents

No.	Particulars	Page No.		
1	Introduction Assembly Constituency - (Vidhan Sabha) at a Glance Features of Assembly as per Delimitation Commission of India (2008)	1-2		
	Location and Political Maps			
2	Location Map Boundaries of Assembly Constituency - (Vidhan Sabha) in District Boundaries of Assembly Constituency under Parliamentary Constituency - (Lok Sabha) Locality-wise Winner Parties - 2024-PE, 2024-AE, 2019-PE, 2019-AE, 2014-PE, 2014-AE, 2009-PE and 2009-AE	3-11		
	Administrative Setup (2011)			
3	District Sub-district Towns Villages Inhabited Villages Uninhabited Villages Village Panchayat Intermediate Panchayat	12		
	Demographics (2011)	4.5		
4	Population Households Rural/Urban Population Sex Ratio (Total & 0-6 Years) Religious Population Social Population Literacy Rate	13		
	Electoral Features			
5	Important Dates of Last Elections Held Electors by Gender Service Electors Voters Voters Turnout Polling Stations & Average Number of Electors per Polling Station Electors by Age Group Present Elected Representatives	14-19		
	Historical Summary Election Results			
6	Vote Share of Major Parties Winning Margin (Number & Percentage Polarity of Parties Summary Result of Assembly Segment of Parliamentary Elections 2024, 2019, 2014, 2009, 2004 and 1999 Summary Result of Assembly Elections 2024, 2019, 2014, 2009, 2005, 2000, 1996, 1991, 1987, 1982, 1977, 1972, 1968 and 1967	20-42		
	Polling Station Level Election Results			
7	Name and Number of Polling Station 2024-PE, 2024-AE, 2019-PE, 2019-AE, 2014-PE, 2014-AE, 2009-PE and 2009-AE Polling Station-wise Electors, Voters & Voters Turnout 2024-PE, 2024-AE, 2019-PE, 2019-AE, 2014-PE, 2014-AE, 2009-PE and 2009-AE Polling Station wise Elections Results 2024-PE, 2024-AE, 2019-PE, 2019-AE, 2014-PE, 2014-AE, 2009-PE and 2009-AE	43-205 -		
8	Share of Assembly Constituency			
	Share of Assembly Constituency - (Vidhan Sabha) in State, District and Parliamentary Constituency - (Lok Sabha)	206		
9	Abbreviation & Sources	209-211		
10	Disclaimer	213		

Location & Political Map



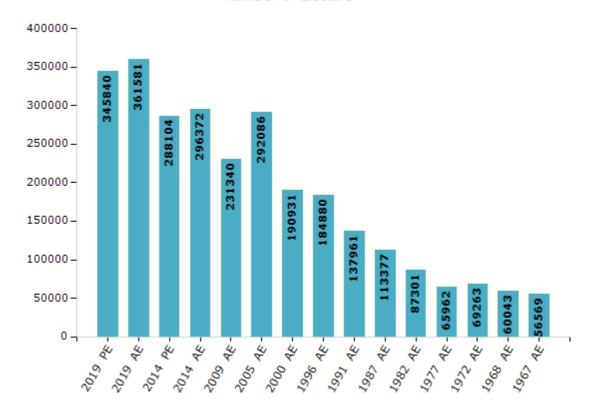
Electoral Features

Electors by Male & Female

Year	Male	Female	Others	Total
2019 PE	181240	164581	19	345840
2019 AE	189660	171907	14	361581
2014 PE	150501	137603	0	288104
2014 AE	154811	141561	0	296372
2009 PE	-	-	-	-
2009 AE	122657	108683	-	231340
2005 AE	156200	135886	-	292086
2004 PE	-	-	-	-
2000 AE	102939	87992	-	190931

Year	Male	Female	Others	Total
1999 PE	-	-	-	-
1996 AE	96755	88125	-	184880
1991 AE	73596	64365	-	137961
1987 AE	59755	53622	-	113377
1982 AE	46203	41098	-	87301
1977 AE	34288	31674	-	65962
1972 AE	35860	33403	-	69263
1968 AE	30900	29143	-	60043
1967 AE	-	-	-	56569

Number of Electors



 $\textbf{Note:} \ \mathsf{AE:} \ \mathsf{Assembly} \ \mathsf{Election}, \ \mathsf{PE:} \ \mathsf{Assembly} \ \mathsf{Segment} \ \mathsf{of} \ \mathsf{Parliamentary} \ \mathsf{Election}$



Historical Summary Election Results

Summary Result of Assembly Election - 2014

Candidate Name	Party	Votes	Votes %
Umesh Aggarwal	ВЈР	106106	55.86
Gopi Chand Gahlot	INLD	22011	11.59
Dharambir Gaba	INC	19094	10.05
Sukhbir Kataria	IND	15755	8.29
Gaje Singh Kablana	IND	15082	7.94
Dharam Vir	BSP	3923	2.07
R.S. Rathee	IND	2176	1.15
Om Parkash	BhSMP	1327	0.7
Suresh Gaur	IND	770	0.41
Banwari Lal	IND	642	0.34
Kanhaya Lal Pahwa	HJCBL	629	0.33
Mange Ram	IND	396	0.21
Din Mohammad	IND	151	0.08
Comrade Sarwan Kumar Gupta	SUCI	144	0.08
Om Kumar	IND	110	0.06
Sagar Yadav	AIFB	90	0.05
Bimal Parkash Gupta	IND	87	0.05
Mohd. Akbar Azam	IND	58	0.03
	NOTA	1414	0.74

Polling Station Level Election Results

Number and Name of Polling Stations (PS) (2019 AE)

Number of Polling Stations	Name of Polling Stations	Number of Polling Stations	Name of Polling Stations
1	Community Centre Mianwali Colony,Gurgaon	22	Children Paradise Public School Ashok Vihar Gurugram
2	Community Centre Mianwali Colony,Gurgaon	23	Govt. High School Bhimgarh Kheri, Gurugram
3	Jangid Brahman High School Gurgaon	23A	Govt. High School Bhimgarh Kheri, Gurugram
4	Office Of Haryana Roadways,Gurgaon	24	Govt. High School Bheemgharh Kheri New Building
5	Office Of Haryana Roadways,Gurgaon	25	Govt. High School Bhimgarh Kheri, Gurugram
6	Jangid Brahman High School Gurgaon	26	Govt. High School Bhimgarh Kheri, Gurugram
7	Jangid Brahman High School Gurgaon	27	Govt. Senior Secondary School (Boys) Near Civil Hospital Gurugram
8	Jangid Brahman High School Gurgaon	28	Chetna Public School Gali No. 1 Rajiv Nagar Gurugram
9	Govt. High School Bhimgarh Kheri, Gurugram	29	Chetna Public School Gali No. 1 Rajiv Nagar Gurugram
10	Govt. High School Bhimgarh Kheri, Gurugram	30	Happy Model Senior Sec. School Gali No. 6 Rajiv Nagar
11	Govt. High School Bheemgharh Kheri New Building	31	Happy Model Senior Sec. School Gali No. 6 Rajiv Nagar
12	Govt. High School Bheemgharh Kheri New Building	32	Happy Model Senior Sec. School Gali No. 6 Rajiv Nagar
13	Govt. High School Bheemgharh Kheri New Building	33	Chetna Public School Rajiv Nagar Gururgam
14	Mahrishi Public Senior Secondary School, Ashok Vihar Gurugram	34	Sahid Lt. Atul Kataria Memorial Public School,Gurugram
15	Skylark Public School Ashok Vihar Phose 3 Gali No. 9 Gurgaon	35	Sahid Lt. Atul Kataria Memorial Public School,Gurugram
16	Skylark Public School Ashok Vihar Phose 3 Gali No. 9 Gurgaon	36	Sahid Lt. Atul Kataria Memorial Public School,Gurugram
17	Skylark Public School Ashok Vihar Phose 3 Gali No. 9 Gurgaon	37	Shahid Lt. Atul Katariya Memoriel Public School Gurugram
18	Skylark Public School Ashok Vihar Phose 3 Gali No. 9 Gurgaon	38	Happy Model School Rajiv Nagar Gurugaon
19	Children Paradise Public School Ashok Vihar Gurugram	39	Green Dales Public School, Gali No. 6 Plot No.138, Rajeev Nagar
20	Children Paradise Public School Ashok Vihar Gurugram	40	Green Dales Public School, Gali No. 6 Plot No.138, Rajeev Nagar
21	Children Paradise Public School Ashok Vihar Gurugram	41	Green Dales Public School, Gali No. 6 Plot No.138, Rajeev Nagar

Contd....



Polling Station Level Election Results

Polling Station-wise Votes Secured by Overall Top Five Parties in Gurgaon Assembly in Assembly Election (AE) under Gurgaon Parliamentary Constituency in Haryana (2019)

No. of Polling Station	Winner - Sudhir Singla (BJP)	Runner-up - Mohit Grover (IND)	3rd - Sukhbir Kataria (INC)	4th - Sube Singh Bohra (JNJP)	5th - Gaje Singh Kablana (IND)	NOTA	Other	Total Votes Secured
35	192	68	86	10	193	1	25	575
36	250	71	139	4	53	3	42	562
37	258	51	112	25	186	1	33	666
38	362	29	117	22	18	5	37	590
39	105	39	46	4	21	1	17	233
40	127	213	52	19	21	0	33	465
41	154	404	58	35	20	1	41	713
42	313	80	43	32	12	4	64	548
43	175	77	122	33	14	10	38	469
44	290	100	67	8	52	10	27	554
45	293	72	89	10	29	3	8	504
45A	231	101	68	8	18	2	19	447
46	370	213	84	5	33	7	43	755
47	281	92	99	18	157	4	41	692
48	238	84	54	13	198	1	22	610
49	257	71	62	5	146	3	26	570
50	287	67	61	4	146	3	30	598
51	247	65	70	7	176	2	22	589
52	225	182	68	6	124	2	16	623
53	220	188	74	2	111	3	27	625
54	274	67	85	16	191	1	20	654
55	299	122	157	13	291	0	28	910
56	335	63	79	27	12	5	56	577
56A	196	62	47	14	3	1	80	403
57	383	117	102	21	7	1	90	721
58	327	96	53	27	2	4	75	584
59	440	62	85	16	11	12	71	697
60	438	71	72	25	12	0	76	694
61	346	73	55	22	8	5	45	554
62	281	80	82	6	2	11	33	495
63	236	52	72	6	2	2	23	393
64	353	74	97	5	5	8	22	564
65	393	119	85	7	9	8	26	647
66	233	34	58	38	3	4	30	400
67	281	71	71	10	15	3	54	505

Contd....

Polling Station Level Election Results

Winner, Runner-up and 3rd Party Position & Winning Margin According to Polling Stations in Gurgaon Assembly in Assembly Election (AE) under Gurgaon Parliamentary Constituency in Haryana (2019)

Polling Station Number	Winner Party	Winner Votes (%)	Runner- up Party	Runner- up Votes (%)	Winning Margin Votes (%)	Third Party	Third Party Votes (%)	Other Votes (%)
68	ВЈР	287 (72.84)	IND (MG)	66 (16.75)	221 (56.09)	INC	19 (4.82)	22 (5.58)
69	ВЈР	389 (64.19)	IND (MG)	88 (14.52)	301 (49.67)	INC	65 (10.73)	64 (10.56)
70	ВЈР	341 (54.82)	IND (MG)	176 (28.3)	165 (26.52)	IND (AS)	48 (7.72)	57 (9.16)
71	ВЈР	325 (44.46)	IND (MG)	275 (37.62)	50 (6.84)	INC	49 (6.7)	82 (11.22)
72	IND (MG)	258 (44.71)	ВЈР	199 (34.49)	59 (10.22)	INC	58 (10.05)	62 (10.75)
73	IND (MG)	327 (42.86)	ВЈР	302 (39.58)	25 (3.28)	INC	82 (10.75)	52 (6.82)
74	IND (MG)	301 (40.19)	ВЈР	274 (36.58)	27 (3.61)	INC	113 (15.09)	61 (8.14)
75	ВЈР	331 (50.77)	IND (MG)	240 (36.81)	91 (13.96)	INC	40 (6.13)	41 (6.29)
76	ВЈР	292 (53.87)	IND (MG)	200 (36.9)	92 (16.97)	INC	24 (4.43)	26 (4.8)
77	ВЈР	228 (55.88)	IND (MG)	121 (29.66)	107 (26.22)	INC	29 (7.11)	30 (7.35)
78	ВЈР	167 (54.05)	IND (MG)	103 (33.33)	64 (20.72)	INC	18 (5.83)	21 (6.8)
79	IND (MG)	337 (46.74)	ВЈР	285 (39.53)	52 (7.21)	INC	50 (6.93)	49 (6.8)
80	IND (MG)	221 (45.1)	ВЈР	163 (33.27)	58 (11.83)	BSP	40 (8.16)	66 (13.47)
81	IND (MG)	264 (46.81)	ВЈР	169 (29.96)	95 (16.85)	INC	48 (8.51)	83 (14.72)
82	IND (MG)	623 (75.24)	ВЈР	137 (16.55)	486 (58.69)	INC	42 (5.07)	26 (3.14)
83	IND (MG)	274 (76.11)	ВЈР	40 (11.11)	234 (65)	INC	34 (9.44)	12 (3.33)
84	IND (MG)	733 (72.5)	ВЈР	209 (20.67)	524 (51.83)	INC	30 (2.97)	39 (3.86)
85	IND (MG)	308 (54.9)	ВЈР	180 (32.09)	128 (22.81)	INC	38 (6.77)	35 (6.24)
86	IND (MG)	330 (51.81)	ВЈР	252 (39.56)	78 (12.25)	INC	35 (5.49)	20 (3.14)
87	IND (MG)	296 (48.76)	ВЈР	232 (38.22)	64 (10.54)	INC	44 (7.25)	35 (5.77)
88	IND (MG)	276 (46)	ВЈР	262 (43.67)	14 (2.33)	INC	27 (4.5)	35 (5.83)
89	ВЈР	323 (40.12)	JNJP	115 (14.29)	208 (25.83)	IND (BSR)	114 (14.16)	253 (31.43)
90	INC	215 (38.81)	ВЈР	124 (22.38)	91 (16.43)	IND (MG)	93 (16.79)	122 (22.02)
91	INC	189 (45.11)	ВЈР	89 (21.24)	100 (23.87)	IND (MG)	62 (14.8)	79 (18.85)
92	ВЈР	290 (63.46)	IND (MG)	103 (22.54)	187 (40.92)	INC	34 (7.44)	30 (6.56)
93	ВЈР	274 (53.2)	IND (MG)	150 (29.13)	124 (24.07)	INC	55 (10.68)	36 (6.99)
94	ВЈР	283 (47.32)	IND (MG)	233 (38.96)	50 (8.36)	INC	49 (8.19)	33 (5.52)
95	ВЈР	342 (51.66)	IND (MG)	219 (33.08)	123 (18.58)	INC	57 (8.61)	44 (6.65)
96	ВЈР	273 (48.75)	IND (MG)	219 (39.11)	54 (9.64)	INC	41 (7.32)	27 (4.82)
97	ВЈР	270 (49.54)	IND (MG)	196 (35.96)	74 (13.58)	INC	51 (9.36)	28 (5.14)
98	ВЈР	281 (53.52)	IND (MG)	186 (35.43)	95 (18.09)	INC	36 (6.86)	22 (4.19)
99	ВЈР	413 (52.61)	IND (MG)	271 (34.52)	142 (18.09)	INC	70 (8.92)	31 (3.95)
100	ВЈР	427 (47.6)	IND (MG)	172 (19.18)	255 (28.42)	INC	128 (14.27)	170 (18.95)
101	ВЈР	436 (54.71)	IND (MG)	155 (19.45)	281 (35.26)	INC	98 (12.3)	108 (13.55)
102	ВЈР	264 (54.77)	IND (MG)	73 (15.15)	191 (39.62)	INC	55 (11.41)	90 (18.67)

Contd....



DISCLAIMER

The Terms of Use and Disclaimer of Datanet India Private Limited (hereinafter referred to as "Datanet") for use of this analysis report of **Gurgaon Assembly Constituency (Gurgaon Vidhan Sabha)**:-

- 1. **Assembly Factbook™** is a Registered Trade Mark owned by Datanet.
- 2. All the maps are sketched and graphical representation only and have not been drawn to the scale and also not to represent the actual geographical area or boundary of the unit.
- 3. The data for the aforesaid analysis is based on authentic sources and has been culled from the various publications of Census, CSO and NSSO for district and block level data, various central and state government departments, Central & State Elections Commissions and the concerned Returning Officers' releases, Electoral Rolls, Election results and allied publications, internal assessment, surveys, estimates and analysis. Therefore, certain adjustment of data at micro level may have been done to arrive closer to the macro data.
- 4. Data have been provided on an "As Is" and "As AVAILABLE" basis
- 5. The colours shown in the maps or diagram and charts of a particular party, alliance or AC are indicative and do not represent them.
- 6. This publication which includes maps, sheets, graphs and data would be the property under copyright of Datanet only. The user may use these for its internal study, analysis and research purposes. It's public display, re-selling or any commercial uses by the user are not allowed.
- 7. Datanet has taken due care and caution in compilation and processing of data and allied information, but does not guarantee the accuracy, adequacy or completeness of any information/analysis and will be not responsible for any errors or omissions or for the results obtained from the use of such information/analysis.
- 8. All the contents for the publication have been culled from various authentic sources and Datanet reasonably believes such sources to be reliable, but does not make any representations, express or implied as to the accuracy or fitness of use of such information. The information or contents of the information/analysis do not constitute advice and should not be relied upon in making (or refraining from making) any decision. Any reliance placed upon the information provided by Datanet is the sole responsibility and strictly at the user's risk.
- 9. In no event will Datanet be liable for any damages (including, without limitation, damages for loss of business projects, or loss of profits) arising in contract, tort or otherwise from the use of or inability to use any of its contents, or from any action taken (or refrained from being taken) as a result of using the analysis or any of its contents. Datanet its directors, owners, editors, officials, employees, distributor and agents or any associate will not be liable for any errors in the information contained or any consequences arising from the use of the contents of the provided information/analysis.
- 10. If any provision of these terms and conditions is held invalid or illegal or unenforceable for any reason by any court of competent jurisdiction, such provision shall be severed and the remainder of provisions of the terms and conditions shall continue in full force and effect as if the Term of Use had been executed with the invalid, illegal or unenforceable provision eliminated.
- 11. If there are any discrepancies in the information provided, please bring it to attention of Datanet for suitable rectification measures.

Buy Online This Complete Book At

Datanet India eBooks Store

www.indiastatpublications.com

or go directly at

http://www.indiastatpublications.com/ Assembly_factbook/Haryana/Gurgaon/ Gurgaon () indiastatelections

