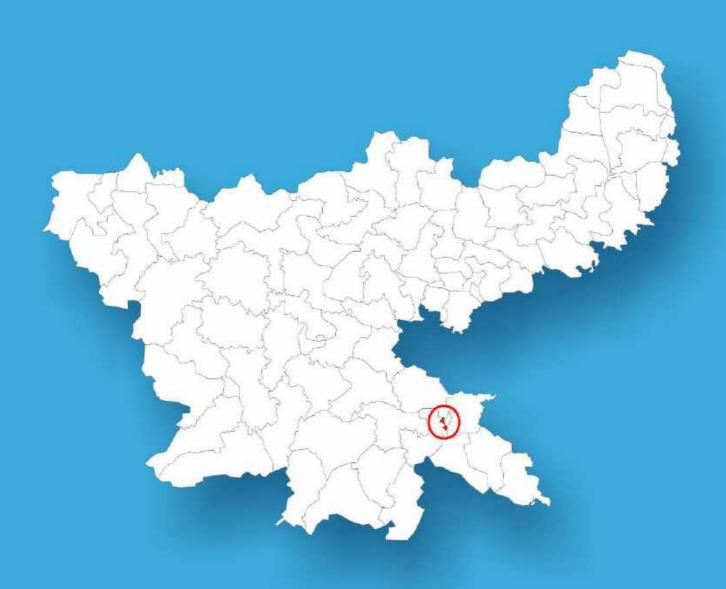


Jharkhand Assembly Factbook[™]

Jamshedpur West Assembly Constituency



Key Electoral Data of Jamshedpur West Assembly Constituency (Vidhan Sabha)



Jharkhand Assembly Factbook[™]

Jamshedpur West Assembly Constituency



Jamshedpur West Vidhan Sabha

Editor & Director

Dr. R.K. Thukral

Research Editor

Dr. Shafeeq Rahman

Compiled, Researched and Published by

Datanet India Pvt. Ltd.

D-100, 1st Floor, Okhla Industrial Area, Phase-I, New Delhi- 110020.

Ph.: 91-11- 43580781-84

Email: support@indiastatpublications.com Website: www.indiastatelections.com

Online Book Store:

www.indiastatpublications.com

Report No. : AFB/JH-49-0125

ISBN: 978-93-5301-984-6

First Edition: January, 2018

Eighth Updated Edition: January, 2025

Price: Rs. 11500/-

US\$ 310

© Datanet India Pvt. Ltd.

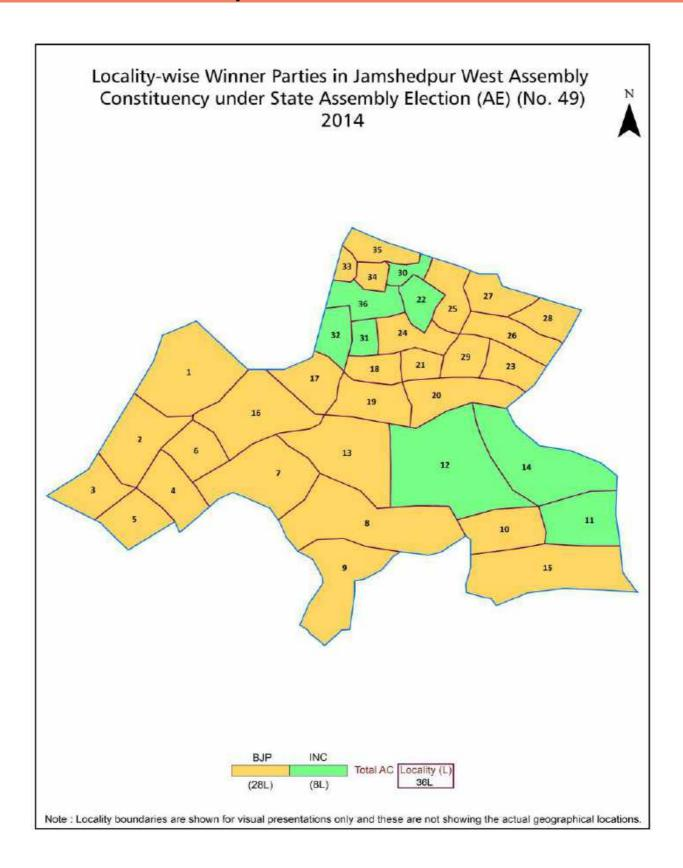
All rights reserved. No part of this book may be reproduced, stored in a retrieval system or transmitted in any form or by any means, mechanical photocopying, photographing, scanning, recording or otherwise without the prior written permission of the publisher. Please refer to Disclaimer at page no. 227 for the use of this publication.

Printed in India

Contents

| No. | Particulars | Page No. | | | |
|-----|--|---------------|--|--|--|
| 1 | Introduction Assembly Constituency - (Vidhan sabha) at a Glance Features of Assembly as per Delimitation Commission of India (2008) | 1-2 | | | |
| | Location and Political Maps | | | | |
| 2 | Location Map Boundaries of Assembly Constituency - (Vidhan sabha) in District Boundaries of Assembly Constituency under Parliamentary Constituency - (Lok sabha) Locality-wise Winner Parties- 2024-PE, 2024-AE 2019-PE, 2019-AE, 2014-PE, 2014-AE, 2009-PE and 2009-AE | 3-11 | | | |
| | Administrative Setup (2011) | | | | |
| 3 | District Sub-district Towns Villages Inhabited Villages Uninhabited Villages Village Panchayat Intermediate Panchayat | 12 | | | |
| | Demographics (2011) | | | | |
| 4 | Population Households Rural/Urban Population Sex Ratio (Total & 0-6 Years) Religious Population Social Population Literacy Rate | 13 | | | |
| | Electoral Features | | | | |
| 5 | Important Dates of Last Elections Held Electors by Gender Service Electors Voters Voters Turnout Polling Stations & Average Number of Electors per Polling Station Electors by Age Group Present Elected Representatives | | | | |
| | Historical Summary Election Results | | | | |
| 6 | Vote Share of Major Parties Winning Margin (Number & Percentage) Polarity of Parties Summary Result of Assembly Segment of Parliamentary Elections 2024, 2019, 2014, 2009 and 2004 Summary Result of Assembly Elections 2024, 2019, 2014, 2009 and 2005 | 20-31 | | | |
| | Polling Station Level Election Results | | | | |
| 7 | Name and Number of Polling Station 2024-PE, 2024-AE, 2019-PE, 2019-AE, 2014-PE, 2014-AE, 2009-PE and 2009-AE Polling Station-wise Electors, Voters & Voters Turnout 2024-PE, 2024-AE, 2019-PE, 2019-AE, 2014-PE, 2014-AE, 2009-PE and 2009-AE Polling Station wise Elections Results 2024-PE, 2024-AE, 2019-PE, 2019-AE, 2014-PE, 2014-AE, 2009-PE and 2009-AE | 32-219 | | | |
| | Share of Assembly Constituency | | | | |
| 8 | Share of Assembly Constituency - (Vidhan sabha) in State, District and Parliamentary Constituency - (Lok sabha) | 220 | | | |
| 9 | Abbreviation & Sources | 223-225 | | | |
| 10 | Disclaimer | 227 | | | |

Location & Political Map

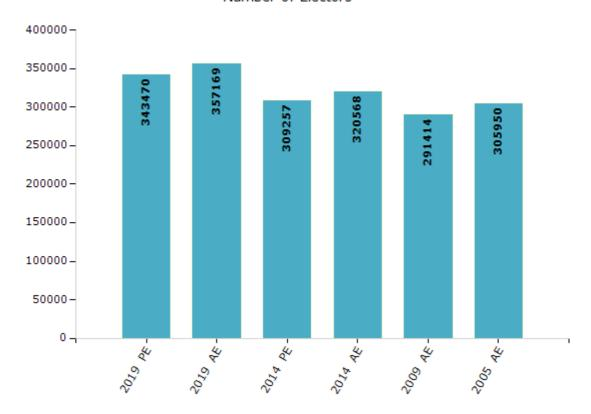


Electoral Features

Electors by Male & Female

| Year | Male | Female | Others | Total | Year | Male | Female | Others | Total |
|---------|--------|--------|--------|--------|---------|--------|--------|--------|--------|
| 2019 PE | 180083 | 163386 | 1 | 343470 | 2009 PE | - | - | - | - |
| 2019 AE | 186271 | 170890 | 8 | 357169 | 2009 AE | 156882 | 134532 | - | 291414 |
| 2014 PE | 162883 | 146374 | 0 | 309257 | 2005 AE | 165543 | 140407 | - | 305950 |
| 2014 AE | 168741 | 151827 | 0 | 320568 | 2004 PE | - | - | - | - |

Number of Electors



Note: AE: Assembly Election, PE: Assembly Segment of Parliamentary Election

Historical Summary Election Results

Summary Result of Assembly Election - 2014

| Candidate Name | Party | Votes | Votes % |
|----------------------|--------|-------|---------|
| Saryu Roy | ВЈР | 95346 | 49.86 |
| Banna Gupta | INC | 84829 | 44.36 |
| Upendra Singh | JMM | 2899 | 1.52 |
| Firoz Khan | JVM | 1776 | 0.93 |
| Mahmood Ali | BSP | 1120 | 0.59 |
| Mohammad Umar | IND | 809 | 0.42 |
| Aftab Alam Jawed | JDR | 662 | 0.35 |
| Shahadat Khan | IND | 535 | 0.28 |
| Siddharth Khandelwal | GAAP | 476 | 0.25 |
| Sanjiv Acharya | JBSP | 391 | 0.2 |
| Reshma Mahato | JKP(N) | 368 | 0.19 |
| Md. Najmul Kabir | IUML | 221 | 0.12 |
| Mala Singh | SP | 217 | 0.11 |
| Rekha Mahato | AMB | 206 | 0.11 |
| Bhola Das | АВНМ | 170 | 0.09 |
| | NOTA | 1200 | 0.63 |



Polling Station Level Election Results

Number and Name of Polling Stations (PS) (2019 AE)

| Number of Polling Stations | Name of Polling Stations | Number of Polling Stations | Name of Polling Stations |
|----------------------------|---|----------------------------------|--|
| 1 | Samudaik Bhawan Chandra Jyoti Nagar Sonari (Near Shatabdi Appartment) | 22 | Devendra Seva Sangh Sonari Jagbandhu Colony Room No1 |
| 2 | Bharat Sevasharm Shang High School Sonari Room No:-01 | 23 | Devendra Seva Sangh Sonari Jagbandhu Colony Room No2 |
| 3 | Bharat Sevasharm Shang High School Sonari Room No:-02 | 24 | Adarsh Seva Sansthan Sonari |
| 4 | Bharat Sevasharm Shang High School Sonari Room No:-03 | 25 | Nagrik Sangh School Sonari Room No1 |
| 5 | Bharat Shevasharm Sangh English School Sonari Room No1 | 26 | Kalyan Nagar Club House Road No 2 Sonari |
| 6 | Bharat Shevasharm Sangh English School Sonari Room No2 | 27 | Daynand Ayurvedic Girls High School Sonari Room No1 |
| 7 | Bharat Shevasharm Sangh English School Sonari Room No3 | 28 | Daynand Ayurvedic Girls High School Sonari Room No 2 |
| 8 | Community Center Kagalnagar Sonari | 29 | Daynand Ayurvedic Girls High School Sonari Room No3 |
| 9 | Community Center Kagalnagar Sonari (Seva Sadan Hall) | 30 | Daynand Ayurvedic Girls High School Sonari Room No 4 |
| 10 | Dayanand Ayurvedic Middle School Purana Sonari | 31 | Balichela (R.M.S.) High School Sonari (East Part) |
| 11 | Samudaik Bhawan Purana Sonari | 32 | Balichela (R.M.S.) High School Sonari (West Part) |
| 12 | Mithla High School Sonari (East Part) | 33 | Balichela (R.M.S.) High School Sonari (North Part) |
| 13 | Mithla High School Sonari (Middel Part) | 34 | Balichela (R.M.S.) High School Sonari (South Part) |
| 14 | Carmel Junior College Sonari Room No1 | 35 | Samudaik Kendra Nehru Maidan Sonari |
| 15 | Carmel Junior College Sonari Room No2 | 36 | Comunnity Center (Near Gurujat Sangh Dispensary) Sonari |
| 16 | Carmel Junior College Sonari Room No3 | 37 | Old C.P. Samiti Middle School Sonari (North Part) |
| 17 | Carmel Junior College Sonari Room No-4 | 38 | Nagrik Sangh School Sonari Room No. 2 |
| 18 | Carmel Junior College Sonari Room No-5 | 39 | Adivasi Sanskiritik Kendra Sonari (East Part) |
| 19 | Bal Vihar Mukh Badhir School Sonari (East Part) | 40 | Adivasi Sanskiritik Kendra Sonari (West Part) |
| 20 | Bal Vihar Mukh Badhir School Sonari (West Part) | 41 | Samudaik Bhawan Sonari (Lahari Samaj) |
| 21 | Bal Vihar Mukh Badhir School Sonari (West Middle Part) | 42 | Samudaik Bhawan Sonari (Behind Gudri Bazar) |

Contd....



Polling Station Level Election Results

Polling Station-wise Votes Secured by Overall Top Five Parties in Jamshedpur West Assembly in Assembly Election (AE) under Jamshedpur Parliamentary Constituency in Jharkhand (2019)

| Number of Polling Station | - Banna | Runner-up - Devendra Nath Singh (BJP) | 3rd - Reyaz Sharif (AIMIM) | 4th - Naresh Kumar Tandiya (IND) | 5th - Shambhu Nath Choudhary (AAP) | NOTA | Other | Total Votes Secured |
|---------------------------------|------------|--|-------------------------------------|--|--|---------|----------|---------------------------|
| 36 | 136 | 394 | 0 | 2 | 7 | 3 | 17 | 559 |
| 37 | 438 | 364 | 2 | 16 | 10 | 5 | 46 | 881 |
| 38 | 201 | 367 | 0 | 3 | 6 | 3 | 16 | 596 |
| 39 | 386 | 419 | 0 | 13 | 20 | 12 | 56 | 906 |
| 40 | 126 | 298 | 0 | 12 | 4 | 16 | 5 | 461 |
| 41 | 175 | 295 | 0 | 18 | 1 | 11 | 11 | 511 |
| 42 | 157 | 254 | 1 | 5 | 4 | 4 | 13 | 438 |
| 43 | 239 | 449 | 1 | 13 | 0 | 9 | 20 | 731 |
| 44 | 244 | 453 | 2 | 10 | 9 | 9 | 28 | 755 |
| 45 | 581 | 210 | 2 | 36 | 5 | 3 | 27 | 864 |
| 46 | 228 | 370 | 1 | 17 | 12 | 4 | 17 | 649 |
| 47 | 227 | 259 | 1 | 6 | 7 | 6 | 34 | 540 |
| 48 | 128 | 188 | 1 | 11 | 7 | 5 | 37 | 377 |
| 49 | 192 | 344 | 1 | 6 | 7 | 23 | 19 | 592 |
| 50 | 154 | 298 | 0 | 5 | 7 | 13 | 14 | 491 |
| 51 | 149 | 200 | 0 | 0 | 3 | 6 | 28 | 386 |
| 52 | 232 | 299 | 0 | 12 | 5 | 9 | 34 | 591 |
| 53 | 235 | 332 | 2 | 7 | 9 | 8 | 24 | 617 |
| 54 | 301 | 366 | 1 | 21 | 3 | 7 | 34 | 733 |
| 55 | 213 | 342 | 0 | 12 | 4 | 20 | 19 | 610 |
| 56 | 197 | 279 | 1 | 6 | 4 | 6 | 28 | 521 |
| 57 | 170 | 367 | 0 | 7 | 17 | 8 | 19 | 588 |
| 58 | 198 | 324 | 0 | 7 | 5 | 11 | 18 | 563 |
| 59 | 306 | 427 | 0 | 16 | 6 | 13 | 50 | 819 |
| 60 | 389 | 386 | | 13 | 5 | 9 | 16 | 818 |
| 61 62 | 239 | 247 278 | 1 5 | 4 | 6 | 10 | 21 | 520 |
| 63 | 211 401 | 306 | 0 | 6 7 | 2 | 10 | 20 31 | 532 759 |
| 64 | 245 | 256 | 0 | 5 | 3 | 2 | 11 | 523 |
| 65 | 245 | 199 | 0 | 0 | 2 | 6 | 15 | 433 |
| 66 | 334 | 307 | 0 | 6 | | 10 | 15 | 673 |
| 67 | | 273 | 0 | | 1 | 7 | | 424 |
| | 137 | | 0 | 1 | 1 | | 5 | |
| 68 69 | 134 493 | 200 254 | 1 | 2 7 | 0 | 6 10 | 5 25 | 347 792 |
| 70 | 264 | 254 145 | 0 | 1 | 7 | 6 | 8 | 431 |
| 70 | 264 | 145 | U | 1 | / | 6 | 8 | Contd |

Contd....

Polling Station Level Election Results

Winner, Runner-up and 3rd Party Position & Winning Margin According to Polling Stations in Jamshedpur West Assembly in Assembly Election (AE) under Jamshedpur Parliamentary Constituency in Jharkhand (2019)

| Polling Station Number | Winner Party | Winner Votes (%) | Runner- up Party | Runner- up Votes (%) | Winning Margin Votes (%) | Third Party | Third Party Votes (%) | Other Votes (%) |
|------------------------------|-----------------|------------------------|---------------------|----------------------------|-----------------------------------|----------------|--------------------------------|--------------------|
| 71 | INC | 256 (57.79) | ВЈР | 176 (39.73) | 80 (18.06) | IND (NKT) | 2 (0.45) | 9 (2.03) |
| 72 | INC | 376 (56.2) | ВЈР | 247 (36.92) | 129 (19.28) | AJSUP | 10 (1.49) | 36 (5.38) |
| 73 | INC | 347 (49.08) | ВЈР | 328 (46.39) | 19 (2.69) | AAP | 8 (1.13) | 24 (3.39) |
| 74 | ВЈР | 304 (49.19) | INC | 286 (46.28) | 18 (2.91) | IND (NKT) | 8 (1.29) | 20 (3.24) |
| 75 | INC | 207 (46.73) | ВЈР | 188 (42.44) | 19 (4.29) | AJSUP | 19 (4.29) | 29 (6.55) |
| 76 | INC | 178 (48.11) | ВЈР | 174 (47.03) | 4 (1.08) | AJSUP | 5 (1.35) | 13 (3.51) |
| 77 | ВЈР | 224 (56.42) | INC | 149 (37.53) | 75 (18.89) | IND (NKT) | 8 (2.02) | 16 (4.03) |
| 78 | INC | 212 (52.35) | ВЈР | 146 (36.05) | 66 (16.3) | AJSUP | 31 (7.65) | 16 (3.95) |
| 79 | INC | 279 (53.65) | ВЈР | 227 (43.65) | 52 (10) | IND (NKT) | 3 (0.58) | 11 (2.12) |
| 80 | INC | 331 (49.33) | ВЈР | 302 (45.01) | 29 (4.32) | AJSUP | 13 (1.94) | 25 (3.73) |
| 81 | ВЈР | 327 (46.65) | INC | 325 (46.36) | 2 (0.29) | AJSUP | 11 (1.57) | 38 (5.42) |
| 82 | INC | 288 (53.73) | ВЈР | 213 (39.74) | 75 (13.99) | AJSUP | 22 (4.1) | 13 (2.43) |
| 83 | INC | 229 (50.55) | ВЈР | 203 (44.81) | 26 (5.74) | AAP | 4 (0.88) | 17 (3.75) |
| 84 | INC | 207 (54.47) | ВЈР | 161 (42.37) | 46 (12.1) | AAP | 6 (1.58) | 6 (1.58) |
| 85 | ВЈР | 421 (59.46) | INC | 236 (33.33) | 185 (26.13) | IND (NKT) | 11 (1.55) | 40 (5.65) |
| 86 | ВЈР | 306 (61.57) | INC | 138 (27.77) | 168 (33.8) | AJSUP | 27 (5.43) | 26 (5.23) |
| 87 | ВЈР | 308 (63.51) | INC | 131 (27.01) | 177 (36.5) | AJSUP | 18 (3.71) | 28 (5.77) |
| 88 | ВЈР | 389 (61.07) | INC | 190 (29.83) | 199 (31.24) | IND (NKT) | 22 (3.45) | 36 (5.65) |
| 89 | ВЈР | 391 (56.83) | INC | 215 (31.25) | 176 (25.58) | IND (NKT) | 25 (3.63) | 57 (8.28) |
| 90 | ВЈР | 163 (61.74) | INC | 82 (31.06) | 81 (30.68) | AJSUP | 9 (3.41) | 10 (3.79) |
| 91 | INC | 285 (52.2) | ВЈР | 227 (41.58) | 58 (10.62) | AJSUP | 6 (1.1) | 28 (5.13) |
| 92 | INC | 259 (47.44) | ВЈР | 246 (45.05) | 13 (2.39) | IND (TK) | 11 (2.01) | 30 (5.49) |
| 93 | ВЈР | 188 (60.06) | INC | 115 (36.74) | 73 (23.32) | AJSUP | 3 (0.96) | 7 (2.24) |
| 94 | INC | 400 (66.33) | BJP | 168 (27.86) | 232 (38.47) | AJSUP | 6 (1) | 29 (4.81) |
| 95 | INC | 216 (55.67) | BJP | 149 (38.4) | 67 (17.27) | AJSUP | 4 (1.03) | 19 (4.9) |
| 96 | INC | 361 (57.03) | BJP | 226 (35.7) | 135 (21.33) | AJSUP | 15 (2.37) | 31 (4.9) |
| 97 | INC | 404 (58.81) | ВЈР | 253 (36.83) | 151 (21.98) | AJSUP | 6 (0.87) | 24 (3.49) |
| 98 | INC | 376 (54.89) | BJP | 258 (37.66) | 118 (17.23) | IND (TK) | 12 (1.75) | 39 (5.69) |
| 99 | ВЈР | 215 (47.25) | INC | 214 (47.03) | 1 (0.22) | IND (NKT) | 5 (1.1) | 21 (4.62) |
| 100 | ВЈР | 236 (52.1) | INC | 193 (42.6) | 43 (9.5) | AJSUP | 6 (1.32) | 18 (3.97) |
| 101 | INC | 299 (55.47) | ВЈР | 209 (38.78) | 90 (16.69) | AJSUP | 15 (2.78) | 16 (2.97) |
| 102 | INC | 390 (49.49) | ВЈР | 353 (44.8) | 37 (4.69) | AJSUP | 9 (1.14) | 36 (4.57) |
| 103 | INC | 251 (54.57) | ВЈР | 177 (38.48) | 74 (16.09) | AJSUP | 13 (2.83) | 19 (4.13) |
| 104 | ВЈР | 216 (52.05) | INC | 181 (43.61) | 35 (8.44) | IND (NKT) | 8 (1.93) | 10 (2.41) |
| 105 | ВЈР | 189 (52.5) | INC | 125 (34.72) | 64 (17.78) | IND (NKT) | 16 (4.44) | 30 (8.33) |

Contd....



DISCLAIMER

The Terms of Use and Disclaimer of Datanet India Private Limited (hereinafter referred to as "Datanet") for use of this analysis report of **Jamshedpur West Assembly Constituency (Jamshedpur West Vidhan Sabha)**:-

- Assembly Factbook™ is a Registered Trade Mark owned by Datanet.
- 2. All the maps are sketched and graphical representation only and have not been drawn to the scale and also not to represent the actual geographical area or boundary of the unit.
- 3. The data for the aforesaid analysis is based on authentic sources and has been culled from the various publications of Census, CSO and NSSO for district and block level data, various central and state government departments, Central & State Elections Commissions and the concerned Returning Officers' releases, Electoral Rolls, Election results and allied publications, internal assessment, surveys, estimates and analysis. Therefore, certain adjustment of data at micro level may have been done to arrive closer to the macro data.
- 4. Data have been provided on an "As Is" and "As AVAILABLE" basis
- 5. The colours shown in the maps or diagram and charts of a particular party, alliance or AC are indicative and do not represent them.
- 6. This publication which includes maps, sheets, graphs and data would be the property under copyright of Datanet only. The user may use these for its internal study, analysis and research purposes. It's public display, re-selling or any commercial uses by the user are not allowed.
- 7. Datanet has taken due care and caution in compilation and processing of data and allied information, but does not guarantee the accuracy, adequacy or completeness of any information/analysis and will be not responsible for any errors or omissions or for the results obtained from the use of such information/analysis.
- 8. All the contents for the publication have been culled from various authentic sources and Datanet reasonably believes such sources to be reliable, but does not make any representations, express or implied as to the accuracy or fitness of use of such information. The information or contents of the information/analysis do not constitute advice and should not be relied upon in making (or refraining from making) any decision. Any reliance placed upon the information provided by Datanet is the sole responsibility and strictly at the user's risk.
- 9. In no event will Datanet be liable for any damages (including, without limitation, damages for loss of business projects, or loss of profits) arising in contract, tort or otherwise from the use of or inability to use any of its contents, or from any action taken (or refrained from being taken) as a result of using the analysis or any of its contents. Datanet its directors, owners, editors, officials, employees, distributor and agents or any associate will not be liable for any errors in the information contained or any consequences arising from the use of the contents of the provided information/analysis.
- 10. If any provision of these terms and conditions is held invalid or illegal or unenforceable for any reason by any court of competent jurisdiction, such provision shall be severed and the remainder of provisions of the terms and conditions shall continue in full force and effect as if the Term of Use had been executed with the invalid, illegal or unenforceable provision eliminated.
- 11. If there are any discrepancies in the information provided, please bring it to attention of Datanet for suitable rectification measures.

Buy Online This Complete Book At

Datanet India eBooks Store

www.indiastatpublications.com

or go directly at

http://www.indiastatpublications.com/
Assembly_factbook/Jharkhand/Jamshedpur/
Jamshedpur_West

indiastatelections

