

Karnataka Assembly Factbook[™]

Pulakeshinagar Assembly Constituency



Key Electoral Data of Pulakeshinagar Assembly Constituency (Vidhan Sabha)

(i) indiastat publications

Karnataka Assembly Factbook[™] Pulakeshinagar Assembly Constituency



Pulakeshinagar Vidhan Sabha

Editor & Director

Dr. R.K. Thukral

Research Editor

Dr. Shafeeq Rahman

Compiled, Researched and Published by

Datanet India Pvt. Ltd.

D-100, 1st Floor, Okhla Industrial Area, Phase-I, New Delhi- 110020. Ph.: 91-11- 43580781-84 Email : support@indiastatpublications.com Website : www.indiastatelections.com

Online Book Store :

www.indiastatpublications.com

Report No. : AFB/KA-159-0125

ISBN: 978-93-5763-953-8

First Edition : January, 2018

Eighth Updated Edition : January, 2025

Price : Rs.11500/-

US\$ 310

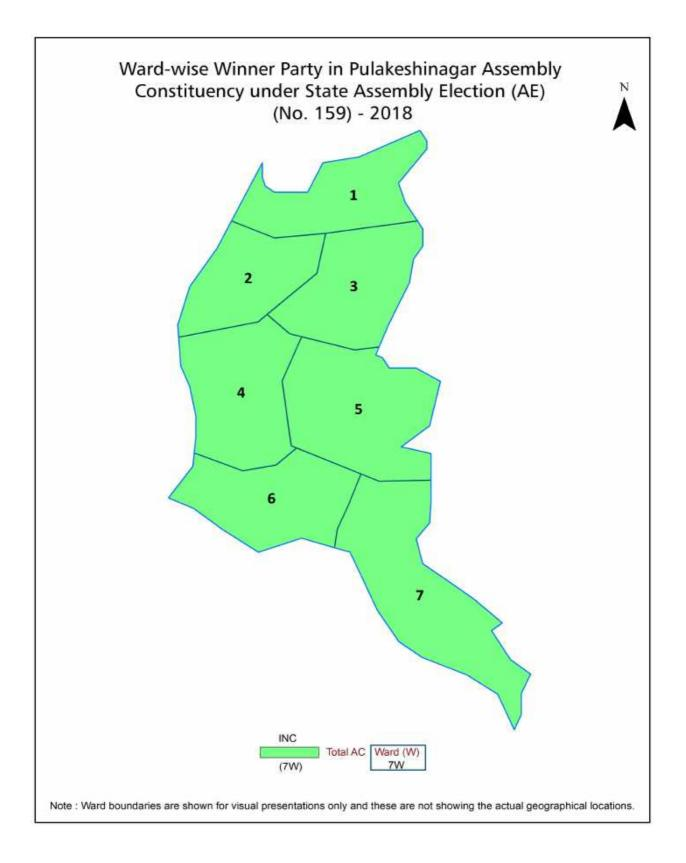
© Datanet India Pvt. Ltd.

All rights reserved. No part of this book may be reproduced, stored in a retrieval system or transmitted in any form or by any means, mechanical photocopying, photographing, scanning, recording or otherwise without the prior written permission of the publisher. Please refer to Disclaimer at page no. 170 for the use of this publication.

Printed in India

No.	Particulars	Page No.
1	Introduction Assembly Constituency - (Vidhan Sabha) at a Glance Features of Assembly as per Delimitation Commission of India (2008)	1-2
2	Location and Political Maps Location Map Boundaries of Assembly Constituency - (Vidhan Sabha) in District Boundaries of Assembly Constituency under Parliamentary Constituency - (Lok Sabha) Ward-wise Winner Parties- 2024, 2023, 2019, 2018, 2014, 2013 and 2009	3-11
3	Administrative Setup (2011) District Sub-district Towns Villages Inhabited Villages Uninhabited Villages Village Panchayat Intermediate Panchayat	12
4	Demographics (2011) Population Households Rural/Urban Population Ward by Population Size Sex Ratio (Total & 0-6 Years) Religious Population Social Population Literacy Rate	13-14
5	Electoral Features Important Dates of Last Elections Held Electors by Gender Service Electors Voters Voters Turnout Polling Stations & Average Number of Electors per Polling Station Electors by Age Group Present Elected Representatives	15-20
6	Historical Summary Election Results Vote Share of Major Parties Winning Margin (Number & Percentage) Polarity of Parties Summary Result of Assembly Segment of Parliamentary Elections 2024, 2019, 2014 and 2009 Summary Result of Assembly Elections 2023, 2018, 2013 and 2008	21-31
7	Polling Station Level Election Results Name and Number of Polling Station 2024, 2023, 2019, 2018, 2014, 2013 and 2009 Polling Station-wise Electors, Voters & Voters Turnout 2024, 2023, 2019, 2018, 2014, 2013 and 2009 Polling Station wise Elections Results 2024, 2023, 2019, 2018, 2014, 2013 and 2009	32-165
8	Share of Assembly Constituency Share of Assembly Constituency - (Vidhan Sabha) in State, District and Parliamentary Constituency - (Lok Sabha)	166
9	Abbreviation & Sources	168-169
10	Disclaimer	170

Location & Political Map





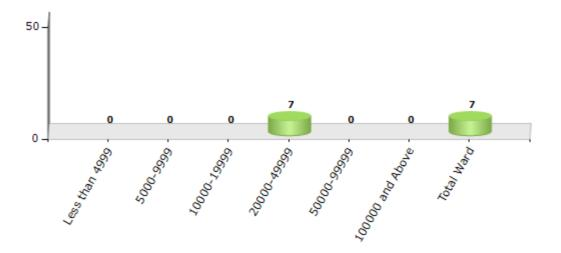


Demographics

Number of Ward by Population Size - 2011

Less than	5000-9999	10000-	20000-	50000-	100000 and	Total
4999		19999	49999	99999	Above	Ward
0	0	0	7	0	0	7





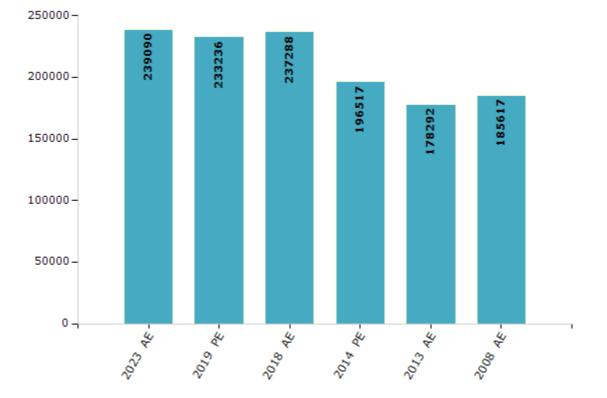


Electoral Features

Electors by Male & Female

Year	Male	Female	Others	Total	Year	Male	Female	Others	Total
2023 AE	120330	118722	38	239090	1999 AE	-	-	-	-
2019 PE	118483	114717	36	233236	1994 AE	-	-	-	-
2018 AE	121015	116235	38	237288	1989 AE	-	-	-	-
2014 PE	100028	96464	25	196517	1985 AE	-	-	-	-
2013 AE	90392	87880	20	178292	1983 AE	-	-	-	-
2009 PE	-	-	-	-	1978 AE	-	-	-	-
2008 AE	94124	91493	-	185617	1972 AE	-	-	-	-
2004 PE	-	-	-	-	1967 AE	-	-	-	-
2004 AE	-	-	-	-	1962 AE	-	-	-	-
1999 PE	-	-	-	-	1957 AE	-	-	-	-

Number of Electors



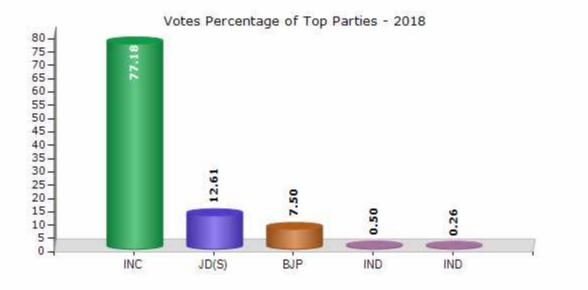
Note : AE : Assembly Election, PE : Assembly Segment of Parliamentary Election



Historical Summary Election Results

Summary Result of Assembly Election - 2018

Candidate Name	Party	Votes	Votes %
R. Akhanda Srinivasamurthy	INC	97574	77.18
B. Prasannakumar	JD(S)	15948	12.61
Susheela Devaraj	BJP	9479	7.5
D.Anbarasan	IND	636	0.5
Priya	IND	324	0.26
Siddagangaiah.R (Siddu)	AAP	301	0.24
Raghuraman.G	RPI(A)	160	0.13
Аууарра .К	IND	134	0.11
Srikanth Seetharam	AIMEP	108	0.09
Shivakumar	FCI	103	0.08
Sunstar D. Jayaram	GAAP	102	0.08
Gunalan. M	IND	92	0.07
M. Lokesh	RMVP	69	0.05
	NOTA	1402	1.11





Polling Station Level Election Results

Number and Name of Polling Stations (PS) (2023)

Number of Polling Stations	Name of Polling Stations
1	Al Burooj International School Kaveri Nagar, Room No 1
2	Al Burooj International School Kaveri Nagar, Room No 2
3	Al Burooj International School Kaveri Nagar, Room No 3
4	Al Burooj International School Kaveri Nagar, Room No 4
5	Pms Public School, Room No 1
6	Pms Public School, Room No-2
7	Govt Kannada Lower Primary School, Shampur Room No-1
8	Govt Kannada Lower Primary School, Shampur Room No-2
9	Bruhat Bangalore Mahanagara Palike Revenue Dept, Room No-1
10	Bruhat Bengalore Mahanagara Palike Revenue Dept., Room No-1
11	Mother Teresa Memorial Nursery, Primary & High School, Room No-1
12	Mother Teresa Memorial Nursery, Primary & High School, Room No-2
13	Bruhat Bengalore Mahanagara Palike Revenue Dept., Room No-2
14	Bruhat Bengalore Mahanagara Palike Engineer Dept, Room No-1
15	Poorna Smrithi Public School & Pu College, Room No - 1
16	Poorna Smrithi Public School & Pu College, Room No - 2
17	Lal Bahadur Shastri Government First Grade College, Dinnur Main Road, Room No.1
18	Govt.Pwd Quarters Aee Office, Room No-1
19	Govt.Pwd Quarters Aee Office, Room No-2
20	Lal Bahadur Shastri Govt. First Grade College, Room No 2
21	Lal Bahadur Shastri Govt First Grade College, Dinnur Main Road K B Sandra, R T Nagar Room No 3

Number of Polling Stations	Name of Polling Stations
22	Lal Bahadur Shastri Govt First Grade College, Dinnur Main Road K B Sandra, R T Nagar Room No 4
23	Lal Bahadur Shastri Govt First Grade College, Dinnur Main Road K B Sandra, R T Nagar Room No 5
24	Lal Bahadur Shastri Govt First Grade College, Dinnur Main Road K B Sandra, R T Nagar Room No 6
25	Office Of The Junior Engineer(Civil)Postal Staff Quarters, K.B.Sandra, Room No.1
26	Bharat Sanchar Nigam Limited, Customer Service Centre, Room No 1
27	Womens Training Centre, Siddartha Layout, Bangalore-560032, Room No 1
28	Anganwadi Kendra, Siddartha Layout 560032
29	Poorna Smruthi Public School, Room No - 1
30	Poorna Smruthi Public School, Room No - 2
31	Grace Internataional School, Room No 1
32	Grace Internataional School, Room No 2
33	Huda National School & P U College N P Road K B Sandra Room No.1
34	Government High School, Room No 1
35	Government High School, Room No 2
36	Government High School, Room No 3
37	Bangalore-One, Kavalbyrasandra, Room No 1
38	B.B.M.P Ward Office Ward No 47, Kavalbyrasandra,Bangalore Room No 1
39	Bruhath Bangalore Mahanagara Palike, Ward No. 47, Devarajeevanahalli,Kaval Byrasandra Bangalore-560032, Room No. 1
40	St. Mariam Public Primary & High School, Room No. 1
41	St. Mariam Public Primary & High School, Room No. 2
42	Delite English Nursery Primary & High School Room No. 1

Contd....

Polling Station Level Election Results

Polling Station-wise Votes Secured by Overall Top Five Parties in Pulakeshinagar Assembly in Assembly Election (AE) under Bangalore North Parliamentary Constituency in Karnataka (2023)

Number of Polling Station	Winner - A C Srinivasa (INC)	Runner-up - Akanda Srinivasa Murthy R (BSP)	3rd - A Murali (BJP)	4th - B R Bhaskar Prasad (SDPI)	5th - Anuradha V (JD(S))	ΝΟΤΑ	Other	Total Votes Secured
36	117	199	83	2	7	3	6	417
37	169	106	93	6	2	11	4	391
38	253	155	47	2	3	4	5	469
39	215	146	92	4	6	4	8	475
40	254	64	12	13	3	1	2	349
41	464	40	9	24	1	0	0	538
42	511	128	26	31	2	6	7	711
43	471	209	40	17	8	5	15	765
44	640	12	3	26	3	2	2	688
45	439	188	32	11	4	3	11	688
46	638	44	5	18	2	1	5	713
47	712	21	7	28	1	1	2	772
48	354	18	17	17	4	2	5	417
49	438	112	10	44	5	5	15	629
50	319	77	2	21	1	0	12	432
51	357	292	40	25	9	10	6	739
52	214	478	44	3	16	12	18	785
53	168	168	19	14	2	9	11	391
54	188	205	15	3	7	3	11	432
55	289	322	25	7	8	7	11	669
56	313	123	55	24	6	8	11	540
57	301	84	76	7	2	4	9	483
58	280	63	71	25	3	8	6	456
59	414	92	65	27	3	2	14	617
60	246	129	89	4	7	11	9	495
61	186	47	124	2	2	11	3	375
62	371	49	122	10	2	9	5	568
63	482	50	99	8	5	5	15	664
64	497	296	66	6	5	16	4	890
65	468	187	44	10	7	3	8	727
66	337	224	33	9	4	7	3	617
67	586	98	13	18	1	3	9	728
68	504	107	22	18	4	9	7	671
69	237	132	26	17	4	6	6	428
70	259	156	39	13	2	4	3	476

Contd....



Polling Station Level Election Results

Winner, Runner-up and 3rd Party Position & Winning Margin According to Polling Stations in Pulakeshinagar Assembly in Assembly Election (AE) under Bangalore North Parliamentary Constituency in Karnataka (2023)

Polling Station Number	Winner Party	Winner Votes (%)	Runner- up Party	Runner- up Votes (%)	Winning Margin Votes (%)	Third Party	Third Party Votes (%)	Other Votes (%)
71	INC	541 (84.01)	BSP	51 (7.92)	490 (76.09)	SDPI	26 (4.04)	26 (4.04)
72	INC	704 (85.23)	BSP	74 (8.96)	630 (76.27)	SDPI	29 (3.51)	19 (2.3)
73	INC	292 (77.87)	BSP	43 (11.47)	249 (66.4)	BJP	24 (6.4)	16 (4.27)
74	INC	544 (84.47)	BSP	59 (9.16)	485 (75.31)	SDPI	22 (3.42)	19 (2.95)
75	INC	617 (78.1)	BSP	109 (13.8)	508 (64.3)	BJP	34 (4.3)	30 (3.8)
76	INC	598 (77.16)	BSP	106 (13.68)	492 (63.48)	BJP	34 (4.39)	37 (4.77)
77	INC	609 (89.43)	SDPI	33 (4.85)	576 (84.58)	BSP	23 (3.38)	16 (2.35)
78	INC	632 (90.67)	BSP	26 (3.73)	606 (86.94)	SDPI	20 (2.87)	19 (2.73)
79	INC	650 (91.55)	BSP	30 (4.23)	620 (87.32)	SDPI	18 (2.54)	12 (1.69)
80	INC	553 (87.36)	BSP	36 (5.69)	517 (81.67)	SDPI	25 (3.95)	19 (3)
81	INC	632 (88.27)	BSP	46 (6.42)	586 (81.85)	SDPI	27 (3.77)	11 (1.54)
82	INC	412 (89.57)	BSP	24 (5.22)	388 (84.35)	SDPI	16 (3.48)	8 (1.74)
83	INC	425 (63.91)	BSP	184 (27.67)	241 (36.24)	SDPI	25 (3.76)	31 (4.66)
84	INC	458 (62.23)	BSP	206 (27.99)	252 (34.24)	BJP	28 (3.8)	44 (5.98)
85	INC	602 (85.39)	BSP	52 (7.38)	550 (78.01)	SDPI	31 (4.4)	20 (2.84)
86	INC	533 (78.85)	SDPI	69 (10.21)	464 (68.64)	BSP	52 (7.69)	22 (3.25)
87	INC	633 (80.95)	BSP	71 (9.08)	562 (71.87)	SDPI	60 (7.67)	18 (2.3)
88	INC	388 (82.2)	BSP	39 (8.26)	349 (73.94)	SDPI	35 (7.42)	10 (2.12)
89	INC	603 (82.94)	BSP	53 (7.29)	550 (75.65)	SDPI	45 (6.19)	26 (3.58)
90	INC	536 (80.84)	BSP	51 (7.69)	485 (73.15)	SDPI	35 (5.28)	41 (6.18)
91	INC	271 (53.77)	BSP	177 (35.12)	94 (18.65)	SDPI	23 (4.56)	33 (6.55)
92	INC	383 (67.08)	BSP	127 (22.24)	256 (44.84)	SDPI	30 (5.25)	31 (5.43)
93	INC	444 (68.94)	BSP	98 (15.22)	346 (53.72)	SDPI	56 (8.7)	46 (7.14)
94	INC	531 (81.69)	SDPI	73 (11.23)	458 (70.46)	BSP	27 (4.15)	19 (2.92)
95	INC	360 (69.9)	BSP	96 (18.64)	264 (51.26)	SDPI	28 (5.44)	31 (6.02)
96	INC	338 (79.53)	BSP	49 (11.53)	289 (68)	SDPI	24 (5.65)	14 (3.29)
97	INC	499 (76.89)	BSP	83 (12.79)	416 (64.1)	SDPI	39 (6.01)	28 (4.31)
98	INC	560 (78.98)	BSP	74 (10.44)	486 (68.54)	SDPI	55 (7.76)	20 (2.82)
99	INC	424 (80.15)	BSP	53 (10.02)	371 (70.13)	SDPI	39 (7.37)	13 (2.46)
100	INC	492 (75.93)	BSP	71 (10.96)	421 (64.97)	SDPI	47 (7.25)	38 (5.86)
101	INC	634 (80.46)	SDPI	91 (11.55)	543 (68.91)	BSP	42 (5.33)	21 (2.66)
102	INC	720 (84.11)	BSP	69 (8.06)	651 (76.05)	SDPI	45 (5.26)	22 (2.57)
103	INC	365 (51.85)	BSP	244 (34.66)	121 (17.19)	BJP	36 (5.11)	59 (8.38)
104	INC	273 (59.22)	BSP	133 (28.85)	140 (30.37)	BJP	26 (5.64)	29 (6.29)
105	INC	359 (47.68)	BSP	301 (39.97)	58 (7.71)	BJP	49 (6.51)	44 (5.84)

Contd....





DISCLAIMER

The Terms of Use and Disclaimer of Datanet India Private Limited (hereinafter referred to as "Datanet") for use of this analysis report of **Pulakeshinagar Assembly Constituency (Pulakeshinagar Vidhan Sabha)** :-

- 1. **Assembly Factbook**[™] is a Registered Trade Mark owned by Datanet.
- 2. All the maps are sketched and graphical representation only and have not been drawn to the scale and also not to represent the actual geographical area or boundary of the unit.
- 3. The data for the aforesaid analysis is based on authentic sources and has been culled from the various publications of Census, CSO and NSSO for district and block level data, various central and state government departments, Central & State Elections Commissions and the concerned Returning Officers' releases, Electoral Rolls, Election results and allied publications, internal assessment, surveys, estimates and analysis. Therefore, certain adjustment of data at micro level may have been done to arrive closer to the macro data.
- 4. Data have been provided on an "As Is" and "As AVAILABLE" basis
- 5. The colours shown in the maps or diagram and charts of a particular party, alliance or AC are indicative and do not represent them.
- 6. This publication which includes maps, sheets, graphs and data would be the property under copyright of Datanet only. The user may use these for its internal study, analysis and research purposes. It's public display, re-selling or any commercial uses by the user are not allowed.
- 7. Datanet has taken due care and caution in compilation and processing of data and allied information, but does not guarantee the accuracy, adequacy or completeness of any information/analysis and will be not responsible for any errors or omissions or for the results obtained from the use of such information/analysis.
- 8. All the contents for the publication have been culled from various authentic sources and Datanet reasonably believes such sources to be reliable, but does not make any representations, express or implied as to the accuracy or fitness of use of such information. The information or contents of the information/analysis do not constitute advice and should not be relied upon in making (or refraining from making) any decision. Any reliance placed upon the information provided by Datanet is the sole responsibility and strictly at the user's risk.
- 9. In no event will Datanet be liable for any damages (including, without limitation, damages for loss of business projects, or loss of profits) arising in contract, tort or otherwise from the use of or inability to use any of its contents, or from any action taken (or refrained from being taken) as a result of using the analysis or any of its contents. Datanet its directors, owners, editors, officials, employees, distributor and agents or any associate will not be liable for any errors in the information contained or any consequences arising from the use of the contents of the provided information/analysis.
- 10. If any provision of these terms and conditions is held invalid or illegal or unenforceable for any reason by any court of competent jurisdiction, such provision shall be severed and the remainder of provisions of the terms and conditions shall continue in full force and effect as if the Term of Use had been executed with the invalid, illegal or unenforceable provision eliminated.
- 11. If there are any discrepancies in the information provided, please bring it to attention of Datanet for suitable rectification measures.

Buy Online This Complete Book At

Datanet India eBooks Store

www.indiastatpublications.com

or go directly at

http://www.indiastatpublications.com/ Assembly_factbook/Karnataka/Bangalore_North/ Pulakeshinagar

indiastatelections

