

Karnataka

Assembly Factbook™

Shimoga Assembly Constituency



Key Electoral Data of Shimoga Assembly Constituency (Vidhan Sabha)



Karnataka Assembly Factbook[™]

Shimoga Assembly Constituency



Shimoga Vidhan Sabha

Editor & Director

Dr. R.K. Thukral

Research Editor

Dr. Shafeeq Rahman

Compiled, Researched and Published by

Datanet India Pvt. Ltd.

D-100, 1st Floor, Okhla Industrial Area, Phase-I, New Delhi- 110020.

Ph.: 91-11- 43580781-84

Email: support@indiastatpublications.com Website: http://www.indiastatelections.com

Online Book Store:

www.indiastatpublications.com

Report No.: AFB/KA-113-0125

ISBN: 978-93-5802-230-8

First Edition: January, 2018

Eighth Updated Edition: January, 2025

Price: Rs.11500/-

US\$ 310

© Datanet India Pvt. Ltd.

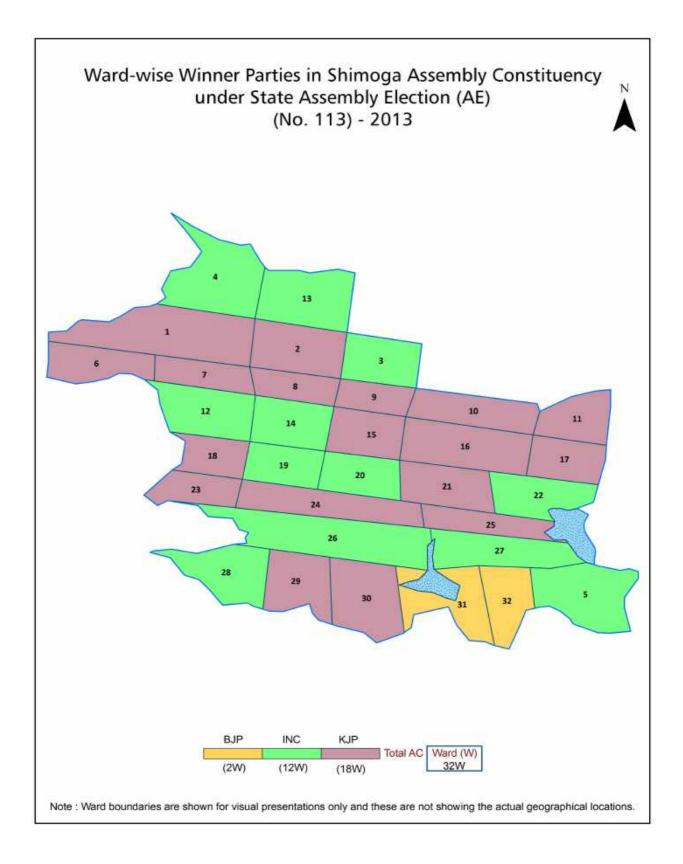
All rights reserved. No part of this book may be reproduced, stored in a retrieval system or transmitted in any form or by any means, mechanical photocopying, photographing, scanning, recording or otherwise without the prior written permission of the publisher. Please refer to Disclaimer at page no. 209 for the use of this publication.

Printed in India

Contents

No.	Particulars	Page No.				
1	Introduction Assembly Constituency - (Vidhan Sabha) at a Glance Features of Assembly as per Delimitation Commission of India (2008)	1-2				
2	Location and Political Maps Location Map Boundaries of Assembly Constituency - (Vidhan Sabha) in District Boundaries of Assembly Constituency under Parliamentary Constituency - (Lok Sabha) Ward-wise Winner Parties- 2024, 2023, 2019, 2018, 2014, 2013 and 2009					
3	Administrative Setup (2011) District Sub-district Towns Villages Inhabited Villages Uninhabited Villages Village Panchayat Intermediate Panchayat	12				
4	Demographics (2011) Population Households Rural/Urban Population Ward by Population Size Sex Ratio (Total & 0-6 Years) Religious Population Social Population Literacy Rate	13-14				
5	Electoral Features Important Dates of Last Elections Held Electors by Gender Service Electors Voters Voters Turnout Polling Stations & Average Number of Electors per Polling Station Electors by Age Group Present Elected Representatives	15-20				
6	Historical Summary Election Results Vote Share of Major Parties Winning Margin (Number & Percentage) Polarity of Parties Summary Result of Assembly Segment of Parliamentary Elections 2024, 2019, 2014, 2009, 2004 and 1999 Summary Result of Assembly Elections 2023, 2018, 2013, 2008, 2004, 1999, 1994, 1989, 1985, 1983, 1978, 1972, 1967, 1962 and 1957	21-44				
7	Polling Station Level Election Results Name and Number of Polling Station 2024, 2023, 2019, 2018, 2014, 2013 and 2009 Polling Station-wise Electors, Voters & Voters Turnout 2024, 2023, 2019, 2018, 2014, 2013 and 2009 Polling Station wise Elections Results 2024, 2023, 2019, 2018, 2014, 2013 and 2009	45-203				
8	Share of Assembly Constituency Share of Assembly Constituency - (Vidhan Sabha) in State, District and Parliamentary Constituency - (Lok Sabha)	204				
9	Abbreviation & Sources	207-208				
10	Disclaimer	209				

Location & Political Map

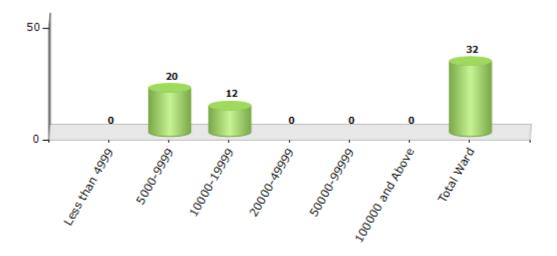


Demographics

Number of Ward by Population Size - 2011

Less than	5000-9999	10000-	20000-	50000-	100000 and	Total
4999		19999	49999	99999	Above	Ward
0	20	12	0	0	0	32

Number of Ward by Population Size - 2011



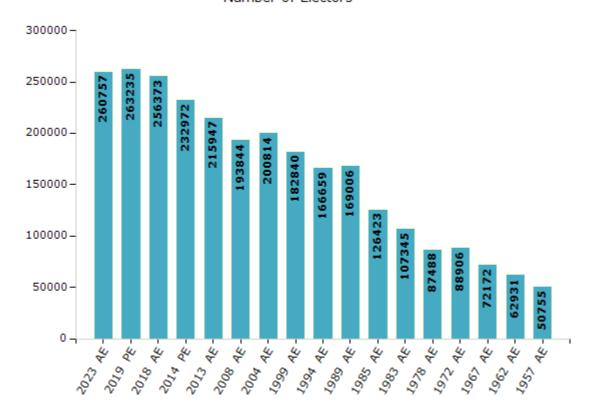
Electoral Features

Electors by Male & Female

Year	Male	Female	Others	Total
2023 AE	127490	133253	14	260757
2019 PE	129635	133580	20	263235
2018 AE	126761	129592	20	256373
2014 PE	116454	116501	17	232972
2013 AE	108067	107870	10	215947
2009 PE	-	-	-	-
2008 AE	98538	95306	-	193844
2004 PE	-	-	-	-
2004 AE	102725	98089	-	200814
1999 PE	-	-	-	-

Year	Male	Female	Others	Total
1999 AE	94081	88759	-	182840
1994 AE	86842	79817	-	166659
1989 AE	89054	79952	-	169006
1985 AE	66224	60199	-	126423
1983 AE	55620	51725	-	107345
1978 AE	46096	41392	-	87488
1972 AE	46670	42236	-	88906
1967 AE	-	-	-	72172
1962 AE	-	-	-	62931
1957 AE	-	-	-	50755

Number of Electors



Note: AE: Assembly Election, PE: Assembly Segment of Parliamentary Election



Historical Summary Election Results

Summary Result of Assembly Election - 2018

Candidate Name	Party	Votes	Votes %
K.S. Eshwarappa	ВЈР	104027	60.36
K.B. Prasanna Kumar	INC	57920	33.61
H.N. Niranjan	JD(S)	5796	3.36
Ravikishan	IND	671	0.39
A.Yaseen Mubarak	IND	598	0.35
G.Narasimhamurthy (Babanna)	IND	572	0.33
Mohammed Yusuf Khan	AIMEP	397	0.23
Shafinaz Begam	IND	327	0.19
Dr.Narendra P.L.	IND	195	0.11
Go.Ramesh Gowda	JANSAMAP	152	0.09
S Vasantha Kumar	IND	120	0.07
Noor Ahmed N.	IND	118	0.07
B.S.Srinath (Chinny)	IND	112	0.06
M.Ramesh	RPSN	101	0.06
B.Channabasappa	IND	77	0.04
Chandrashekhar H.G.	IND	73	0.04
Surekha.P.V.	PBI	67	0.04
Khaja Gareebun Nawab M	IND	59	0.03
M.Samiulla	NAC	52	0.03
Ashok Dodda Thalavar	IND	45	0.03
	NOTA	875	0.51

Polling Station Level Election Results

Number and Name of Polling Stations (PS) (2023)

Number of Polling Stations	Name of Polling Stations	Number of Polling Stations	Name of Polling Stations
1	Government Senior Primary School, Room No.1 Navule (Left Side)	21	Government Higher Primary School, Room No. 2, Bommanakatte
2	Government Senior Primary School, Navule, Room No.2 (Left Side)	22	Government Higher Primary School, Room No. 3, Bommanakatte
3	Oxford English School, Basaveshwar Nagar, Shimoga.	23	Government Senior Primary School, Head Teacher'S Room, Bommanakatte
4	Government Higher Primary School, Navule (Right Side)	24	Sri Ramakrishna Vidyalaya, Old Bommanakatte, Shimoga, Room No.1
5	Oxford English School, Basaveshwar Nagar, Shimoga	25	Government Junior Primary School, A Block, Bommanakatte, Shimoga
5A	Oxford English School, Basaveshwar Nagar, Shimoga	26	Government Junior Primary School, A Block, Bommanakatte, Shimoga
6	A.E.S. Convent, Room No. 01, Ashwat Nagar	27	Government Urdu Senior Primary School, Room No.1, (Right Side) Sominakoppa
7	A.E.S. Convent, Room No.02, Ashwat Nagar	28	Government Urdu Senior Primary School, Room No.2, (Right Side) Sominakoppa
8	Government Higher Primary School (Central), Room No- 1, Navule, Shimoga.	29	Global Senior Primary And English High School, Room No.1, Kanaka Nagar, Shimoga
9	Government Senior Primary School, Room No.2, Navule (Central Part)	30	Global Senior Primary & English High School, Room No.2, Kanaka Nagar, Shimoga
10	Government Kannada Senior Primary School, Room No-1, Shantinagar (Left), Shimoga	31	Government Urdu Senior Primary School, Room No. 1, (Left Side) Sominakoppa
11	Government Kannada Senior Primary School, Room No.2, Shantinagar (Right Side)	32	Government Urdu Senior Primary School, Room No. 2, (Left Side) Sominakoppa
12	Government Kannada Senior Primary School, Room No. 1, Shantinagar (Left Side)	33	Netaji High School, Room No.1, Vinobagar, Shimoga
13	Government Kannada Senior Primary School, Room No. 2, Shantinagar (Left Side)	34	Netaji High School, Room No.2, Vinobagar, Shimoga
14	Government Urdu Higher Primary School, Room No. 1, Shantinagar	35	M.E.S Quanent Higher Primary School, Vinobanagar, Room No. 2, Shimoga
15	Government Urdu Higher Primary School, Room No. 2, Shantinagar	36	M.E.S Quanent Higher Primary School, Vinobanagar, Room No. 3, Shimoga
16	Government Junior Primary School, Tevere Chatnahalli	37	Chetana Senior Primary School, Room No.1, Vinobagar, Shimoga
17	Government Junior Primary School, Mallikarjuna Nagar (Majare) Shantinagar	38	Chetana Senior Primary School, Room No.2, Vinobagar, Shimoga
18	Government Junior Primary School, Mallikarjuna Nagar (Majare) Shantinagar	39	Netaji High School, Room No-3, Vinobagar, Shimoga
19	Vanitha Vidyalaya High School, Kirtinagar	40	Vikas Vidya Institute, Junior Primary School, Vinobagar, Shimoga
20	Government Higher Primary School, Room No. 1, Bommanakatte	41	Karnataka Institute Of Co-Operative Management, Room No.1, Vinobagara, Shimoga

Contd....



Polling Station Level Election Results

Polling Station-wise Votes Secured by Overall Top Five Parties in Shimoga Assembly in Assembly Election (AE) under Shimoga Parliamentary Constituency in Karnataka (2023)

35 501 132 24 13 1 10 1 36 298 88 15 12 3 3 0 37 525 106 25 10 6 6 1 38 445 125 38 11 1 7 5 39 550 151 27 23 6 11 4 40 459 165 58 9 1 6 2 41 443 96 33 10 3 9 1 42 357 81 25 12 2 6 1	682 419 679 632 772 700 595 484 796 660 526
37 525 106 25 10 6 6 1 38 445 125 38 11 1 7 5 39 550 151 27 23 6 11 4 40 459 165 58 9 1 6 2 41 443 96 33 10 3 9 1 42 357 81 25 12 2 6 1	679 632 772 700 595 484 796 660
38 445 125 38 11 1 7 5 39 550 151 27 23 6 11 4 40 459 165 58 9 1 6 2 41 443 96 33 10 3 9 1 42 357 81 25 12 2 6 1	632 772 700 595 484 796 660
39 550 151 27 23 6 11 4 40 459 165 58 9 1 6 2 41 443 96 33 10 3 9 1 42 357 81 25 12 2 6 1	772 700 595 484 796 660
40 459 165 58 9 1 6 2 41 443 96 33 10 3 9 1 42 357 81 25 12 2 6 1	700 595 484 796 660
41 443 96 33 10 3 9 1 42 357 81 25 12 2 6 1	595 484 796 660
42 357 81 25 12 2 6 1	484 796 660
	796 660
	660
43 585 151 37 7 3 9 4	
44 486 119 36 7 3 7 2	526
45 361 121 20 9 2 10 3	
46 536 153 40 18 4 5 8	764
47 370 83 35 14 5 5 4	516
48 448 99 36 23 5 6 1	618
49 326 97 22 8 3 5 2	463
50 235 112 19 5 5 2 0	378
51 220 66 19 3 1 4 3	316
52 637 80 30 8 5 10 4	774
53 249 41 19 1 2 2 1	315
54 158 611 35 8 3 6	824
55 211 113 14 3 2 4 3	350
56 203 116 19 14 1 0 2	355
57 248 282 23 9 1 2 3	568
58 266 295 16 4 6 2 4	593
59 275 91 9 3 1 6 0	385
60 215 136 13 3 1 3 7	378
61 360 191 16 3 4 3 2	579
62 212 208 15 1 0 2 2	440
63 193 343 61 9 6 3 4	619
64 169 313 36 4 3 1 3	529
65 111 297 19 9 5 6 30	477
66 165 329 14 5 1 4 2	520
67 174 207 12 3 1 2 1	400
68 288 81 14 8 0 2 2	395
69 345 146 17 6 4 8 0	526

Contd....



Polling Station Level Election Results

Winner, Runner-up and 3rd Party Position & Winning Margin According to Polling Stations in Shimoga Assembly in Assembly Election (AE) under Shimoga Parliamentary Constituency in Karnataka (2023)

70 BJP 358 (50.35) INC 289 (40.65) 69 (9.7) JD(S) 31 (4.36) 71 BJP 386 (80.75) INC 68 (14.23) 318 (66.52) JD(S) 13 (2.72) 72 BJP 297 (67.81) INC 125 (28.54) 172 (39.27) JD(S) 7 (1.62) 73 BJP 479 (70.96) INC 148 (21.93) 331 (49.03) JD(S) 30 (4.44) 74 BJP 482 (68.27) INC 161 (22.8) 321 (45.47) JD(S) 44 (6.23) 75 BJP 357 (70) INC 99 (19.41) 258 (50.59) JD(S) 37 (7.25) 76 BJP 278 (64.5) INC 108 (25.06) 170 (39.44) JD(S) 32 (7.42) 77 BJP 314 (60.15) INC 135 (25.86) 179 (34.29) JD(S) 39 (7.47) 78 BJP 474 (64.58) INC 179 (24.39) 295 (40.19) JD(S) 45 (6.13) 79 BJP 408 (64.35) IN	Other Votes (%)
72 BJP 297 (67.81) INC 125 (28.54) 172 (39.27) JD(S) 7 (1.6 73 BJP 479 (70.96) INC 148 (21.93) 331 (49.03) JD(S) 30 (4.44 74 BJP 482 (68.27) INC 161 (22.8) 321 (45.47) JD(S) 44 (6.23 75 BJP 357 (70) INC 99 (19.41) 258 (50.59) JD(S) 37 (7.25 76 BJP 278 (64.5) INC 108 (25.06) 170 (39.44) JD(S) 32 (7.42 77 BJP 314 (60.15) INC 135 (25.86) 179 (34.29) JD(S) 39 (7.47 78 BJP 474 (64.58) INC 179 (24.39) 295 (40.19) JD(S) 45 (6.13) 79 BJP 408 (64.35) INC 160 (25.24) 248 (39.11) JD(S) 34 (5.36) 80 BJP 348 (69.18) INC 102 (20.28) 246 (48.9) JD(S) 45 (8.95) 81 BJP 243 (52.15) INC <td>33 (4.64)</td>	33 (4.64)
73 BJP 479 (70.96) INC 148 (21.93) 331 (49.03) JD(S) 30 (4.44 74 BJP 482 (68.27) INC 161 (22.8) 321 (45.47) JD(S) 44 (6.23 75 BJP 357 (70) INC 99 (19.41) 258 (50.59) JD(S) 37 (7.25 76 BJP 278 (64.5) INC 108 (25.06) 170 (39.44) JD(S) 32 (7.42 77 BJP 314 (60.15) INC 135 (25.86) 179 (34.29) JD(S) 39 (7.47 78 BJP 474 (64.58) INC 179 (24.39) 295 (40.19) JD(S) 45 (6.13 79 BJP 408 (64.35) INC 160 (25.24) 248 (39.11) JD(S) 34 (5.36 80 BJP 348 (69.18) INC 102 (20.28) 246 (48.9) JD(S) 45 (8.95) 81 BJP 243 (52.15) INC 155 (33.26) 88 (18.89) JD(S) 43 (9.23) 82 BJP 351 (59.19) INC 155 (26.14) 196 (33.05) JD(S) 68 (11.47) 83	2) 11 (2.3)
74 BJP 482 (68.27) INC 161 (22.8) 321 (45.47) JD(S) 44 (6.23) 75 BJP 357 (70) INC 99 (19.41) 258 (50.59) JD(S) 37 (7.25) 76 BJP 278 (64.5) INC 108 (25.06) 170 (39.44) JD(S) 32 (7.42) 77 BJP 314 (60.15) INC 135 (25.86) 179 (34.29) JD(S) 39 (7.47) 78 BJP 474 (64.58) INC 179 (24.39) 295 (40.19) JD(S) 45 (6.13) 79 BJP 408 (64.35) INC 160 (25.24) 248 (39.11) JD(S) 34 (53.66) 80 BJP 348 (69.18) INC 102 (20.28) 246 (48.9) JD(S) 45 (8.95) 81 BJP 243 (52.15) INC 155 (33.26) 88 (18.89) JD(S) 43 (9.23) 82 BJP 351 (59.19) INC 155 (26.14) 196 (33.05) JD(S) 68 (11.47) 83 BJP 413 (48.53) INC 339 (39.84) 74 (8.69) JD(S) 74 (8.67) 84<	9 (2.05)
75 BJP 357 (70) INC 99 (19.41) 258 (50.59) JD(S) 37 (7.25) 76 BJP 278 (64.5) INC 108 (25.06) 170 (39.44) JD(S) 32 (7.42) 77 BJP 314 (60.15) INC 135 (25.86) 179 (34.29) JD(S) 39 (7.47) 78 BJP 474 (64.58) INC 179 (24.39) 295 (40.19) JD(S) 45 (6.13) 79 BJP 408 (64.35) INC 160 (25.24) 248 (39.11) JD(S) 34 (5.36) 80 BJP 348 (69.18) INC 102 (20.28) 246 (48.9) JD(S) 45 (8.95) 81 BJP 243 (52.15) INC 155 (33.26) 88 (18.89) JD(S) 43 (9.23) 82 BJP 351 (59.19) INC 155 (26.14) 196 (33.05) JD(S) 68 (11.47) 83 BJP 413 (48.53) INC 339 (39.84) 74 (8.69) JD(S) 74 (8.78) 84 BJP 381 (64.36) INC 152 (25.68) 229 (38.68) JD(S) 43 (7.26) 85 BJP 476 (56.6) INC 256 (30.44) 220 (26.16) JD(S) 74 (8.88)	18 (2.67)
76 BJP 278 (64.5) INC 108 (25.06) 170 (39.44) JD(S) 32 (7.42) 77 BJP 314 (60.15) INC 135 (25.86) 179 (34.29) JD(S) 39 (7.47) 78 BJP 474 (64.58) INC 179 (24.39) 295 (40.19) JD(S) 45 (6.13) 79 BJP 408 (64.35) INC 160 (25.24) 248 (39.11) JD(S) 34 (5.36) 80 BJP 348 (69.18) INC 102 (20.28) 246 (48.9) JD(S) 45 (8.95) 81 BJP 243 (52.15) INC 155 (33.26) 88 (18.89) JD(S) 43 (9.23) 82 BJP 351 (59.19) INC 155 (26.14) 196 (33.05) JD(S) 68 (11.47) 83 BJP 413 (48.53) INC 339 (39.84) 74 (8.69) JD(S) 74 (8.67) 84 BJP 381 (64.36) INC 152 (25.68) 229 (38.68) JD(S) 43 (7.26) 85 BJP 476 (56.6) INC 256 (30.44) 220 (26.16) JD(S) 74 (8.86)	3) 19 (2.69)
77 BJP 314 (60.15) INC 135 (25.86) 179 (34.29) JD(S) 39 (7.47) 78 BJP 474 (64.58) INC 179 (24.39) 295 (40.19) JD(S) 45 (6.13) 79 BJP 408 (64.35) INC 160 (25.24) 248 (39.11) JD(S) 34 (53.36) 80 BJP 348 (69.18) INC 102 (20.28) 246 (48.9) JD(S) 45 (8.95) 81 BJP 243 (52.15) INC 155 (33.26) 88 (18.89) JD(S) 43 (9.23) 82 BJP 351 (59.19) INC 155 (26.14) 196 (33.05) JD(S) 68 (11.47) 83 BJP 413 (48.53) INC 339 (39.84) 74 (8.69) JD(S) 74 (8.72) 84 BJP 381 (64.36) INC 152 (25.68) 229 (38.68) JD(S) 43 (7.26) 85 BJP 476 (56.6) INC 256 (30.44) 220 (26.16) JD(S) 74 (8.8)	5) 17 (3.33)
78 BJP 474 (64.58) INC 179 (24.39) 295 (40.19) JD(S) 45 (6.13) 79 BJP 408 (64.35) INC 160 (25.24) 248 (39.11) JD(S) 34 (5.36) 80 BJP 348 (69.18) INC 102 (20.28) 246 (48.9) JD(S) 45 (8.95) 81 BJP 243 (52.15) INC 155 (33.26) 88 (18.89) JD(S) 43 (9.23) 82 BJP 351 (59.19) INC 155 (26.14) 196 (33.05) JD(S) 68 (11.47) 83 BJP 413 (48.53) INC 339 (39.84) 74 (8.69) JD(S) 74 (8.7) 84 BJP 381 (64.36) INC 152 (25.68) 229 (38.68) JD(S) 43 (7.26) 85 BJP 476 (56.6) INC 256 (30.44) 220 (26.16) JD(S) 74 (8.8)	2) 13 (3.02)
79 BJP 408 (64.35) INC 160 (25.24) 248 (39.11) JD(S) 34 (5.36) 80 BJP 348 (69.18) INC 102 (20.28) 246 (48.9) JD(S) 45 (8.95) 81 BJP 243 (52.15) INC 155 (33.26) 88 (18.89) JD(S) 43 (9.23) 82 BJP 351 (59.19) INC 155 (26.14) 196 (33.05) JD(S) 68 (11.47) 83 BJP 413 (48.53) INC 339 (39.84) 74 (8.69) JD(S) 74 (8.78) 84 BJP 381 (64.36) INC 152 (25.68) 229 (38.68) JD(S) 43 (7.26) 85 BJP 476 (56.6) INC 256 (30.44) 220 (26.16) JD(S) 74 (8.88)	7) 34 (6.51)
80 BJP 348 (69.18) INC 102 (20.28) 246 (48.9) JD(S) 45 (8.95) 81 BJP 243 (52.15) INC 155 (33.26) 88 (18.89) JD(S) 43 (9.23) 82 BJP 351 (59.19) INC 155 (26.14) 196 (33.05) JD(S) 68 (11.47) 83 BJP 413 (48.53) INC 339 (39.84) 74 (8.69) JD(S) 74 (8.72) 84 BJP 381 (64.36) INC 152 (25.68) 229 (38.68) JD(S) 43 (7.26) 85 BJP 476 (56.6) INC 256 (30.44) 220 (26.16) JD(S) 74 (8.86)	36 (4.9)
81 BJP 243 (52.15) INC 155 (33.26) 88 (18.89) JD(S) 43 (9.23) 82 BJP 351 (59.19) INC 155 (26.14) 196 (33.05) JD(S) 68 (11.47) 83 BJP 413 (48.53) INC 339 (39.84) 74 (8.69) JD(S) 74 (8.7) 84 BJP 381 (64.36) INC 152 (25.68) 229 (38.68) JD(S) 43 (7.26) 85 BJP 476 (56.6) INC 256 (30.44) 220 (26.16) JD(S) 74 (8.8)	32 (5.05)
82 BJP 351 (59.19) INC 155 (26.14) 196 (33.05) JD(S) 68 (11.47) 83 BJP 413 (48.53) INC 339 (39.84) 74 (8.69) JD(S) 74 (8.7) 84 BJP 381 (64.36) INC 152 (25.68) 229 (38.68) JD(S) 43 (7.26) 85 BJP 476 (56.6) INC 256 (30.44) 220 (26.16) JD(S) 74 (8.8)	8 (1.59)
83 BJP 413 (48.53) INC 339 (39.84) 74 (8.69) JD(S) 74 (8.7 84 BJP 381 (64.36) INC 152 (25.68) 229 (38.68) JD(S) 43 (7.26 85 BJP 476 (56.6) INC 256 (30.44) 220 (26.16) JD(S) 74 (8.8	3) 25 (5.36)
84 BJP 381 (64.36) INC 152 (25.68) 229 (38.68) JD(S) 43 (7.26 85 BJP 476 (56.6) INC 256 (30.44) 220 (26.16) JD(S) 74 (8.8	7) 19 (3.2)
85 BJP 476 (56.6) INC 256 (30.44) 220 (26.16) JD(S) 74 (8.8	7) 25 (2.94)
	5) 16 (2.7)
86 BJP 400 (58.74) INC 172 (25.26) 228 (33.48) JD(S) 76 (11.16	35 (4.16)
	33 (4.85)
87 BJP 606 (69.02) INC 150 (17.08) 456 (51.94) JD(S) 83 (9.45)	5) 39 (4.44)
88 BJP 526 (69.12) INC 162 (21.29) 364 (47.83) JD(S) 48 (6.31	25 (3.29)
89 BJP 495 (68.75) INC 159 (22.08) 336 (46.67) JD(S) 36 (5	5) 30 (4.17)
90 BJP 300 (68.97) INC 75 (17.24) 225 (51.73) JD(S) 33 (7.59	9) 27 (6.21)
91 BJP 481 (68.23) INC 125 (17.73) 356 (50.5) JD(S) 54 (7.66	5) 45 (6.38)
92 BJP 426 (66.46) INC 145 (22.62) 281 (43.84) JD(S) 48 (7.49	9) 22 (3.43)
93 BJP 420 (65.73) INC 144 (22.54) 276 (43.19) JD(S) 49 (7.67	7) 26 (4.07)
94 BJP 567 (67.02) INC 187 (22.1) 380 (44.92) JD(S) 53 (6.26	39 (4.61)
95 BJP 460 (61.42) INC 184 (24.57) 276 (36.85) JD(S) 65 (8.68	3) 40 (5.34)
96 BJP 727 (69.7) INC 204 (19.56) 523 (50.14) JD(S) 72 (6.9	9) 40 (3.84)
97 BJP 477 (65.98) INC 159 (21.99) 318 (43.99) JD(S) 55 (7.61	32 (4.43)
98 BJP 332 (65.48) INC 110 (21.7) 222 (43.78) JD(S) 41 (8.09	9) 24 (4.73)
99 BJP 653 (68.81) INC 170 (17.91) 483 (50.9) JD(S) 86 (9.06	5) 40 (4.21)
100 BJP 490 (65.51) INC 156 (20.86) 334 (44.65) JD(S) 60 (8.02	2) 42 (5.61)
101 BJP 506 (72.18) INC 135 (19.26) 371 (52.92) JD(S) 36 (5.14	1) 24 (3.42)
102 INC 455 (56.8) BJP 296 (36.95) 159 (19.85) JD(S) 24 (3	3) 26 (3.25)
103 INC 465 (60.47) BJP 277 (36.02) 188 (24.45) JD(S) 19 (2.47	7) 8 (1.04)
104 INC 602 (73.15) BJP 197 (23.94) 405 (49.21) JD(S) 12 (1.46	5) 12 (1.46)

Contd....



DISCLAIMER

The Terms of Use and Disclaimer of Datanet India Private Limited (hereinafter referred to as "Datanet") for use of this analysis report of **Shimoga Assembly Constituency (Shimoga Vidhan Sabha)**:-

- 1. **Assembly Factbook™** is a Registered Trade Mark owned by Datanet.
- 2. All the maps are sketched and graphical representation only and have not been drawn to the scale and also not to represent the actual geographical area or boundary of the unit.
- 3. The data for the aforesaid analysis is based on authentic sources and has been culled from the various publications of Census, CSO and NSSO for district and block level data, various central and state government departments, Central & State Elections Commissions and the concerned Returning Officers' releases, Electoral Rolls, Election results and allied publications, internal assessment, surveys, estimates and analysis. Therefore, certain adjustment of data at micro level may have been done to arrive closer to the macro data.
- 4. Data have been provided on an "As Is" and "As AVAILABLE" basis
- 5. The colours shown in the maps or diagram and charts of a particular party, alliance or AC are indicative and do not represent them.
- 6. This publication which includes maps, sheets, graphs and data would be the property under copyright of Datanet only. The user may use these for its internal study, analysis and research purposes. It's public display, re-selling or any commercial uses by the user are not allowed.
- 7. Datanet has taken due care and caution in compilation and processing of data and allied information, but does not guarantee the accuracy, adequacy or completeness of any information/analysis and will be not responsible for any errors or omissions or for the results obtained from the use of such information/analysis.
- 8. All the contents for the publication have been culled from various authentic sources and Datanet reasonably believes such sources to be reliable, but does not make any representations, express or implied as to the accuracy or fitness of use of such information. The information or contents of the information/analysis do not constitute advice and should not be relied upon in making (or refraining from making) any decision. Any reliance placed upon the information provided by Datanet is the sole responsibility and strictly at the user's risk.
- 9. In no event will Datanet be liable for any damages (including, without limitation, damages for loss of business projects, or loss of profits) arising in contract, tort or otherwise from the use of or inability to use any of its contents, or from any action taken (or refrained from being taken) as a result of using the analysis or any of its contents. Datanet its directors, owners, editors, officials, employees, distributor and agents or any associate will not be liable for any errors in the information contained or any consequences arising from the use of the contents of the provided information/analysis.
- 10. If any provision of these terms and conditions is held invalid or illegal or unenforceable for any reason by any court of competent jurisdiction, such provision shall be severed and the remainder of provisions of the terms and conditions shall continue in full force and effect as if the Term of Use had been executed with the invalid, illegal or unenforceable provision eliminated.
- 11. If there are any discrepancies in the information provided, please bring it to attention of Datanet for suitable rectification measures.

Buy Online This Complete Book At

Datanet India eBooks Store

www.indiastatpublications.com

or go directly at

http://www.indiastatpublications.com/ Assembly_factbook/Karnataka/Shimoga/ Shimoga indiastatelections

