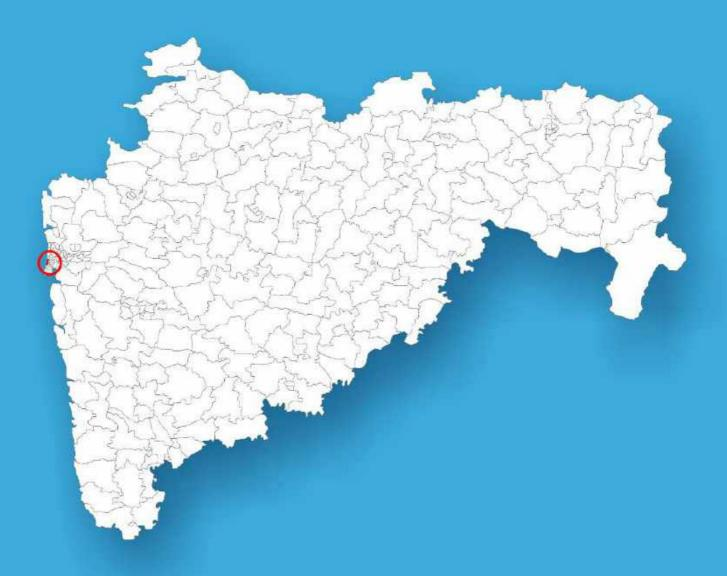


Maharashtra **Assembly Factbook**[™] Goregaon Assembly Constituency



Key Electoral Data of Goregaon Assembly Constituency (Vidhan Sabha)



Maharashtra Assembly Factbook[™]

Goregaon Assembly Constituency



Goregaon Vidhan Sabha

Editor & Director

Dr. R.K. Thukral

Research Editor

Dr. Shafeeq Rahman

Compiled, Researched and Published by

Datanet India Pvt. Ltd.

D-100, 1st Floor, Okhla Industrial Area, Phase-I, New Delhi- 110020. Ph.: 91-11- 43580781-84 Email : support@indiastatpublications.com Website : www.indiastatelections.com

Online Book Store :

www.indiastatpublications.com

Report No. : AFB/MH-163-0125

ISBN : 978-93-6219-650-7

First Edition : January, 2018

Eighth Updated Edition : January, 2025

Price : Rs.11500/-

US\$ 310

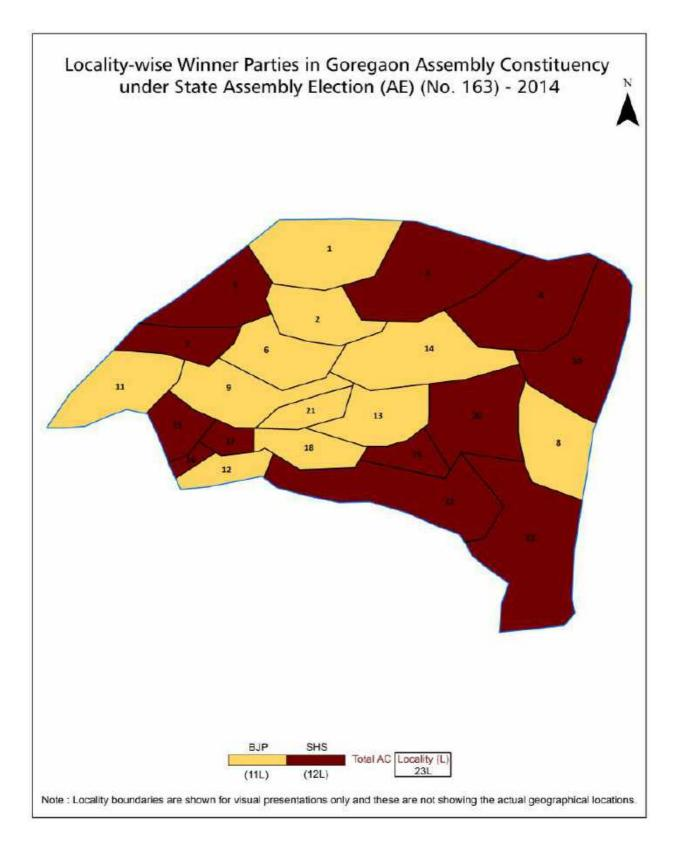
© Datanet India Pvt. Ltd.

All rights reserved. No part of this book may be reproduced, stored in a retrieval system or transmitted in any form or by any means, mechanical photocopying, photographing, scanning, recording or otherwise without the prior written permission of the publisher. Please refer to Disclaimer at page no. 215 for the use of this publication.

Printed in India

| No. | Particulars | Page No. | | | | |
|-----|---|----------|--|--|--|--|
| 1 | Introduction Assembly Constituency - (Vidhan Sabha) at a Glance Features of Assembly as per Delimitation Commission of India (2008) | 1-2 | | | | |
| | Location and Political Maps | | | | | |
| 2 | Location Map Boundaries of Assembly Constituency - (Vidhan Sabha) in District Boundaries of Assembly Constituency under Parliamentary Constituency - (Lok Sabha) Town & Village-wise Winner Parties- 2024-PE, 2024-AE, 2019-PE, 2019-AE, 2014-PE, 2014-AE and 2009-PE | | | | | |
| - | Administrative Setup (2011) | | | | | |
| 3 | District Sub-district Towns Villages Inhabited Villages Uninhabited Villages Village Panchayat Intermediate Panchayat | 11 | | | | |
| | Demographics (2011) | | | | | |
| 4 | Population Households Rural/Urban Population Towns and Villages by Population Size Sex Ratio (Total & 0-6 Years) Religious Population Social Population Literacy Rate | 12 | | | | |
| | Electoral Features | | | | | |
| 5 | Important Dates of Last Elections Held Electors by Gender Service Electors Voters Voters Turnout Polling Stations & Average Number of Electors per Polling Station Electors by Age Group Present Elected Representatives | | | | | |
| | Historical Summary Election Results | | | | | |
| 6 | Vote Share of Major Parties Winning Margin (Number & Percentage) Polarity of Parties Summary Result of Assembly Segment of Parliamentary Elections 2024, 2019, 2014, 2009, 2004 and 1999 Summary Result of Assembly Elections 2024, 2019, 2014, 2009, 2004, 1999, 1995, 1990, 1985, 1980, 1978, 1972, 1967 and 1962 | 19-40 | | | | |
| | Polling Station Level Election Results | | | | | |
| 7 | Name and Number of Polling Station 2024-PE, 2024-AE, 2019-PE, 2019-AE, 2014-PE, 2014-AE and 2009-PE Polling Station-wise Electors, Voters & Voters Turnout 2024-PE, 2024-AE, 2019-PE, 2019-AE, 2014-AE and 2009-PE Polling Station wise Elections Results 2024-PE, 2024-AE, 2019-PE, 2019-AE, 2019-AE, 2014-AE and 2009-PE | 41-176 | | | | |
| • | Share of Assembly Constituency | | | | | |
| 8 | Share of Assembly Constituency - (Vidhan Sabha) in State, District and Parliamentary Constituency - (Lok Sabha) | 177 | | | | |
| 9 | Abbreviation & Sources | 180-181 | | | | |
| 10 | Disclaimer | 183 | | | | |

Location & Political Map



🗊 indiastatelections

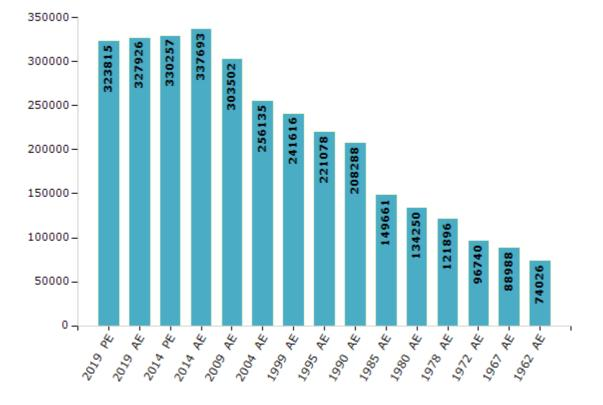


Electoral Features

Electors by Male & Female

| Year | Male | Female | Others | Total | Year | Male | Female | Others | Total |
|---------|--------|--------|--------|--------|---------|--------|--------|--------|--------|
| 2019 PE | 179461 | 144350 | 4 | 323815 | 1999 AE | 135824 | 105792 | - | 241616 |
| 2019 AE | 181616 | 146306 | 4 | 327926 | 1995 AE | 124037 | 97041 | - | 221078 |
| 2014 PE | 183933 | 146324 | 0 | 330257 | 1990 AE | 119244 | 89044 | - | 208288 |
| 2014 AE | 187876 | 149817 | 0 | 337693 | 1985 AE | 85987 | 63674 | - | 149661 |
| 2009 PE | - | - | - | - | 1980 AE | 78451 | 55799 | - | 134250 |
| 2009 AE | 169406 | 134096 | - | 303502 | 1978 AE | 71203 | 50693 | - | 121896 |
| 2004 PE | - | - | - | - | 1972 AE | 49431 | 47309 | - | 96740 |
| 2004 AE | 141841 | 114294 | - | 256135 | 1967 AE | - | - | - | 88988 |
| 1999 PE | - | - | - | - | 1962 AE | - | - | - | 74026 |

Number of Electors



Note : AE : Assembly Election, PE : Assembly Segment of Parliamentary Election



Historical Summary Election Results

Summary Result of Assembly Election - 2014

| Candidate Name | Party | Votes | Votes % |
|------------------------------|-------|-------|---------|
| Vidya Thakur | BJP | 63629 | 38.85 |
| Subhash Desai | SHS | 58873 | 35.95 |
| Ganesh Mhasnaji Kamble | INC | 18414 | 11.24 |
| Shashank Rao | NCP | 9287 | 5.67 |
| Sharad Keshav Sawant | MNS | 6420 | 3.92 |
| Manohar Ambadas Ratnaparkhe | BSP | 1274 | 0.78 |
| Virendrakumar Yadav | SP | 936 | 0.57 |
| Adv. Dr. Avisha Kulkarni | IND | 563 | 0.34 |
| Akil Ahmed Ali Sallan | AwVP | 470 | 0.29 |
| Rajesh Phoochand Tiwari | rpsn | 410 | 0.25 |
| Yogesh Pandurang Kupekar | IND | 321 | 0.2 |
| Anant Vitthal Jadhav | BMUP | 283 | 0.17 |
| Masooq Iliyas Siddiqui | IND | 274 | 0.17 |
| Sameer Ali Antulay | IND | 199 | 0.12 |
| Dipti Ashok Walavalkar | IND | 163 | 0.1 |
| Vinodkumar Yadav | PWPI | 140 | 0.09 |
| Satyam Raj | RAPa | 102 | 0.06 |
| Vijayanand Shankarrao Shinde | HND | 86 | 0.05 |
| | NOTA | 1935 | 1.18 |





Polling Station Level Election Results

Number and Name of Polling Stations (PS) (2019 AE)

| Number of Polling Stations | Name of Polling Stations |
|----------------------------------|---|
| 1 | Infant Jesus English School, Open Hall, Gr. Flr. P |
| 2 | Infant Jesus English School, Open Hall, Gr. Flr. P |
| 3 | Infant Jesus English School, Open Hall, Gr. Flr. P |
| 4 | Infant Jesus English School, Open Hall, Gr. Flr. P |
| 5 | Infant Jesus English School, Open Hall, Gr. Flr. P |
| 6 | Infant Jesus English School, First Flr. Room No. 2 |
| 7 | Infant Jesus English School, First Flr., Room No.3, |
| 8 | Infant Jesus English School, First Flr.,Room No.4 |
| 9 | Infant Jesus English School, First Flr.,Room No.6 |
| 10 | Infant Jesus English School, First Flr.,Room No.7 |
| 11 | Dr. S. Radhakrishna English School, Gr. Flr. Room |
| 12 | Dr. S. Radhakrishna English School, Gr. Flr. Room |
| 13 | Dr. S. Radhakrishna English School, Gr. Flr. Room |
| 14 | Dalmiya Vidyalaya Sundar Nagar, Gr. Flr. Hall Part |
| 15 | Dalmiya Vidyalaya Sundar Nagar, Gr. Flr. Hall Part |
| 16 | Dalmiya Vidyalaya Sundar Nagar, Gr. Flr. Hall Part |
| 17 | Dalmiya Vidyalaya Sundar Nagar, Gr. Flr. Hall Part |
| 18 | Dalmiya Vidyalaya Sundar Nagar, Gr. Flr. Room No.4 |
| 19 | Dalmiya Vidyalaya Sundar Nagar, Gr. Flr. Room No.4 |
| 20 | Dalmiya Vidyalaya Sundar Nagar, Gr. Flr. Room No.8 |
| 21 | Dalmiya Vidyalaya Sundar Nagar, Gr. Flr. Room No.8 |

| Number of Polling Stations | Name of Polling Stations |
|----------------------------------|--|
| 22 | Dalmiya Vidyalaya Sundar Nagar, 1 st Flr. Room No. |
| 23 | Dalmiya Vidyalaya Sundar Nagar, 1 st Flr. Room No. |
| 24 | Dalmiya Vidyalaya Sundar Nagar, 1 st Flr. Room No. |
| 25 | Dalmiya Vidyalaya Sundar Nagar, First Flr. Room N |
| 26 | Dalmiya Vidyalaya Sundar Nagar, First Flr. Room N |
| 27 | Dalmiya Vidyalaya Sundar Nagar, First Flr. Room N |
| 28 | Survodhay Balika Vidyalaya,Malad(W),Play Gr.Mandap |
| 29 | Survodhay Balika Vidyalaya,Malad(W),Play Gr.Mandap |
| 30 | Survodhay Balika Vidyalaya,Malad(W),Play Gr.Mandap |
| 31 | Survodhay Balika Vidyalaya,Malad(W),Play Gr.Mandap |
| 32 | Survodhay Balika Vidyalaya,Malad(W),Play Gr.Mandap |
| 33 | Survodhay Balika Vidyalaya,Malad(W),Play Gr.Mandap |
| 34 | St. Merry High School, Open Hall Partition-A |
| 35 | St. Merry High School, Open Hall Partition-B |
| 36 | St. Merry High School, Open Hall Partition-C |
| 37 | St. Merry High School, Open Hall Partition-D |
| 38 | St. Merry High School, Open Hall Partition-E |
| 39 | A.B.V.M. Agarwal Jatiya Koshs Sheth Jaggilal Potdar Academy |
| 40 | A.B.V.M. Agarwal Jatiya Koshs Sheth Jaggilal Potdar Academy |
| 41 | A.B.V.M. Agarwal Jatiya Koshs Sheth Jaggilal Potdar Academy |
| 42 | A.B.V.M. Agarwal Jatiya Koshs Sheth Jaggilal Potdar Academy |

Contd....



Polling Station Level Election Results

Polling Station-wise Votes Secured by Overall Top Five Parties in Goregaon Assembly in Assembly Election (AE) under Mumbai North-West Parliamentary Constituency in Maharashtra (2019)

| Number of Polling Station | Winner - Vidya Jaiprakash Thakur (BJP) | Runner- up - Mohite Yuvraj Ganesh (INC) | 3rd - Virendra Jadhav (MNS) | 4th - Noshad Yakub Shikalgar (VBA) | 5th - Amol Dasharath Sawant (BSP) | ΝΟΤΑ | Other | Total Votes Secured |
|------------------------------------|--|--|--------------------------------------|--|---|------|-------|---------------------------|
| 36 | 422 | 50 | 15 | 0 | 1 | 14 | 5 | 507 |
| 37 | 313 | 38 | 39 | 0 | 1 | 12 | 4 | 407 |
| 38 | 412 | 39 | 14 | 3 | 0 | 12 | 2 | 482 |
| 39 | 261 | 37 | 70 | 0 | 3 | 8 | 3 | 382 |
| 40 | 387 | 40 | 11 | 0 | 0 | 22 | 0 | 460 |
| 41 | 461 | 62 | 13 | 1 | 3 | 17 | 1 | 558 |
| 42 | 285 | 72 | 224 | 1 | 5 | 8 | 7 | 602 |
| 43 | 227 | 81 | 351 | 6 | 6 | 6 | 12 | 689 |
| 44 | 141 | 39 | 95 | 0 | 19 | 5 | 6 | 305 |
| 45 | 124 | 43 | 112 | 3 | 12 | 10 | 2 | 306 |
| 46 | 167 | 144 | 111 | 17 | 17 | 6 | 2 | 464 |
| 47 | 98 | 152 | 53 | 16 | 4 | 4 | 2 | 329 |
| 48 | 150 | 146 | 123 | 2 | 5 | 5 | 2 | 433 |
| 49 | 254 | 49 | 25 | 1 | 0 | 17 | 1 | 347 |
| 50 | 272 | 132 | 112 | 1 | 6 | 13 | 7 | 543 |
| 51 | 218 | 185 | 79 | 4 | 10 | 5 | 4 | 505 |
| 52 | 309 | 71 | 220 | 7 | 14 | 12 | 8 | 641 |
| 53 | 219 | 103 | 166 | 9 | 3 | 9 | 8 | 517 |
| 54 | 222 | 97 | 180 | 6 | 7 | 16 | 9 | 537 |
| 55 | 226 | 115 | 120 | 6 | 3 | 10 | 6 | 486 |
| 56 | 301 | 99 | 138 | 13 | 8 | 9 | 11 | 579 |
| 57 | 222 | 94 | 81 | 27 | 9 | 13 | 3 | 449 |
| 58 | 317 | 60 | 92 | 3 | 0 | 25 | 2 | 499 |
| 59 | 333 | 46 | 73 | 0 | 0 | 26 | 5 | 483 |
| 60 | 488 | 55 | 110 | 0 | 5 | 30 | 4 | 692 |
| 61 | 231 | 21 | 57 | 0 | 2 | 12 | 2 | 325 |
| 62 | 104 | 177 | 109 | 1 | 1 | 5 | 2 | 399 |
| 63 | 79 | 194 | 82 | 2 | 3 | 4 | 2 | 366 |
| 64 | 81 | 415 | 15 | 7 | 1 | 8 | 4 | 531 |
| 65 | 64 | 223 | 19 | 2 | 1 | 5 | 0 | 314 |
| 66 | 54 | 237 | 20 | 3 | 0 | 6 | 3 | 323 |
| 67 | 46 | 303 | 15 | 4 | 0 | 2 | 2 | 372 |
| 68 | 148 | 27 | 48 | 1 | 0 | 12 | 5 | 241 |
| 69 | 84 | 82 | 28 | 20 | 2 | 4 | 2 | 222 |
| 70 | 183 | 76 | 25 | 8 | 1 | 9 | 0 | 302 |

Contd....

Polling Station Level Election Results

Winner, Runner-up and 3rd Party Position & Winning Margin According to Polling Stations in Goregaon Assembly in Assembly Election (AE) under Mumbai North-West Parliamentary **Constituency in Maharashtra (2019)**

| Number ^{Fa} | rty (%) | Runner- up Party | Runner- up Votes (%) | Margin Votes (%) | Third Party | Party Votes (%) | Other Votes (%) |
|----------------------|----------------|---------------------|----------------------------|------------------------|----------------|-----------------------|--------------------|
| 71 IN | NC 235 (70.78) | BJP | 69 (20.78) | 166 (50) | MNS | 16 (4.82) | 12 (3.61) |
| 72 IN | NC 293 (76.7) | BJP | 53 (13.87) | 240 (62.83) | MNS | 17 (4.45) | 19 (4.97) |
| 73 IN | NC 238 (72.78) | BJP | 51 (15.6) | 187 (57.18) | MNS | 19 (5.81) | 19 (5.81) |
| 74 IN | NC 193 (71.22) | BJP | 50 (18.45) | 143 (52.77) | MNS | 18 (6.64) | 10 (3.69) |
| 75 IN | NC 175 (65.79) | BJP | 72 (27.07) | 103 (38.72) | MNS | 9 (3.38) | 10 (3.76) |
| 76 IN | NC 225 (79.51) | BJP | 47 (16.61) | 178 (62.9) | VBA | 4 (1.41) | 7 (2.47) |
| 77 IN | NC 311 (80.36) | BJP | 57 (14.73) | 254 (65.63) | VBA | 6 (1.55) | 13 (3.36) |
| 78 B. | JP 223 (48.69) | MNS | 123 (26.86) | 100 (21.83) | INC | 90 (19.65) | 22 (4.8) |
| 79 B. | JP 448 (65.21) | MNS | 114 (16.59) | 334 (48.62) | INC | 81 (11.79) | 44 (6.4) |
| 80 B. | JP 278 (49.38) | INC | 134 (23.8) | 144 (25.58) | MNS | 112 (19.89) | 39 (6.93) |
| 81 B. | JP 321 (62.7) | INC | 91 (17.77) | 230 (44.93) | MNS | 62 (12.11) | 38 (7.42) |
| 82 B. | JP 206 (55.68) | INC | 68 (18.38) | 138 (37.3) | MNS | 68 (18.38) | 28 (7.57) |
| 83 B. | JP 210 (59.66) | MNS | 67 (19.03) | 143 (40.63) | INC | 48 (13.64) | 27 (7.67) |
| 84 B. | JP 432 (73.22) | MNS | 67 (11.36) | 365 (61.86) | INC | 56 (9.49) | 35 (5.93) |
| 85 B. | JP 320 (67.8) | INC | 69 (14.62) | 251 (53.18) | MNS | 56 (11.86) | 27 (5.72) |
| 86 B. | JP 356 (65.08) | MNS | 95 (17.37) | 261 (47.71) | INC | 68 (12.43) | 28 (5.12) |
| 87 B. | JP 322 (77.78) | INC | 45 (10.87) | 277 (66.91) | MNS | 30 (7.25) | 17 (4.11) |
| 88 B. | JP 339 (80.52) | INC | 40 (9.5) | 299 (71.02) | MNS | 26 (6.18) | 16 (3.8) |
| 89 B. | JP 250 (76.45) | INC | 45 (13.76) | 205 (62.69) | MNS | 16 (4.89) | 16 (4.89) |
| 90 B. | JP 201 (77.01) | INC | 39 (14.94) | 162 (62.07) | MNS | 4 (1.53) | 17 (6.51) |
| 91 B. | JP 298 (69.79) | INC | 78 (18.27) | 220 (51.52) | MNS | 27 (6.32) | 24 (5.62) |
| 91A B. | JP 312 (78) | INC | 53 (13.25) | 259 (64.75) | MNS | 6 (1.5) | 29 (7.25) |
| 92 B. | JP 223 (73.84) | INC | 34 (11.26) | 189 (62.58) | MNS | 28 (9.27) | 17 (5.63) |
| 93 B. | JP 267 (74.17) | INC | 55 (15.28) | 212 (58.89) | MNS | 28 (7.78) | 10 (2.78) |
| 94 B. | JP 268 (76.57) | INC | 35 (10) | 233 (66.57) | MNS | 25 (7.14) | 22 (6.29) |
| 95 IN | NC 176 (78.92) | BJP | 30 (13.45) | 146 (65.47) | MNS | 11 (4.93) | 6 (2.69) |
| 96 IN | NC 149 (45.71) | BJP | 145 (44.48) | 4 (1.23) | MNS | 25 (7.67) | 7 (2.15) |
| 97 B. | JP 149 (37.53) | MNS | 136 (34.26) | 13 (3.27) | INC | 81 (20.4) | 31 (7.81) |
| 98 B. | JP 337 (42.77) | MNS | 224 (28.43) | 113 (14.34) | INC | 180 (22.84) | 47 (5.96) |
| 99 B. | JP 189 (43.25) | MNS | 149 (34.1) | 40 (9.15) | INC | 77 (17.62) | 22 (5.03) |
| 100 B. | JP 136 (43.31) | MNS | 84 (26.75) | 52 (16.56) | INC | 72 (22.93) | 22 (7.01) |
| 101 B. | JP 216 (38.85) | MNS | 182 (32.73) | 34 (6.12) | INC | 138 (24.82) | 20 (3.6) |
| 102 B. | JP 191 (44.01) | INC | 177 (40.78) | 14 (3.23) | MNS | 30 (6.91) | 36 (8.29) |
| 103 B. | JP 174 (49.71) | INC | 83 (23.71) | 91 (26) | MNS | 60 (17.14) | 33 (9.43) |
| 104 B. | JP 100 (46.3) | MNS | 53 (24.54) | 47 (21.76) | INC | 50 (23.15) | 13 (6.02) |

Contd....





DISCLAIMER

The Terms of Use and Disclaimer of Datanet India Private Limited (hereinafter referred to as "Datanet") for use of this analysis report of **Goregaon Assembly Constituency (Goregaon Vidhan Sabha)** :-

- 1. **Assembly Factbook**[™] is a Registered Trade Mark owned by Datanet.
- 2. All the maps are sketched and graphical representation only and have not been drawn to the scale and also not to represent the actual geographical area or boundary of the unit.
- 3. The data for the aforesaid analysis is based on authentic sources and has been culled from the various publications of Census, CSO and NSSO for district and block level data, various central and state government departments, Central & State Elections Commissions and the concerned Returning Officers' releases, Electoral Rolls, Election results and allied publications, internal assessment, surveys, estimates and analysis. Therefore, certain adjustment of data at micro level may have been done to arrive closer to the macro data.
- 4. Data have been provided on an "As Is" and "As AVAILABLE" basis
- 5. The colours shown in the maps or diagram and charts of a particular party, alliance or AC are indicative and do not represent them.
- 6. This publication which includes maps, sheets, graphs and data would be the property under copyright of Datanet only. The user may use these for its internal study, analysis and research purposes. It's public display, re-selling or any commercial uses by the user are not allowed.
- 7. Datanet has taken due care and caution in compilation and processing of data and allied information, but does not guarantee the accuracy, adequacy or completeness of any information/analysis and will be not responsible for any errors or omissions or for the results obtained from the use of such information/analysis.
- 8. All the contents for the publication have been culled from various authentic sources and Datanet reasonably believes such sources to be reliable, but does not make any representations, express or implied as to the accuracy or fitness of use of such information. The information or contents of the information/analysis do not constitute advice and should not be relied upon in making (or refraining from making) any decision. Any reliance placed upon the information provided by Datanet is the sole responsibility and strictly at the user's risk.
- 9. In no event will Datanet be liable for any damages (including, without limitation, damages for loss of business projects, or loss of profits) arising in contract, tort or otherwise from the use of or inability to use any of its contents, or from any action taken (or refrained from being taken) as a result of using the analysis or any of its contents. Datanet its directors, owners, editors, officials, employees, distributor and agents or any associate will not be liable for any errors in the information contained or any consequences arising from the use of the contents of the provided information/analysis.
- 10. If any provision of these terms and conditions is held invalid or illegal or unenforceable for any reason by any court of competent jurisdiction, such provision shall be severed and the remainder of provisions of the terms and conditions shall continue in full force and effect as if the Term of Use had been executed with the invalid, illegal or unenforceable provision eliminated.
- 11. If there are any discrepancies in the information provided, please bring it to attention of Datanet for suitable rectification measures.

Buy Online This Complete Book At

Datanet India eBooks Store

www.indiastatpublications.com

or go directly at

http://www.indiastatpublications.com/ Assembly_factbook/Maharashtra/Mumbai_North-West/ Goregaon

indiastatelections

