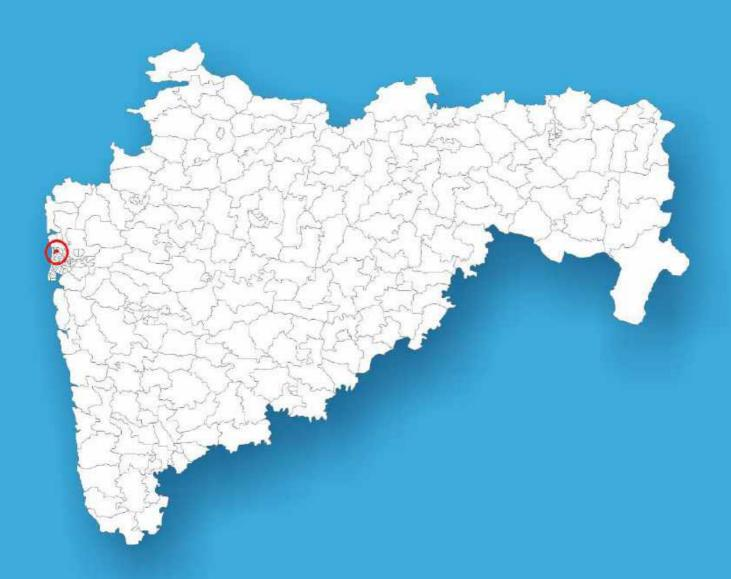


Maharashtra

Assembly Factbook™

Borivali Assembly Constituency



Key Electoral Data of Borivali Assembly Constituency (Vidhan Sabha)



Maharashtra Assembly Factbook™

Borivali Assembly Constituency



Borivali Vidhan Sabha

Editor & Director

Dr. R.K. Thukral

Research Editor

Dr. Shafeeq Rahman

Compiled, Researched and Published by

Datanet India Pvt. Ltd.

D-100, 1st Floor,

Okhla Industrial Area, Phase-I,

New Delhi- 110020.

Ph.: 91-11- 43580781-84

Email: support@indiastatpublications.com Website: www.indiastatelections.com

Online Book Store:

www.indiastatpublications.com

Report No.: AFB/MH-152-0125

ISBN: 978-93-5293-187-3

First Edition: January, 2018

Eighth Updated Edition: January, 2025

Price: Rs.11500/-

US\$ 310

© Datanet India Pvt. Ltd.

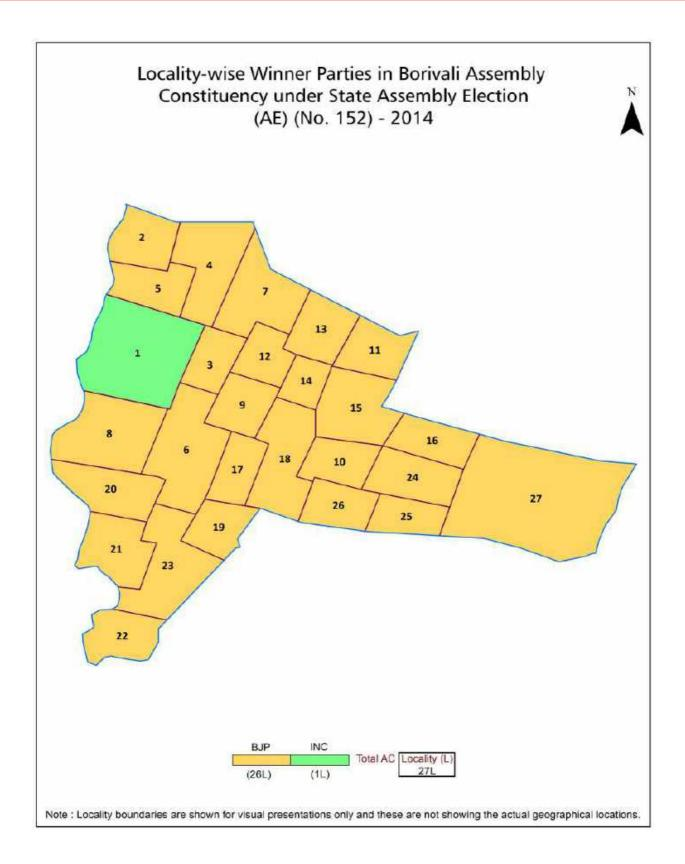
All rights reserved. No part of this book may be reproduced, stored in a retrieval system or transmitted in any form or by any means, mechanical photocopying, photographing, scanning, recording or otherwise without the prior written permission of the publisher. Please refer to Disclaimer at page no. 176 for the use of this publication.

Printed in India

Contents

No.	Particulars	Page No.			
1	Introduction Assembly Constituency - (Vidhan Sabha) at a Glance Features of Assembly as per Delimitation Commission of India (2008)	1-2			
	Location and Political Maps				
2	Location Map Boundaries of Assembly Constituency - (Vidhan Sabha in District Boundaries of Assembly Constituency under Parliamentary Constituency - (Lok Sabha) Locality-wise Winner Parties- 2024-PE, 2024-AE, 2019-PE, 2019-AE, 2014-PE and 2014-AE	3-10			
	Administrative Setup (2011)	11			
3	District Sub-district Towns Villages Inhabited Villages Uninhabited Villages Village Panchayat Intermediate Panchayat				
	Demographics (2011)				
4	Population Households Rural/Urban Population Sex Ratio (Total & 0-6 Years) Religious Population Social Population Literacy Rate	12			
	Electoral Features				
5	Important Dates of Last Elections Held Electors by Gender Service Electors Voters Voters Turnout Polling Stations & Average Number of Electors per Polling Station Electors by Age Group Present Elected Representatives				
	Historical Summary Election Results				
6	Vote Share of Major Parties Winning Margin (Number & Percentage Polarity of Parties Summary Result of Assembly Segment of Parliamentary Elections 2024, 2019, 2014, 2009, 2004 and 1999 Summary Result of Assembly Elections 2024, 2019, 2014, 2009, 2004, 1999, 1995, 1990, 1985, 1980, 1978, 1972, 1967 and 1962	19-40			
	Polling Station Level Election Results				
7	Name and Number of Polling Station 2024-PE, 2024-AE, 2019-PE, 2019-AE, 2014-PE and 2014-AE Polling Station-wise Electors, Voters & Voters Turnou 2024-PE, 2024-AE, 2019-PE, 2019-AE, 2014-PE and 2014-AE Polling Station wise Elections Results 2024-PE, 2024-AE, 2019-PE, 2019-AE, 2014-PE & 2019-PE, 2019-AE, 2019-PE, 2019-AE, 2014-PE & 2019-PE, 2019-AE, 2019-	n			
8	Share of Assembly Constituency				
	Share of Assembly Constituency - (Vidhan Sabha) in State, District and Parliamentary Constituency - (Lok Sabha)	170			
9	Abbreviation & Sources	173-174			
10	Disclaimer	176			

Location & Political Map





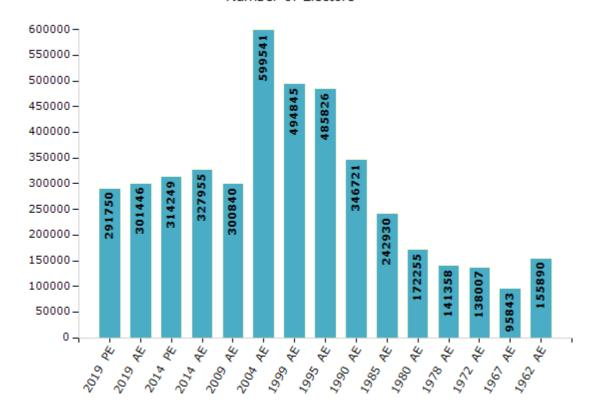
Electoral Features

Electors by Male & Female

Year	Male	Female	Others	Total
2019 PE	149889	141859	2	291750
2019 AE	154469	146977	0	301446
2014 PE	162944	151305	0	314249
2014 AE	169408	158547	0	327955
2009 PE	-	-	-	-
2009 AE	156297	144543	-	300840
2004 PE	-	-	-	-
2004 AE	323365	276176	-	599541
1999 PE	-	-	-	-

Year	Male	Female	Others	Total
1999 AE	270043	224802	-	494845
1995 AE	264907	220919	-	485826
1990 AE	190502	156219	-	346721
1985 AE	136815	106115	-	242930
1980 AE	96756	75499	-	172255
1978 AE	79212	62146	-	141358
1972 AE	79310	58697	-	138007
1967 AE	-	-	-	95843
1962 AE	-	-	-	155890

Number of Electors



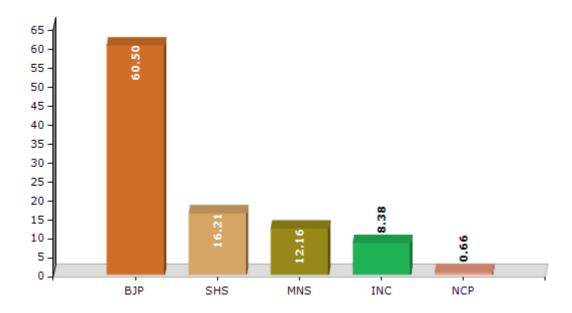
 $\textbf{Note:} \ \mathsf{AE:} \ \mathsf{Assembly} \ \mathsf{Election}, \ \mathsf{PE:} \ \mathsf{Assembly} \ \mathsf{Segment} \ \mathsf{of} \ \mathsf{Parliamentary} \ \mathsf{Election}$

Historical Summary Election Results

Summary Result of Assembly Election - 2014

Candidate Name	Party	Votes	Votes %
Vinod Tawde	ВЈР	108278	60.5
Agarwal Uttamprakash Ca	SHS	29011	16.21
Nayan Kadam	MNS	21765	12.16
Ashok Ramdas Sutrale	INC	14993	8.38
Adv. Inderpal Singh	NCP	1190	0.66
Jayshree Ashok Dongre	BSP	976	0.55
Meera S. Kamat	IND	201	0.11
Datta Kore	BVA	187	0.1
R. S. Mohite	IND	137	0.08
Prakash Mane	IND	98	0.05
Jitendra Trikkamlal Sutar	lpi	84	0.05
	NOTA	2056	1.15

Votes Percentage of Top Parties - 2014



Polling Station Level Election Results

Number and Name of Polling Stations (PS) (2019 AE)

Number of Polling Stations	Name of Polling Stations	Number of Polling Stations	Name of Polling Stations
1	Gorai Municipal Marathi School, Ground Floor, R.No.1	22	Suvidya High School, Vazira Naka,Ground Floor R.No.3
2	Gorai Municipal Marathi School, Ground Floor, R.No.2	23	Suvidya High School, Vazira Naka,Ground Floor R.No.4
3	Gorai Municipal Marathi School, Ground Floor, R.No.3	24	Suvidya High School, Vazira Naka,First.Floor, R.No
4	Gorai Municipal Marathi School, Pandol -1	25	Suvidya High School, Vazira Naka, First Floor, R.N
5	Gorai Municipal Marathi School, Pandol -2	26	Suvidya High School, Vazira Naka, First Floor, R.N
6	Our Lady Of Velankani High School, Ground Floor, R.No	27	Don Bosco English High School, Primary Section Gr.
7	Our Lady Of Velankani High School,Ground Floor R.No.	28	Don Bosco English High School, Primary Section Gr.
8	Our Lady Of Velankani High School, Ground Floor, R.No	29	Don Bosco English High School, Primary Section Gr.
9	Our Lady Of Velankani High School,Ground Floor R.No.	30	Don Bosco English High School, Primary Section Gr.
10	Our Lady Of Velankani High School,Ground Floor R.No.	31	Don Bosco English High School, Primary Section Gr.
11	Vijay Nagar High School, 1st Floor, Room No. 1	32	Sayli High School 1st.Floor, R.No.101
12	Vijay Nagar High School, 1st Floor, Room No. 2	33	Sayli High School, 1st.Floor, R.No.102
13	Vijay Nagar High School, 1st Floor, Room No. 3	34	Sayli High School, 1st.Floor, R.No.103
14	Vijay Nagar High School, First Floor, Room no 4	35	Sailee High School Ground floor hall partition-1
15	Vijay Nagar High School, First Floor, Room no 5	36	Sailee High School Ground floor hall partition-2
16	Vijay Nagar High School, First Floor, Room no 6	37	Sailee High School Ground floor hall partition-3
17	Vijay Nagar High School, First Floor, Room no 7	38	Gokhale Senior College, Ground Floor R.No.1
18	Vijay Nagar High School, First Floor, Room no 8	39	Gokhale Senior College,Ground Floor R.No.2
19	Vijay Nagar High School, Gr. Floor, Partition No.	40	Gokhale Senior College,Ground Floor R.No.3
20	Vijay Nagar High School, Gr. Floor, Partition No.	41	Gokhale Senior CollegeGround Floor R.No.4
21	Suvidya High School, Vazira Naka,Ground Floor R.No.2	42	Gokhale Senior CollegeGround Floor R.No.11 Contd



Polling Station Level Election Results

Polling Station-wise Votes Secured by Overall Top Five Parties in Borivali Assembly in Assembly Election (AE) under Mumbai North Parliamentary Constituency in Maharashtra (2019)

Number of Polling Station	Winner - Sunil Dattatraya Rane (BJP)	Runner-up - Kumar Khilare (INC)	3rd - Rajesh Ramkisan Mallah (BSP)	4th - Dhirubhai Gohil (SVPP)	5th - ()	NOTA O	Total her Votes Secured
36	376	101	6	3		33	519
37	328	89	8	5		28	458
38	437	97	8	5		54	601
39	346	87	2	0		35	470
40	333	73	3	3		26	438
41	346	53	1	2		28	430
42	358	74	2	0		26	460
43	201	36	5	2		23	267
44	349	73	15	2		57	496
45	362	60	5	1		47	475
46	571	146	7	2		65	791
47	577	148	7	6		59	797
48	433	169	33	2		55	692
49	252	76	10	2		30	370
50	409	77	4	1		39	530
51	474	117	29	6		48	674
52	278	94	19	1		44	436
53	374	103	18	3		49	547
54	594	178	21	9		62	864
55	500	157	25	4		45	731
56	242	116	69	3		6	436
57	276	122	81	3		12	494
58	260	187	83	3		12	545
59	363	81	11	6		42	503
60	138	83	22	2		7	252
61	212	108	35	3		16	374
62	351	191	75	7		23	647
63	211	63	12	2		22	310
64	303	85	19	3		39	449
65	532	123	17	2		66	740
66	358	95	10	3		48	514
67	391	95	8	6		43	543
68	349	76	3	0		48	476
69	471	137	4	3		66	681
70	275	84	1	0		42	402

Contd....

Polling Station Level Election Results

Winner, Runner-up and 3rd Party Position & Winning Margin According to Polling Stations in Borivali Assembly in Assembly Election (AE) under Mumbai North Parliamentary Constituency in Maharashtra (2019)

Polling Station Number	Winner Party	Winner Votes (%)	Runner- up Party	Runner- up Votes (%)	Winning Margin Votes (%)	Third Party	Third Party Votes (%)	Other Votes (%)
71	ВЈР	421 (67.25)	INC	126 (20.13)	295 (47.12)	BSP	9 (1.44)	70 (11.18)
72	ВЈР	291 (69.62)	INC	74 (17.7)	217 (51.92)	BSP	11 (2.63)	42 (10.05)
73	ВЈР	295 (68.6)	INC	82 (19.07)	213 (49.53)	BSP	15 (3.49)	38 (8.84)
74	ВЈР	309 (72.54)	INC	73 (17.14)	236 (55.4)	BSP	6 (1.41)	38 (8.92)
75	ВЈР	187 (67.75)	INC	55 (19.93)	132 (47.82)	BSP	9 (3.26)	25 (9.06)
76	ВЈР	293 (74.18)	INC	65 (16.46)	228 (57.72)	BSP	12 (3.04)	25 (6.33)
77	ВЈР	515 (67.5)	INC	153 (20.05)	362 (47.45)	BSP	30 (3.93)	65 (8.52)
78	ВЈР	440 (74.2)	INC	108 (18.21)	332 (55.99)	BSP	4 (0.67)	41 (6.91)
79	ВЈР	387 (71.14)	INC	106 (19.49)	281 (51.65)	BSP	9 (1.65)	42 (7.72)
80	ВЈР	397 (71.66)	INC	100 (18.05)	297 (53.61)	BSP	12 (2.17)	45 (8.12)
81	ВЈР	440 (71.66)	INC	105 (17.1)	335 (54.56)	BSP	10 (1.63)	59 (9.61)
82	ВЈР	427 (70.35)	INC	124 (20.43)	303 (49.92)	BSP	10 (1.65)	46 (7.58)
83	ВЈР	290 (71.25)	INC	75 (18.43)	215 (52.82)	BSP	7 (1.72)	35 (8.6)
84	ВЈР	441 (71.24)	INC	118 (19.06)	323 (52.18)	BSP	14 (2.26)	46 (7.43)
85	ВЈР	301 (68.1)	INC	92 (20.81)	209 (47.29)	BSP	9 (2.04)	40 (9.05)
86	ВЈР	450 (68.08)	INC	134 (20.27)	316 (47.81)	BSP	14 (2.12)	63 (9.53)
87	ВЈР	236 (72.17)	INC	65 (19.88)	171 (52.29)	SVPP	3 (0.92)	23 (7.03)
88	ВЈР	271 (67.25)	INC	88 (21.84)	183 (45.41)	BSP	14 (3.47)	30 (7.44)
89	ВЈР	317 (67.45)	INC	101 (21.49)	216 (45.96)	BSP	13 (2.77)	39 (8.3)
90	ВЈР	351 (76.14)	INC	81 (17.57)	270 (58.57)	BSP	3 (0.65)	26 (5.64)
91	ВЈР	468 (73.47)	INC	107 (16.8)	361 (56.67)	BSP	9 (1.41)	53 (8.32)
92	ВЈР	465 (69.4)	INC	142 (21.19)	323 (48.21)	BSP	19 (2.84)	44 (6.57)
93	ВЈР	487 (73.9)	INC	119 (18.06)	368 (55.84)	SVPP	4 (0.61)	49 (7.44)
94	ВЈР	448 (77.51)	INC	86 (14.88)	362 (62.63)	SVPP	6 (1.04)	38 (6.57)
95	ВЈР	342 (77.73)	INC	65 (14.77)	277 (62.96)	BSP	4 (0.91)	29 (6.59)
96	ВЈР	348 (83.25)	INC	50 (11.96)	298 (71.29)	SVPP	2 (0.48)	18 (4.31)
97	ВЈР	388 (76.23)	INC	81 (15.91)	307 (60.32)	SVPP	5 (0.98)	35 (6.88)
98	ВЈР	290 (72.5)	INC	87 (21.75)	203 (50.75)	BSP	3 (0.75)	20 (5)
99	ВЈР	345 (73.72)	INC	94 (20.09)	251 (53.63)	BSP	5 (1.07)	24 (5.13)
100	ВЈР	342 (72.92)	INC	89 (18.98)	253 (53.94)	SVPP	5 (1.07)	33 (7.04)
101	ВЈР	470 (74.02)	INC	119 (18.74)	351 (55.28)	BSP	5 (0.79)	41 (6.46)
102	ВЈР	476 (71.15)	INC	128 (19.13)	348 (52.02)	BSP	8 (1.2)	57 (8.52)
103	ВЈР	482 (77)	INC	93 (14.86)	389 (62.14)	SVPP	4 (0.64)	47 (7.51)
104	ВЈР	652 (78.08)	INC	117 (14.01)	535 (64.07)	BSP	6 (0.72)	60 (7.19)
105	ВЈР	667 (87.42)	INC	39 (5.11)	628 (82.31)	BSP	7 (0.92)	50 (6.55)

Contd....



DISCLAIMER

The Terms of Use and Disclaimer of Datanet India Private Limited (hereinafter referred to as "Datanet") for use of this analysis report of **Borivali Assembly Constituency (Borivali Vidhan Sabha)**:-

- 1. **Assembly Factbook™** is a Registered Trade Mark owned by Datanet.
- 2. All the maps are sketched and graphical representation only and have not been drawn to the scale and also not to represent the actual geographical area or boundary of the unit.
- 3. The data for the aforesaid analysis is based on authentic sources and has been culled from the various publications of Census, CSO and NSSO for district and block level data, various central and state government departments, Central & State Elections Commissions and the concerned Returning Officers' releases, Electoral Rolls, Election results and allied publications, internal assessment, surveys, estimates and analysis. Therefore, certain adjustment of data at micro level may have been done to arrive closer to the macro data.
- 4. Data have been provided on an "As Is" and "As AVAILABLE" basis
- 5. The colours shown in the maps or diagram and charts of a particular party, alliance or AC are indicative and do not represent them.
- 6. This publication which includes maps, sheets, graphs and data would be the property under copyright of Datanet only. The user may use these for its internal study, analysis and research purposes. It's public display, re-selling or any commercial uses by the user are not allowed.
- 7. Datanet has taken due care and caution in compilation and processing of data and allied information, but does not guarantee the accuracy, adequacy or completeness of any information/analysis and will be not responsible for any errors or omissions or for the results obtained from the use of such information/analysis.
- 8. All the contents for the publication have been culled from various authentic sources and Datanet reasonably believes such sources to be reliable, but does not make any representations, express or implied as to the accuracy or fitness of use of such information. The information or contents of the information/analysis do not constitute advice and should not be relied upon in making (or refraining from making) any decision. Any reliance placed upon the information provided by Datanet is the sole responsibility and strictly at the user's risk.
- 9. In no event will Datanet be liable for any damages (including, without limitation, damages for loss of business projects, or loss of profits) arising in contract, tort or otherwise from the use of or inability to use any of its contents, or from any action taken (or refrained from being taken) as a result of using the analysis or any of its contents. Datanet its directors, owners, editors, officials, employees, distributor and agents or any associate will not be liable for any errors in the information contained or any consequences arising from the use of the contents of the provided information/analysis.
- 10. If any provision of these terms and conditions is held invalid or illegal or unenforceable for any reason by any court of competent jurisdiction, such provision shall be severed and the remainder of provisions of the terms and conditions shall continue in full force and effect as if the Term of Use had been executed with the invalid, illegal or unenforceable provision eliminated.
- 11. If there are any discrepancies in the information provided, please bring it to attention of Datanet for suitable rectification measures.

Buy Online This Complete Book At

Datanet India eBooks Store

www.indiastatpublications.com

or go directly at

http://www.indiastatpublications.com/ Assembly_factbook/Maharashtra/Mumbai_North/Borivali indiastatelections

