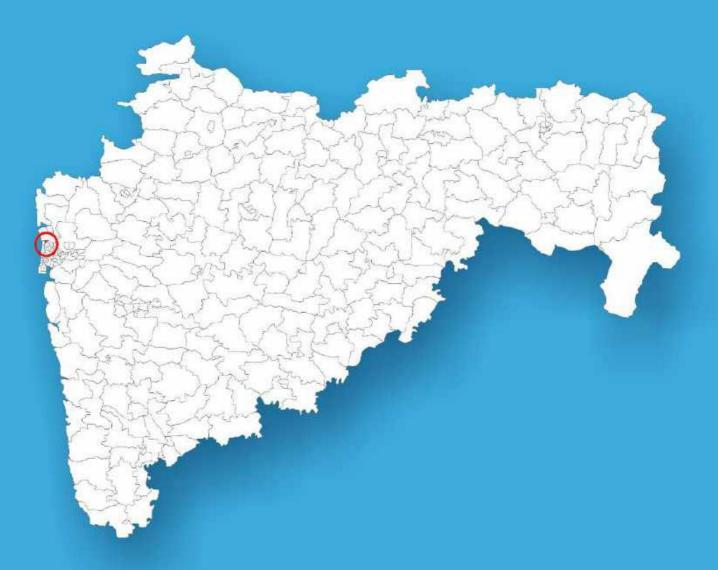


Maharashtra **Assembly Factbook**[™] Kandivali East Assembly Constituency



Key Electoral Data of Kandivali East Assembly Constituency (Vidhan Sabha)

(i) indiastat publications

Maharashtra Assembly Factbook[™] Kandivali East Assembly Constituency



Kandivali East Vidhan Sabha

Editor & Director

Dr. R.K. Thukral

Research Editor

Dr. Shafeeq Rahman

Compiled, Researched and Published by

Datanet India Pvt. Ltd. D-100, 1st Floor, Okhla Industrial Area, Phase-I, New Delhi- 110020. Ph.: 91-11- 43580781-84 Email : support@indiastatpublications.com Website : www.indiastatelections.com

Online Book Store :

www.indiastatpublications.com

Report No. : AFB/MH-160-0125

ISBN: 978-93-5293-245-0

First Edition : January, 2018

Eighth Updated Edition : January, 2025

Price : Rs.11500/-

US\$ 310

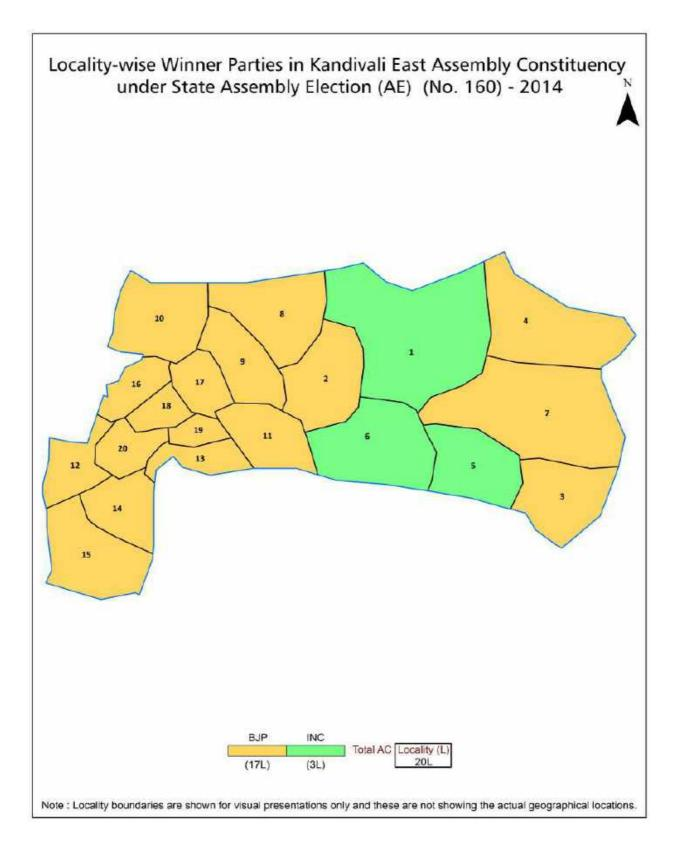
© Datanet India Pvt. Ltd.

All rights reserved. No part of this book may be reproduced, stored in a retrieval system or transmitted in any form or by any means, mechanical photocopying, photographing, scanning, recording or otherwise without the prior written permission of the publisher. Please refer to Disclaimer at page no. 144 for the use of this publication.

Printed in India

No.	Particulars	Page No.
1	Introduction Assembly Constituency - (Vidhan Sabha) at a Glance Features of Assembly as per Delimitation Commission of India (2008)	1-2
2	Location and Political Maps Location Map Boundaries of Assembly Constituency - (Vidhan Sabha in District Boundaries of Assembly Constituency under Parliamentary Constituency - (Lok Sabha) Locality-wise Winner Parties- 2024-PE, 2024-AE, 2019-PE, 2019-AE, 2014-PE and 2014-AE	3-10
3	Administrative Setup (2011) District Sub-district Towns Villages Inhabited Villages Uninhabited Villages Village Panchayat Intermediate Panchayat	11
4	Demographics (2011) Population Households Rural/Urban Population Sex Ratio (Total & 0-6 Years) Religious Population Social Population Literacy Rate	12
5	Electoral Features Important Dates of Last Elections Held Electors by Gender Service Electors Voters Voters Turnout Polling Stations & Average Number of Electors per Polling Station Electors by Age Group Present Elected Representatives	13-18
6	Historical Summary Election Results Vote Share of Major Parties Winning Margin (Number & Percentage) Polarition of Parties Summary Result of Assembly Segment of Parliamentary Elections 2024, 2019, 2014, 2009, 2004 and 1999 Summary Result of Assembly Elections 2024, 2019, 2014, 2009, 2004, 1999, 1995, 1990, 1985, 1980 & 1990	19-37
7	Polling Station Level Election Results Name and Number of Polling Station 2024-PE, 2024-AE, 2019-PE, 2019-AE, 2014-PE and 2014-AE Polling Station-wise Electors, Voters & Voters Turnout 2024-PE, 2024-AE, 2019-PE, 2019-AE, 2014-PE and 2014-AE Polling Station wise Elections Results 2024-PE, 2024-AE, 2019-PE, 2019-AE, 2014-PE & 2014	
8	Share of Assembly Constituency - (Vidhan Sabha) in State, District and Parliamentary Constituency - (Lok Sabha)	138
9	Abbreviation & Sources	141-142
10	Disclaimer	144

Location & Political Map



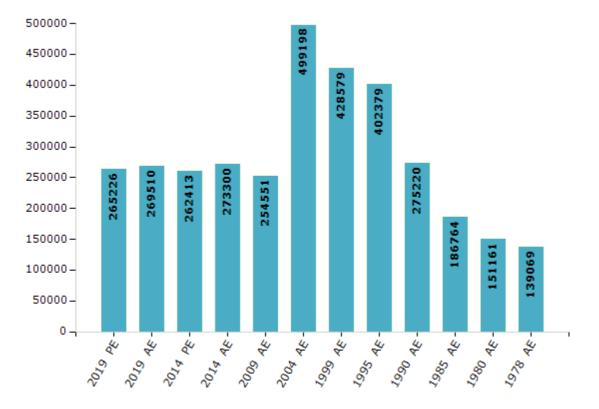


Electoral Features

Electors by Male & Female

Year	Male	Female	Others	Total	Year	Male	Female	Others	Total
2019 PE	147794	117431	1	265226	1999 AE	240212	188367	-	428579
2019 AE	149979	119529	2	269510	1995 AE	221432	180947	-	402379
2014 PE	147501	114912	0	262413	1990 AE	152344	122876	-	275220
2014 AE	153700	119600	0	273300	1985 AE	105052	81712	-	186764
2009 PE	-	-	-	-	1980 AE	84535	66626	-	151161
2009 AE	143062	111489	-	254551	1978 AE	78000	61069	-	139069
2004 PE	-	-	-	-	1972 AE	-	-	-	-
2004 AE	272319	226879	-	499198	1967 AE	-	-	-	-
1999 PE	-	-	-	-	1962 AE	-	-	-	-

Number of Electors



Note : AE : Assembly Election, PE : Assembly Segment of Parliamentary Election



Historical Summary Election Results

Summary Result of Assembly Election - 2014

Candidate Name	Party	Votes	Votes %
Atul Bhatkhalkar	BJP	72427	49.22
Thakur Ramesh Singh	INC	31239	21.23
Amol Gajanan Kirtikar	SHS	23385	15.89
Adv. Akhilesh Mayashankar Chaubey	MNS	13208	8.98
Shrikant R. Mishra	NCP	3189	2.17
Salve Rajesh Jagannath	BSP	596	0.41
Omprakash (Uma) Yadav	IND	281	0.19
Ramesh Singh	IND	271	0.18
Arvind Ramavtar Sharma	IND	225	0.15
Shashikala Marchande - Soni	IND	199	0.14
Anil Yadav	BVA	166	0.11
Balkrishna Ishwar Prasad	PWPI	162	0.11
Shreeprakash Singh	IND	121	0.08
Gupta Janardan Lalmani	SVPP	116	0.08
Arun Kadam	IND	60	0.04
	NOTA	1492	1.01





Polling Station Level Election Results

Number and Name of Polling Stations (PS) (2019 AE)

Number of Polling Stations	Name of Polling Stations
1	St. Lwarence Highschool , 1st Flr. Room No. 101
2	St. Lwarence Highschool , 1st Flr. Room No. 102
3	St. Lawrence High school , 1st Flr. Room No. 103
4	St. Lawrence High school , 2nd Flr. Room No. 204
5	St. Lwarence Highschool , 2nd Flr. Room No. 203
6	St. Lwarence Highschool , 1st Flr. Room No. 105
7	St. Lwarence Highschool 2nd .Flr. Room No. 201
8	St. Lwarence Highschool 2nd .Flr. Room No. 202
9	Children Academy High school Gr. Flr., R.No. 4
10	Children Academy High school 1st Flr., R.No. 103
11	Children Academy High school 1st Flr., R.No. 104
12	Children Academy High school 1st Flr., R.No. 105
13	Children Academy High school 1st Flr., R.No. 106
14	Children Academy High school 2nd Flr., R.No. 203
15	Children Academy High school 2nd Flr., R.No. 204
16	Children Academy High school 2nd Flr., R.No. 205
17	Children Academy High school 2nd Flr., R.No. 207
18	Children Academy High School Gr.Flr.Hall A
19	Children Academy High School Gr.Flr.Hall B
20	Children Academy High School Gr.Flr.Hall C.
21	pendol - Open Place A. in Thakur Vidyamandir

Number of Polling Stations	Name of Polling Stations
22	pendol - Open Place P. in Thakur Vidyamandir
23	Pandal - Open Place B. in Thakur Vidyamandir
24	pendol - Open Place C. in Thakur Vidyamandir
25	pendol - Open Place K. in Thakur Vidyamandir
26	Pandal - Open Place D. in Thakur Vidyamandir
27	Pandal - Open Place E in Thakur Vidyamandir
28	Pandal - Open Place F. inThakur Vidyamandir
29	Pandal - Open Place G. inThakur Vidyamandir
30	pendol -Open Place H. inThakur Vidyamandir
31	pendol - Open Place I. in Thakur Vidyamandir
32	pendol - Open Place J. in Thakur Vidyamandir
32A	pendol - Open Place J. in Thakur Vidyamandir
33	Pandal - Open Place L. in Thakur Vidyamandir
34	Pandal - Open Place O. in Thakur Vidyamandir
35	Thakur Vidyamandir, 1st Flr. Room No.104
36	Thakur Vidyamandir, 1st Flr. Room No.105
37	Thakur Vidyamandir, 2nd Flr. Room No. 201
38	Thakur Vidyamandir, 2nd Flr. Room No. 202
39	Thakur Vidyamandir, 2nd Flr. Room No. 203
40	Thakur Vidyamandir, 2nd Flr. Room No. 204
41	Thakur Vidyamandir, 2nd Flr. Room No. 205

Contd....



Polling Station Level Election Results

Polling Station-wise Votes Secured by Overall Top Five Parties in Kandivali East Assembly in Assembly Election (AE) under Mumbai North Parliamentary Constituency in Maharashtra (2019)

Number of Polling Station	Winner - Atul Bhatkhalkar (BJP)	Runner- up - Dr. Ajanta Rajpati Yadav (INC)	3rd - Hemant kumar Tulshiram Kamble (MNS)	4th - Rahul Manikrao Jadhav (VBA)	5th - Adv. Sumitra Shrivastava (AAP)	ΝΟΤΑ	Other	Total Votes Secured
35	342	109	104	7	2	4	2	570
36	354	130	103	13	1	5	2	608
37	310	109	101	2	0	11	2	535
38	172	45	83	20	2	1	3	326
39	215	79	66	5	0	7	1	373
40	245	135	17	9	1	3	1	411
41	284	146	57	9	5	12	5	518
42	327	165	104	6	2	5	2	611
43	360	152	94	2	3	8	2	621
44	328	144	137	7	16	8	3	643
45	265	92	138	7	3	11	3	519
46	190	108	131	10	1	4	19	463
47	146	58	9	0	0	6	1	220
48	297	193	51	0	11	11	0	563
49	306	223	9	3	8	9	4	562
50	289	340	21	0	9	12	3	674
51	374	210	35	1	8	11	6	645
52	198	199	11	1	3	5	0	417
53	227	155	48	0	3	8	0	441
54	391	245	22	2	3	9	2	674
55	347	170	4	1	1	16	3	542
56	303	170	9	0	1	10	1	494
57	439	98	47	7	1	16	2	610
58	523	113	65	14	2	23	3	743
59	592	73	37	1	2	21	3	729
60	449	235	9	0	4	17	0	714
61	200	155	16	23	1	9	0	404
61A	403	52	16	1	5	17	1	495
62	331	144	16	23	4	17	3	538
63	486	125	18	19	1	16	4	669
64	293	249	38	64	6	5	13	668
65	294	191	18	2	1	17	1	524
66	295	237	22	42	3	8	5	612
67	297	149	25	28	2	13	2	516
68	407	154	31	10	4	15	5	626

Contd....





Polling Station Level Election Results

Winner, Runner-up and 3rd Party Position & Winning Margin According to Polling Stations in Kandivali East Assembly in Assembly Election (AE) under Mumbai North Parliamentary Constituency in Maharashtra (2019)

Polling Station Number	Winner Party	Winner Votes (%)	Runner- up Party	Runner- up Votes (%)	Winning Margin Votes (%)	Third Party	Third Party Votes (%)	Other Votes (%)
69	INC	295 (49.58)	BJP	238 (40)	57 (9.58)	MNS	29 (4.87)	33 (5.55)
70	INC	314 (46.52)	BJP	246 (36.44)	68 (10.08)	VBA	65 (9.63)	50 (7.41)
71	INC	374 (52.31)	BJP	245 (34.27)	129 (18.04)	VBA	51 (7.13)	45 (6.29)
72	INC	312 (54.07)	BJP	184 (31.89)	128 (22.18)	VBA	48 (8.32)	33 (5.72)
73	INC	349 (47.87)	BJP	218 (29.9)	131 (17.97)	MNS	85 (11.66)	77 (10.56)
74	INC	158 (47.45)	BJP	112 (33.63)	46 (13.82)	MNS	45 (13.51)	18 (5.41)
75	INC	236 (58.13)	BJP	130 (32.02)	106 (26.11)	MNS	18 (4.43)	22 (5.42)
76	BJP	302 (42.42)	INC	293 (41.15)	9 (1.27)	MNS	88 (12.36)	29 (4.07)
77	INC	374 (57.45)	BJP	237 (36.41)	137 (21.04)	MNS	23 (3.53)	17 (2.61)
78	INC	332 (63.72)	BJP	154 (29.56)	178 (34.16)	MNS	23 (4.41)	12 (2.3)
79	INC	323 (47.85)	BJP	271 (40.15)	52 (7.7)	MNS	55 (8.15)	26 (3.85)
80	BJP	302 (47.94)	INC	213 (33.81)	89 (14.13)	MNS	96 (15.24)	19 (3.02)
81	BJP	291 (47.55)	INC	197 (32.19)	94 (15.36)	MNS	102 (16.67)	22 (3.59)
82	BJP	270 (43.55)	INC	234 (37.74)	36 (5.81)	MNS	69 (11.13)	47 (7.58)
83	BJP	284 (40.46)	INC	274 (39.03)	10 (1.43)	MNS	103 (14.67)	41 (5.84)
84	INC	258 (35.98)	VBA	192 (26.78)	66 (9.2)	BJP	184 (25.66)	83 (11.58)
85	INC	303 (47.94)	BJP	146 (23.1)	157 (24.84)	VBA	108 (17.09)	75 (11.87)
86	INC	336 (44.5)	BJP	210 (27.81)	126 (16.69)	VBA	102 (13.51)	107 (14.17)
87	INC	335 (47.52)	BJP	256 (36.31)	79 (11.21)	MNS	62 (8.79)	52 (7.38)
88	INC	372 (56.62)	BJP	222 (33.79)	150 (22.83)	MNS	24 (3.65)	39 (5.94)
89	BJP	316 (46.06)	INC	308 (44.9)	8 (1.16)	MNS	35 (5.1)	27 (3.94)
90	INC	270 (46.39)	BJP	250 (42.96)	20 (3.43)	MNS	49 (8.42)	13 (2.23)
91	INC	368 (49.33)	BJP	303 (40.62)	65 (8.71)	MNS	58 (7.77)	17 (2.28)
92	INC	226 (52.31)	BJP	163 (37.73)	63 (14.58)	MNS	35 (8.1)	8 (1.85)
93	INC	250 (53.88)	BJP	178 (38.36)	72 (15.52)	MNS	29 (6.25)	7 (1.51)
94	INC	395 (70.28)	BJP	142 (25.27)	253 (45.01)	MNS	20 (3.56)	5 (0.89)
95	BJP	286 (48.47)	INC	219 (37.12)	67 (11.35)	MNS	74 (12.54)	11 (1.86)
96	BJP	202 (49.27)	INC	133 (32.44)	69 (16.83)	MNS	62 (15.12)	13 (3.17)
97	BJP	341 (44.11)	INC	227 (29.37)	114 (14.74)	MNS	185 (23.93)	20 (2.59)
98	BJP	331 (46.62)	INC	227 (31.97)	104 (14.65)	MNS	125 (17.61)	27 (3.8)
99	BJP	343 (42.98)	INC	298 (37.34)	45 (5.64)	MNS	135 (16.92)	22 (2.76)
100	BJP	236 (42.68)	INC	149 (26.94)	87 (15.74)	MNS	147 (26.58)	21 (3.8)
101	BJP	295 (47.97)	INC	241 (39.19)	54 (8.78)	MNS	56 (9.11)	23 (3.74)
102	BJP	233 (46.41)	INC	231 (46.02)	2 (0.39)	MNS	27 (5.38)	11 (2.19)
103	BJP	239 (47.7)	INC	207 (41.32)	32 (6.38)	MNS	37 (7.39)	18 (3.59)

Contd....

DISCLAIMER

The Terms of Use and Disclaimer of Datanet India Private Limited (hereinafter referred to as "Datanet") for use of this analysis report of **Kandivali East Assembly Constituency (Kandivali East Vidhan Sabha)** :-

- 1. **Assembly Factbook**[™] is a Registered Trade Mark owned by Datanet.
- 2. All the maps are sketched and graphical representation only and have not been drawn to the scale and also not to represent the actual geographical area or boundary of the unit.
- 3. The data for the aforesaid analysis is based on authentic sources and has been culled from the various publications of Census, CSO and NSSO for district and block level data, various central and state government departments, Central & State Elections Commissions and the concerned Returning Officers' releases, Electoral Rolls, Election results and allied publications, internal assessment, surveys, estimates and analysis. Therefore, certain adjustment of data at micro level may have been done to arrive closer to the macro data.
- 4. Data have been provided on an "As Is" and "As AVAILABLE" basis
- 5. The colours shown in the maps or diagram and charts of a particular party, alliance or AC are indicative and do not represent them.
- 6. This publication which includes maps, sheets, graphs and data would be the property under copyright of Datanet only. The user may use these for its internal study, analysis and research purposes. It's public display, re-selling or any commercial uses by the user are not allowed.
- 7. Datanet has taken due care and caution in compilation and processing of data and allied information, but does not guarantee the accuracy, adequacy or completeness of any information/analysis and will be not responsible for any errors or omissions or for the results obtained from the use of such information/analysis.
- 8. All the contents for the publication have been culled from various authentic sources and Datanet reasonably believes such sources to be reliable, but does not make any representations, express or implied as to the accuracy or fitness of use of such information. The information or contents of the information/analysis do not constitute advice and should not be relied upon in making (or refraining from making) any decision. Any reliance placed upon the information provided by Datanet is the sole responsibility and strictly at the user's risk.
- 9. In no event will Datanet be liable for any damages (including, without limitation, damages for loss of business projects, or loss of profits) arising in contract, tort or otherwise from the use of or inability to use any of its contents, or from any action taken (or refrained from being taken) as a result of using the analysis or any of its contents. Datanet its directors, owners, editors, officials, employees, distributor and agents or any associate will not be liable for any errors in the information contained or any consequences arising from the use of the contents of the provided information/analysis.
- 10. If any provision of these terms and conditions is held invalid or illegal or unenforceable for any reason by any court of competent jurisdiction, such provision shall be severed and the remainder of provisions of the terms and conditions shall continue in full force and effect as if the Term of Use had been executed with the invalid, illegal or unenforceable provision eliminated.
- 11. If there are any discrepancies in the information provided, please bring it to attention of Datanet for suitable rectification measures.

Buy Online This Complete Book At

Datanet India eBooks Store

www.indiastatpublications.com

or go directly at

http://www.indiastatpublications.com/ Assembly_factbook/Maharashtra/Mumbai_North/ Kandivali_East

indiastatelections

