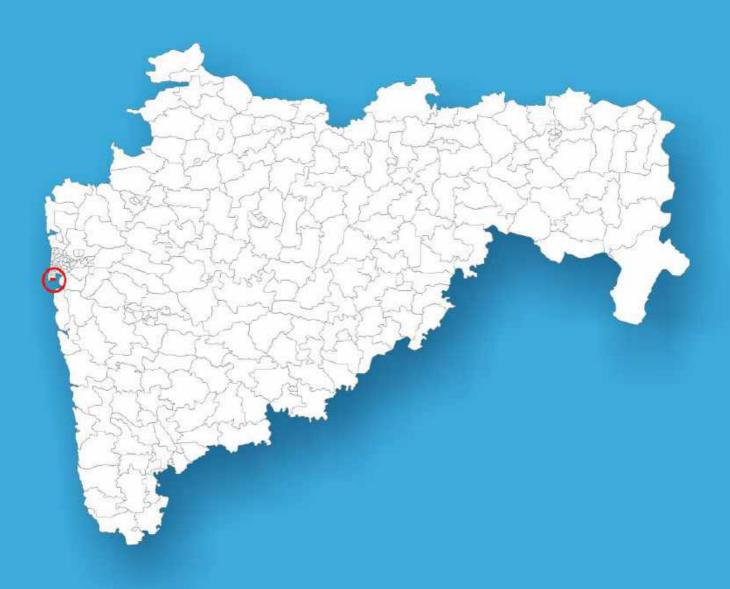


# Maharashtra

# **Assembly Factbook**™

Worli Assembly Constituency



Key Electoral Data of Worli Assembly Constituency (Vidhan Sabha)



indiastat publications

# Maharashtra Assembly Factbook<sup>™</sup>

Worli Assembly Constituency



Worli Vidhan Sabha

#### **Editor & Director**

Dr. R.K. Thukral

#### **Research Editor**

Dr. Shafeeq Rahman

#### Compiled, Researched and Published by

**Datanet India Pvt. Ltd.** 

D-100, 1st Floor,

Okhla Industrial Area, Phase-I,

New Delhi- 110020.

Ph.: 91-11- 43580781-84

Email: support@indiastatpublications.com Website: www.indiastatelections.com

#### **Online Book Store:**

www.indiastatpublications.com

**Report No.:** AFB/MH-182-0125

ISBN: 978-93-5293-380-8

First Edition: January, 2018

Eighth Updated Edition: January, 2025

Price: Rs.11500/-

US\$ 310

#### © Datanet India Pvt. Ltd.

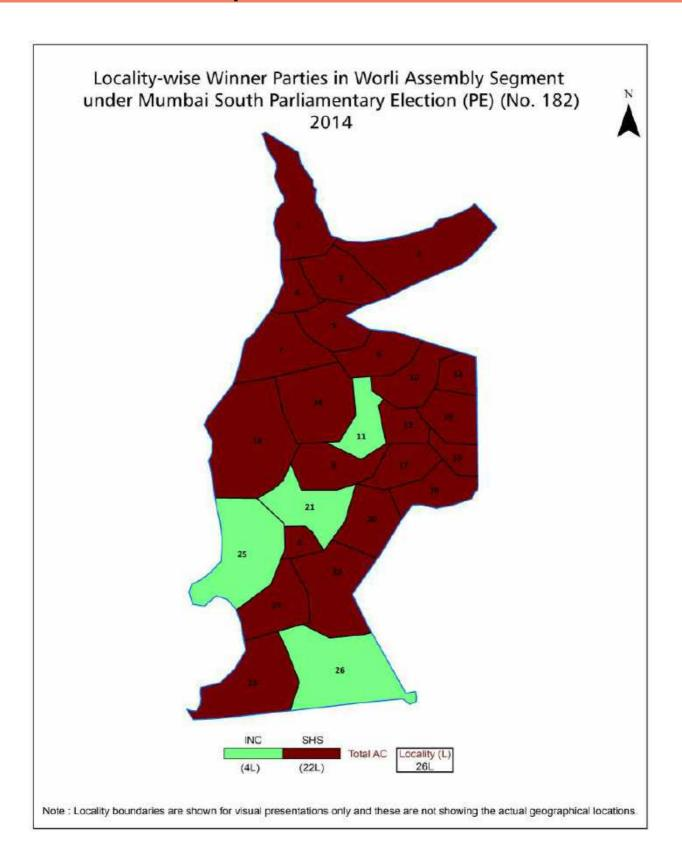
All rights reserved. No part of this book may be reproduced, stored in a retrieval system or transmitted in any form or by any means, mechanical photocopying, photographing, scanning, recording or otherwise without the prior written permission of the publisher. Please refer to Disclaimer at page no. 145 for the use of this publication.

Printed in India

# Contents

No.	Particulars	Page No.			
1	Introduction  Assembly Constituency - (Vidhan Sabha) at a Glance   Features of Assembly as per Delimitation Commission of India (2008)	1-2			
	Location and Political Maps				
2	Location Map   Boundaries of Assembly Constituency - (Vidhan Sabha in District   Boundaries of Assembly Constituency under Parliamentary Constituency - (Lok Sabha)   Locality-wise Winner Parties- 2024-PE, 2024-AE, 2019-PE, 2019-AE, 2014-PE and 2009-PE	3-10			
	Administrative Setup (2011)				
3	District   Sub-district   Towns   Villages   Inhabited Villages   Uninhabited Villages   Village Panchayat   Intermediate Panchayat	11			
	Demographics (2011)	12			
4	Population   Households   Rural/Urban Population   Sex Ratio (Total & 0-6 Years)   Religious Population   Social Population   Literacy Rate				
	Electoral Features				
5	Important Dates of Last Elections Held   Electors by Gender   Service Electors   Voters   Voters Turnout   Polling Stations & Average Number of Electors per Polling Station   Electors by Age Group   Present Elected Representatives				
	Historical Summary Election Results				
6	Vote Share of Major Parties   Winning Margin (Number & Percentage   Polarity of Parties   Summary Result of Assembly Segment of Parliamentary Elections 2024, 2019, 2014, 2009, 2004 and 1999   Summary Result of Assembly Elections 2024, 2019, 2014, 2009, 2004, 1999, 1995, 1990, 1985, 1980, 1978, 1972, 1967 and 1962	19-40			
	Polling Station Level Election Results				
7	Name and Number of Polling Station 2024-PE, 2024-AE, 2019-PE, 2019-AE, 2014-PE and 2009-PE   Polling Station-wise Electors, Voters & Voters Turnou 2024-PE, 2024-AE, 2019-PE, 2019-AE, 2014-PE and 2009-PE   Polling Statio wise Elections Results 2024-PE, 2024-AE, 2019-PE, 2019-AE, 2014-PE & 2009-PE, 2019-AE, 2019-PE, 2019-AE, 2019-	n			
	Share of Assembly Constituency				
8	Share of Assembly Constituency - (Vidhan Sabha) in State, District and Parliamentary Constituency - (Lok Sabha)	139			
9	Abbreviation & Sources	142-143			
10	Disclaimer	145			

## **Location & Political Map**





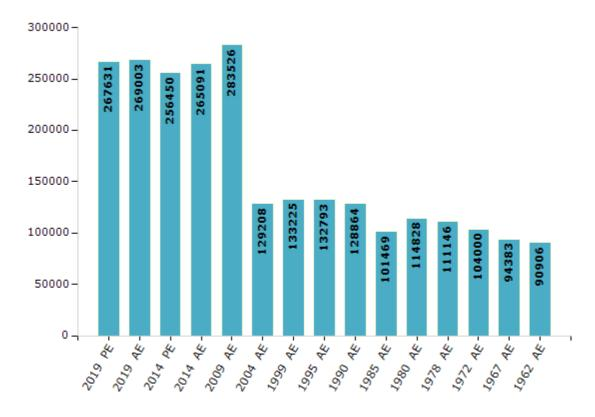
#### **Electoral Features**

#### **Electors by Male & Female**

Year	Male	Female	Others	Total	Year	Mal
2019 PE	149013	118616	2	267631	1999 AE	7902
2019 AE	149594	119407	2	269003	1995 AE	7832
2014 PE	144657	111793	0	256450	1990 AE	7961
2014 AE	149067	116024	0	265091	1985 AE	7240
2009 PE	-	-	-	-	1980 AE	7602
2009 AE	161231	122295	-	283526	1978 AE	7400
2004 PE	-	-	-	-	1972 AE	6892
2004 AE	73644	55564	-	129208	1967 AE	
1999 PE	-	-	-	-	1962 AE	

Year	Male	Female	Others	Total
1999 AE	79027	54198	-	133225
1995 AE	78327	54466	-	132793
1990 AE	79610	49254	-	128864
1985 AE	72405	29064	-	101469
1980 AE	76029	38799	-	114828
1978 AE	74004	37142	-	111146
1972 AE	68929	35071	-	104000
1967 AE	-	-	-	94383
1962 AE	-	-	-	90906

#### Number of Electors



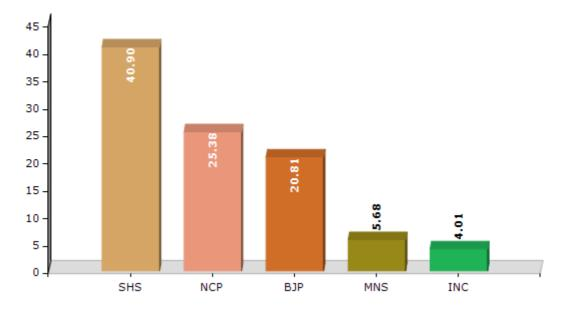
Note: AE: Assembly Election, PE: Assembly Segment of Parliamentary Election

#### **Historical Summary Election Results**

#### **Summary Result of Assembly Election - 2014**

Candidate Name	Party	Votes	Votes %
Sunil Govind Shinde	SHS	60625	40.9
Ahir Sachin Mohan	NCP	37613	25.38
Sunil Dattatray Rane	ВЈР	30849	20.81
Kudtarkar Vijay Bhau	MNS	8423	5.68
Dattatray Ramchandra Naughane	INC	5941	4.01
Jaiswar Raju Terasnath	BSP	1901	1.28
Mrs.Geetanjali Gajanan Doifode	BVA	266	0.18
Geeta Naresh Viras	BMUP	233	0.16
Shri. Sachin Dilip Athawale	IND	225	0.15
Mohammad Idres Raza Khan	IND	154	0.1
Ankush Vasant Kurade	IND	152	0.1
Mahesh Popat Khandekar	IND	143	0.1
Aslam Hanif Khot	IND	128	0.09
	NOTA	1559	1.05

#### Votes Percentage of Top Parties - 2014



### **Polling Station Level Election Results**

#### Number and Name of Polling Stations (PS) (2019 AE)

Number of Polling Stations	Name of Polling Stations	Number of Polling Stations	Name of Polling Stations
1	Kamgar Kalyan Kendra Shishu Mandir, First Floor, Worli Koliwada,Mumbai 400 030	22	L S. Raheja Technical Institute, First Floor, Room No. 4, Mumbai 400 030
2	B. P. T. Samaj Kalyan Kendra, Ground Floor, Hall Part -1,Mumbai 400 030	23	L S. Raheja Technical Institute First, Room No. 5, Mumbai 400 030
3	B. P. T. Samaj Kalyan Kendra, Ground Floor, Hall Part -2,Mumbai 400 030	24	Brihanmumbai Mahanagarpalika, Balvikas Mandir, School No 1, Ground Floor, Room No 1, Veer Nariman Street, Mumbai - 400 030.
4	B. P. T. Building No. 1 Gr. Floor, Kamgar Vishranti Kholi, Mumbai 400 030	25	Brihanmumbai Mahanagarpalika, Balvikas Mandir, School No 1, Ground Floor, Room No 2, Veer Nariman Street, Mumbai - 400 030.
5	D.Y. Patil International School, Groundfloor Hall,Adarsh Nagar, Mumbai 400 030	26	Brihanmumbai Mahanagarpalika, Balvikas Mandir, School No 2, Ground Floor, Room No 1, Veer Nariman Street, Mumbai - 400 030.
6	D.Y. Patil International School, Groundfloor, Class Room -1Adarsh Nagar, Mumbai 400 030	27	Brihanmumbai Mahanagarpalika, Balvikas Mandir,School No 2, Ground Floor, Room No 2, Veer Nariman Street, Mumbai - 400 030.
7	D.Y. Patil International School, Groundfloor, Class Room -2Adarsh Nagar, Mumbai 400 030	28	Secred Hearts High School, Ground Floor, Room No1, Mumbai 400 030
8	Janata Education Sanstha High School, Ground Floor, Room No 1, Veer Nariman Street, Mumbai - 400 030.	29	Worli Sports Club, Ground Floor Stage - 1 ,Mumbai 400 030
9	Janta Shikshan Sanstha High School, Ground Floor, R.No. 2, Mumbai 400 030	30	Worli Sports Club, First Floor, Hall Part -1, Mumbai 400 030
10	Janta Shikshan Sanstha High School,First Floor, R.No. 3,Mumbai 400 030	31	Worli Sports Club, First Floor, Hall Part -2, Mumbai 400 030
11	Janta Shikshan Sanstha High School,First Floor, R.No. 4,Mumbai 400 030	32	The Nab Workshop For The Blind Hall, Ground Floor, Mumbai - 400 030.
12	Janta Shikshan Sanstha High School,First Floor, R.No. 5,Mumbai 400 030	33	Sasmira Silk And Arts Silk Mills Institute And Research Association, Ground Floor, Room No 1, Mumbai - 400 030.
13	Brihanmumbai Mahanagarpalika, Adarsh Nagarschool Ground Floor, Room No. 1, Mumbai 400 030	34	Sasmira, Silk And Art Silk Mills Institute And Research Association Ground Floor, Room No. 2, Mumbai400 030
14	Brihanmumbai Mahanagarpalika, Adarsh Nagarschool Ground Floor, Room No. 2Mumbai 400 030	35	Sasmira, Silk And Art Silk Mills Institute And Research Association Ground Floor, Room No. 3,Mumbai 400 030
15	Brihanmumbai Mahanagarpalika, Adarsh Nagarschool Ground Floor, Room No. 3Mumbai 400 030	36	Sasmira, Silk And Art Mills Institute And Research Asociation Ground Floor, Room No. 4, Mumbai 30
16	Brihanmumbai Mahanagarpalika, Adarsh Nagarschool Ground Floor, Room No. 4Mumbai 400 030	37	Brihanmumbai Mahangarpalika, Glob Mill Passageschool No. 2,Room No.1,Ground Floor Mumbai 400 013
17	Brihanmumbai Mahanagarpalika, Adarsh Nagarschool Ground Floor, Room No. 5, Mumbai 400 030	38	Brihanmumbai Mahangarpalika, Glob Mill Passageschool No. 2,Room No.2,Ground Floor Mumbai 400 013
18	Brihanmumbai Mahanagarpalika, Adarsh Nagarschool Ground Floor, Room No. 6, Mumbai 400 030	39	Brihanmumbai Mahangarpalika, Glob Mill Passageschool No. 2, Room No.3,Ground Floor Mumbai 400 013
19	L S. Raheja Technical Institute, Gr.Floor, Room No. 2, Mumbai 400 030	40	Brihanmumbai Mahangarpalika, Glob Mill Passageschool No. 2, Room No.4,Ground Floor Mumbai 400 013
20	L S. Raheja Technical Institute,Gr.Floor,Room No 3,Mumbai 400 030	41	Brihanmumbai Mahangarpalika, Glob Mill Passageschool No. 2, Room No.5,Ground Floor Mumbai 400 013
21	L S. Raheja Technical Institute, Gr. Floor, Room No. 1, Mumbai 400 030	42	Brihanmumbai Mahangarpalika, Glob Mill Passageschool No. 2, Room No.6,Ground Floor Mumbai 400 013

Contd....



#### **Polling Station Level Election Results**

Polling Station-wise Votes Secured by Overall Top Five Parties in Worli Assembly in Assembly Election (AE) under Mumbai South Parliamentary Constituency in Maharashtra (2019)

Number of Polling Station	Winner - Aaditya Uddhav Thackeray (SHS)	Runner- up - Adv. (Dr.) Suresh Mane (NCP)	3rd - Gautam Anna Gaikwad (VBA)	4th - Vishram Tida Padam (BSP)	5th - Adv. Rupesh Lilachandra Turbhekar (IND)	NOTA	Other	Total Votes Secured
36	386	41	5	3	1	20	4	460
37	354	112	7	15	3	24	5	520
38	472	74	36	4	4	30	11	631
39	486	88	18	3	3	17	9	624
40	410	65	3	1	1	15	14	509
41	441	66	2	1	1	35	14	560
42	221	30	1	0	0	8	2	262
43	143	18	3	2	1	3	4	174
44	188	74	4	2	0	10	6	284
45	80	13	0	0	0	1	2	96
46	310	78	13	3	4	15	10	433
47	291	62	5	4	3	39	5	409
48	372	58	17	2	0	56	8	513
49	372	75	9	5	0	12	6	479
50	272	84	17	4	3	26	16	422
51	326	84	38	1	1	26	12	488
52	112	29	11	7	0	4	5	168
53	249	52	15	0	1	14	11	342
54	319	57	15	2	1	42	5	441
55	323	72	10	2	0	40	6	453
56	481	121	33	5	3	41	11	695
57	422	96	9	4	3	57	14	605
58	330	51	10	7	1	15	7	421
59	192	35	2	2	0	21	7	259
60	301	52	38	5	0	23	9	428
61	283	68	23	3	1	23	9	410
62	220	22	28	4	1	12	7	294
63	400	119	32	2	3	32	6	594
64	558	52	1	35	1	33	4	684
65	381	94	2	2	1	18	3	501
66	431	69	0	6	1	46	6	559
67	222	59	7	3	0	14	8	313
68	425	92	6	8	1	27	8	567
69	346	45	2	6	3	18	8	428
70	303	89	48	10	1	13	18	482

Contd....



#### **Polling Station Level Election Results**

Winner, Runner-up and 3rd Party Position & Winning Margin According to Polling Stations in Worli Assembly in Assembly Election (AE) under Mumbai South Parliamentary Constituency in Maharashtra (2019)

Polling Station Number	Winner Party	Winner Votes (%)	Runner- up Party	Runner- up Votes (%)	Winning Margin Votes (%)	Third Party	Third Party Votes (%)	Other Votes (%)
71	SHS	224 (80)	NCP	24 (8.57)	200 (71.43)	IND (AWB)	3 (1.07)	29 (10.36)
72	SHS	328 (72.25)	NCP	68 (14.98)	260 (57.27)	VBA	9 (1.98)	49 (10.79)
73	SHS	292 (52.9)	NCP	120 (21.74)	172 (31.16)	VBA	109 (19.75)	31 (5.62)
74	SHS	381 (79.54)	NCP	52 (10.86)	329 (68.68)	IND (AWB)	10 (2.09)	36 (7.52)
75	SHS	479 (81.46)	NCP	51 (8.67)	428 (72.79)	VBA	15 (2.55)	43 (7.31)
76	SHS	297 (57.01)	NCP	154 (29.56)	143 (27.45)	VBA	41 (7.87)	29 (5.57)
77	SHS	229 (42.49)	VBA	141 (26.16)	88 (16.33)	NCP	131 (24.3)	38 (7.05)
78	SHS	423 (78.92)	NCP	80 (14.93)	343 (63.99)	VBA	3 (0.56)	30 (5.6)
79	SHS	586 (76.4)	NCP	107 (13.95)	479 (62.45)	VBA	24 (3.13)	50 (6.52)
80	SHS	543 (75)	NCP	91 (12.57)	452 (62.43)	VBA	51 (7.04)	39 (5.39)
81	SHS	313 (62.35)	VBA	94 (18.73)	219 (43.62)	NCP	73 (14.54)	22 (4.38)
82	SHS	326 (59.27)	VBA	101 (18.36)	225 (40.91)	NCP	89 (16.18)	34 (6.18)
83	SHS	314 (82.41)	NCP	42 (11.02)	272 (71.39)	VBA	5 (1.31)	20 (5.25)
84	SHS	304 (54.38)	NCP	176 (31.48)	128 (22.9)	VBA	44 (7.87)	35 (6.26)
85	NCP	229 (38.1)	SHS	228 (37.94)	1 (0.16)	VBA	116 (19.3)	28 (4.66)
86	SHS	304 (87.61)	NCP	17 (4.9)	287 (82.71)	IND (ARLT)	2 (0.58)	24 (6.92)
87	SHS	351 (61.69)	NCP	142 (24.96)	209 (36.73)	VBA	35 (6.15)	41 (7.21)
88	SHS	293 (69.6)	NCP	77 (18.29)	216 (51.31)	VBA	22 (5.23)	29 (6.89)
89	NCP	239 (52.88)	VBA	117 (25.88)	122 (27)	SHS	79 (17.48)	17 (3.76)
90	NCP	155 (42.94)	VBA	110 (30.47)	45 (12.47)	SHS	81 (22.44)	15 (4.16)
91	SHS	424 (84.13)	NCP	54 (10.71)	370 (73.42)	BSP	2 (0.4)	24 (4.76)
92	SHS	325 (77.75)	NCP	71 (16.99)	254 (60.76)	VBA	4 (0.96)	18 (4.31)
93	SHS	409 (85.21)	NCP	44 (9.17)	365 (76.04)	BSP	2 (0.42)	25 (5.21)
94	SHS	442 (84.03)	NCP	35 (6.65)	407 (77.38)	VBA	4 (0.76)	45 (8.56)
95	SHS	467 (90.5)	NCP	30 (5.81)	437 (84.69)	VBA	3 (0.58)	16 (3.1)
96	SHS	475 (83.33)	NCP	67 (11.75)	408 (71.58)	VBA	6 (1.05)	22 (3.86)
97	SHS	365 (71.43)	NCP	91 (17.81)	274 (53.62)	VBA	31 (6.07)	24 (4.7)
98	SHS	501 (83.36)	NCP	62 (10.32)	439 (73.04)	VBA	8 (1.33)	30 (4.99)
99	VBA	243 (39.07)	SHS	221 (35.53)	22 (3.54)	NCP	123 (19.77)	35 (5.63)
100	SHS	288 (55.17)	NCP	117 (22.41)	171 (32.76)	VBA	92 (17.62)	25 (4.79)
101	VBA	234 (45.35)	SHS	156 (30.23)	78 (15.12)	NCP	101 (19.57)	25 (4.84)
102	SHS	321 (82.31)	NCP	33 (8.46)	288 (73.85)	VBA	13 (3.33)	23 (5.9)
103	SHS	434 (74.96)	NCP	87 (15.03)	347 (59.93)	VBA	20 (3.45)	38 (6.56)
104	SHS	258 (51.81)	NCP	149 (29.92)	109 (21.89)	VBA	53 (10.64)	38 (7.63)
105	SHS	452 (83.24)	NCP	33 (6.08)	419 (77.16)	IND (AWB)	5 (0.92)	53 (9.76)

Contd....



#### **DISCLAIMER**

The Terms of Use and Disclaimer of Datanet India Private Limited (hereinafter referred to as "Datanet") for use of this analysis report of **Worli Assembly Constituency (Worli Vidhan Sabha)**:-

- 1. **Assembly Factbook™** is a Registered Trade Mark owned by Datanet.
- 2. All the maps are sketched and graphical representation only and have not been drawn to the scale and also not to represent the actual geographical area or boundary of the unit.
- 3. The data for the aforesaid analysis is based on authentic sources and has been culled from the various publications of Census, CSO and NSSO for district and block level data, various central and state government departments, Central & State Elections Commissions and the concerned Returning Officers' releases, Electoral Rolls, Election results and allied publications, internal assessment, surveys, estimates and analysis. Therefore, certain adjustment of data at micro level may have been done to arrive closer to the macro data.
- 4. Data have been provided on an "As Is" and "As AVAILABLE" basis
- 5. The colours shown in the maps or diagram and charts of a particular party, alliance or AC are indicative and do not represent them.
- 6. This publication which includes maps, sheets, graphs and data would be the property under copyright of Datanet only. The user may use these for its internal study, analysis and research purposes. It's public display, re-selling or any commercial uses by the user are not allowed.
- 7. Datanet has taken due care and caution in compilation and processing of data and allied information, but does not guarantee the accuracy, adequacy or completeness of any information/analysis and will be not responsible for any errors or omissions or for the results obtained from the use of such information/analysis.
- 8. All the contents for the publication have been culled from various authentic sources and Datanet reasonably believes such sources to be reliable, but does not make any representations, express or implied as to the accuracy or fitness of use of such information. The information or contents of the information/analysis do not constitute advice and should not be relied upon in making (or refraining from making) any decision. Any reliance placed upon the information provided by Datanet is the sole responsibility and strictly at the user's risk.
- 9. In no event will Datanet be liable for any damages (including, without limitation, damages for loss of business projects, or loss of profits) arising in contract, tort or otherwise from the use of or inability to use any of its contents, or from any action taken (or refrained from being taken) as a result of using the analysis or any of its contents. Datanet its directors, owners, editors, officials, employees, distributor and agents or any associate will not be liable for any errors in the information contained or any consequences arising from the use of the contents of the provided information/analysis.
- 10. If any provision of these terms and conditions is held invalid or illegal or unenforceable for any reason by any court of competent jurisdiction, such provision shall be severed and the remainder of provisions of the terms and conditions shall continue in full force and effect as if the Term of Use had been executed with the invalid, illegal or unenforceable provision eliminated.
- 11. If there are any discrepancies in the information provided, please bring it to attention of Datanet for suitable rectification measures.

# **Buy Online This Complete Book At**

# **Datanet India eBooks Store**

www.indiastatpublications.com

or go directly at

http://www.indiastatpublications.com/ Assembly\_factbook/Maharashtra/Mumbai\_South/ Worli 1 indiastatelections

