

Maharashtra **Assembly Factbook**[™] Parvati Assembly Constituency



Key Electoral Data of Parvati Assembly Constituency (Vidhan Sabha)



Maharashtra Assembly Factbook[™] Parvati Assembly Constituency



Parvati Vidhan Sabha

Editor & Director

Dr. R.K. Thukral

Research Editor

Dr. Shafeeq Rahman

Compiled, Researched and Published by

Datanet India Pvt. Ltd. D-100, 1st Floor, Okhla Industrial Area, Phase-I, New Delhi- 110020. Ph.: 91-11- 43580781-84 Email : support@indiastatpublications.com Website : www.indiastatelections.com

Online Book Store :

www.indiastatpublications.com

Report No. : AFB/MH-212-0125

ISBN: 978-93-5293-318-1

First Edition : January, 2018

Eighth Updated Edition : January, 2025

Price : Rs.11500/-

US\$ 310

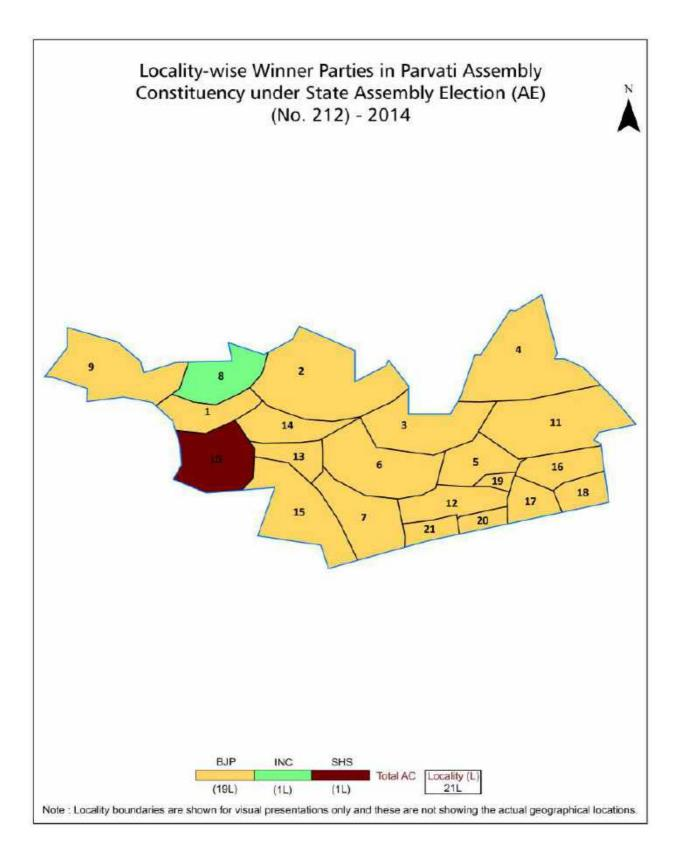
© Datanet India Pvt. Ltd.

All rights reserved. No part of this book may be reproduced, stored in a retrieval system or transmitted in any form or by any means, mechanical photocopying, photographing, scanning, recording or otherwise without the prior written permission of the publisher. Please refer to Disclaimer at page no. 185 for the use of this publication.

Printed in India

No.	Particulars	Page No.
1	Introduction Assembly Constituency - (Vidhan Sabha) at a Glance Features of Assembly as per Delimitation Commission of India (2008)	1-2
2	Location and Political Maps Location Map Boundaries of Assembly Constituency - (Vidhan Sabha) in District Boundaries of Assembly Constituency under Parliamentary Constituency - (Lok Sabha) Locality-wise Winner Parties- 2024-PE, 2024- AE, 2019-PE, 2019-AE, 2014-PE and 2014-AE	3-10
3	Administrative Setup (2011) District Sub-district Towns Villages Inhabited Villages Uninhabited Villages Village Panchayat Intermediate Panchayat	11
4	Demographics (2011) Population Households Rural/Urban Population Sex Ratio (Total & 0-6 Years) Religious Population Social Population Literacy Rate	12
5	Electoral Features Important Dates of Last Elections Held Electors by Gender Service Electors Voters Voters Turnout Polling Stations & Average Number of Electors per Polling Station Electors by Age Group Present Elected Representatives	13-18
6	Historical Summary Election Results Vote Share of Major Parties Winning Margin (Number & Percentage) Polarity of Parties Summary Result of Assembly Segment of Parliamentary Elections 2024, 2019, 2014, 2009, 2004 and 1999 Summary Result of Assembly Elections 2024, 2019, 2014, 2009, 2004, 1999, 1995, 1990, 1985, 1980 & 1970	19-39
7	Polling Station Level Election Results Name and Number of Polling Station 2024-PE, 2024-AE, 2019-PE, 2019-AE, 2014-PE and 2014-AE Polling Station-wise Electors, Voters & Voters Turnout 2024-PE, 2024-AE, 2019-PE, 2019-AE, 2014-PE and 2014-AE Polling Station wise Elections Results 2024-PE, 2024-AE, 2019-PE, 2019-AE, 2014-PE & 2014	40-178 -AE
8	Share of Assembly Constituency - (Vidhan Sabha) in State, District and Parliamentary Constituency - (Lok Sabha)	179
9	Abbreviation & Sources	182-183
10	Disclaimer	185

Location & Political Map



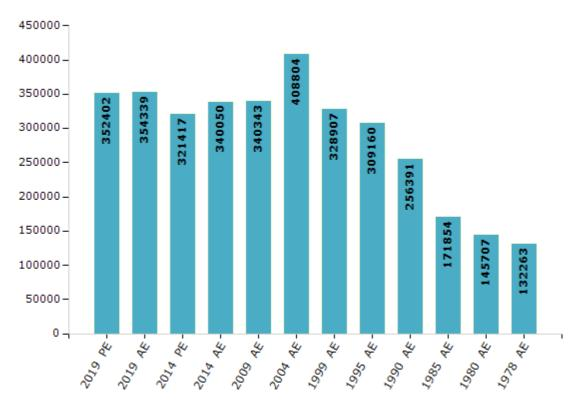


Electoral Features

Electors by Male & Female

Year	Male	Female	Others	Total	Year	Male	Female	Others	Total
2019 PE	181622	170734	46	352402	1999 AE	168974	159933	-	328907
2019 AE	182412	171881	46	354339	1995 AE	157095	152065	-	309160
2014 PE	166783	154631	3	321417	1990 AE	134499	121892	-	256391
2014 AE	175762	164285	3	340050	1985 AE	89656	82198	-	171854
2009 PE	-	-	-	-	1980 AE	77092	68615	-	145707
2009 AE	177602	162741	-	340343	1978 AE	69064	63199	-	132263
2004 PE	-	-	-	-	1972 AE	-	-	-	-
2004 AE	214744	194060	-	408804	1967 AE	-	-	-	-
1999 PE	-	-	-	-	1962 AE	-	-	-	-

Number of Electors



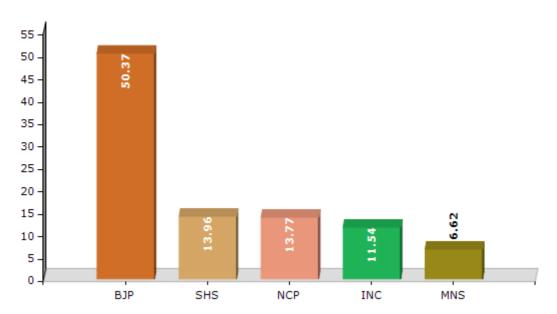
Note : AE : Assembly Election, PE : Assembly Segment of Parliamentary Election



Historical Summary Election Results

Summary Result of Assembly Election - 2014

Candidate Name	Party	Votes	Votes %
Misal Madhuri Satish	BJP	95583	50.37
Taware Sachin (Anna) Sham	SHS	26493	13.96
Jagtap Subhash Digambar	NCP	26124	13.77
Abhay Chhajed	INC	21907	11.54
Sandip Babanrao Landge	MNS	12563	6.62
Anil Maruti Jadhav	IND	1821	0.96
Palkhe Ram Laxman	BSP	1674	0.88
Ananta Vishnupant Darvatkar	BMUP	508	0.27
Arun Gorakh Aarane	ВВМ	369	0.19
Hanumant Ramrao Gaikwad	IND	304	0.16
Shaikh Farukh Bashir	НЈР	212	0.11
Santosh Murlidhar Fadke	IND	181	0.1
Yabes Alias Amol Shamuvel Tujare	IND	130	0.07
Shaikh Munni Altaf	IND	123	0.06
	ΝΟΤΑ	1774	0.93



Votes Percentage of Top Parties - 2014





Polling Station Level Election Results

Number and Name of Polling Stations (PS) (2019 AE)

Number of Polling Stations	Name of Polling Stations	N P S
1	Satyanarayan Shivlal Aagarawal English Medium School Shivshankar Sah. Grih So. Talmajala Kholi No. 1	22
2	Satyanarayan Shivlal Aagarawal English Medium School Shivshankar Sah. Grih So. Talmajala Kholi No. 2	23
3	Satyanarayan Shivlal Aagarawal English Medium School Shivshankar Sah. Grih So. Talmajala Kholi No. 3	24
4	Rao Saheb Patvardhan Vidyalay Kholi. No. 1 Talamajala Saneguruji Smarak Dandekar Pul Pune	25
5	Rao Saheb Patvardhan Vidyalay Kholi. No. 2 Talamajala Saneguruji Smarak Dandekar Pul Pune	26
6	Rao Saheb Patvardhan Vidyalay Kholi. No. 3 Talamajala Saneguruji Smarak Dandekar Pul Pune	27
7	Rao Saheb Patvardhan Vidyalay Kholi. No. 4 Talamajala Saneguruji Smarak Dandekar Pul Pune	28
8	Rao Saheb Patvardhan Vidyalay Kholi. No.5 Talamajala Saneguruji Smarak Dandekar Pul Pune	29
9	Rao Saheb Patvardhan Vidyalay Kholi. No. 6 Talamajala Saneguruji Smarak Dandekar Pul Pune	30
10	Rao Saheb Patvardhan Vidyalay Kholi. No.7 Talamajala Saneguruji Smarak Dandekar Pul Pune	31
11	Rao Saheb Patvardhan Vidyalay Kholi. No. 8 Talamajala Saneguruji Smarak Dandekar Pul Pune	32
12	Rao Saheb Patvardhan Vidyalay Kholi. No. 9 Talamajala Saneguruji Smarak Dandekar Pul Pune	33
13	Rao Saheb Patvardhan Vidyalay Kholi. No. 10 Talamajala Saneguruji Smarak Dandekar Pul Pune	34
14	Rao Saheb Patvardhan Vidyalay Kholi. No. 11 Talamajala Saneguruji Smarak Dandekar Pul Pune	35
15	Rao Saheb Patvardhan Vidyalay Kholi. No. 1 Pahila Majala Saneguruji Smarak Dandekar Pul Pune	36
16	Satyanarayan Shivlal Aagarawal English Medium School Shivshankar Sah. Grih So. Ground Floor Room No.4	37
17	Satyanarayan Shivlal Aagarawal English Medium School Shivshankar Sah. Grih So. Ground Floor Room No.5	38
18	Satyanarayan Shivlal Aagarawal English Medium School Shivshankar Sah. Grih So. Ground Floor Room No. 6	39
19	Satyanarayan Shivlal Aagarawal English Medium School Shivshankar Sah. Grih So. Pahila Majla Kholi No. 1	40
20	Satyanarayan Shivlal Aagarawal English Medium School Shivshankar Sah. Grih So.Pahila Majla Kholi No. 2	41
21	M. N. Pa. Shala No. 25/31 Mulinchi Maharshi Annasaheb Shinde Vidhya Mandir Ghorpade Udyan Ghorpade Tal Majala Kho Kr.1	42

Number of Polling Stations	Name of Polling Stations
22	M. N. Pa. Shala No. 25/31 Mulinchi Maharshi Annasaheb Shinde Vidhya Mandir Ghorpade Udyan Ghorpade Tal Majala Kho Kr.2
23	M. N. Pa. Shala No. 25/31 Mulinchi Maharshi Annasaheb Shinde Vidhya Mandir Ghorpade Udyan Ghorpade Tal Majala Kho Kr.3
24	M. N. Pa. Shala No. 25/31 Mulinchi Maharshi Annasaheb Shinde Vidhya Mandir Ghorpade Udyan Ghorpade Tal Majala Kho Kr.4
25	M. N. Pa. Shala No. 25/31 Mulinchi Maharshi Annasaheb Shinde Vidhya Mandir Ghorpade Udyan Ghorpade Tal Majala Kho Kr.5
26	M. N. Pa. Shala No. 25/31 Maharshi Annasaheb Shinde Vidhya Mandir Ghorpade Udyan Ghorpade Tal Majala Kho Kr.6
27	M. N. Pa. Shala No. 25/31 Mulinchi Maharshi Annasaheb Shinde Vidhya Mandir Ghorpade Udyan Ghorpade Tal Majala Kho Kr.7
28	M. N. Pa. Shala No. 25/31Mulinchi Maharshi Annasaheb Shinde Vidhya Mandir Ghorpade Udyan Ghorpade Tal Majala Kho Kr. 8
29	M. N. Pa. Shala No. 25/31 Mulinchi Maharshi Annasaheb Shinde Vidhya Mandir Ghorpade Udyan Ghorpade Tal Majala Kho Kr.9
30	Maharashtra Mandalache Seth Dagadusheth Katariya High School Kho. No. N 1 Tal Majla Mukundanagar Gultekadi
31	Maharashtra Mandalache Seth Dagadusheth Katariya High School Tal Majla Kho. No. 2 Mukundanagar Gulatekadi
32	Maharashtra Mandalache Seth Dagadusheth Katariya High School Kho. No. N 3 Tal Majla Mukundanagar Gulatekadi
33	Maharashtra Mandalache Seth Dagadusheth Katariya High School Kho. No. N 4 Tal Majla Mukundanagar Gulatekadi
34	Maharashtra Mandalache Seth Dagadusheth Katariya High School Kho. No. N 5Tal Majla Mukundanagar Gulatekadi
35	Maharashtra Mandalache Seth Dagadusheth Katariya High School Kho. No. 6 Tal Majla Mukundanagar Gulatekadi
36	Maharashtra Mandalache Seth Dagadusheth Katariya High School Kho. No. 7 Tal Majla Mukundanagar Gulatekadi
37	Maharashtra Mandalache Seth Dagadusheth Katariya High School Kho. No.8 Talmajla Mukundanagar Gulatekadi
38	Maharashtra Mandalache Seth Dagadusheth Katariya High School Kho. No. N 9 Talmjla, Mukundanagar Gulatekadi
39	Maharashtra Mandalache Seth Dagadusheth Katariya High School, Mukundanagar Gulatekadiground Floor Room No, 10
40	Maharashtra Mandalache Seth Dagadusheth Katariya High School Ground Floor Room No.11 Mukund Nagar Gultekdi
41	Kamlabai Shivaramapant Damle Prashala Mukudanagar Gulatekadi Tala Majala Kholi Kr 1
42	Kamlabai Shivaramapant Damle Prashala Mukudanagar Gulatekadi Talam Ajala Kholi Kr 2

Contd....

Polling Station Level Election Results

Polling Station-wise Votes Secured by Overall Top Five Parties in Parvati Assembly in Assembly Election (AE) under Pune Parliamentary Constituency in Maharashtra (2019)

Number of Polling Station	Winner - Madhuri Satish Misal (BJP)	Runner- up - Ashwini Nitin Kadam (NCP)	3rd - Rushikesh Manohar Nangarepatil (VBA)	4th - Ravi Kshirsagar (BSP)	5th - Bhagle Shatayu Sidram (BMUP)	ΝΟΤΑ	Other	Total Votes Secured
36	212	207	36	13	31	18	16	533
37	342	61	1	1	0	6	1	412
38	521	74	4	1	0	11	1	612
39	94	338	2	9	5	4	5	457
40	149	286	19	13	5	16	20	508
41	127	262	18	9	6	6	13	441
42	130	284	26	17	9	6	17	489
43	329	139	10	2	1	16	3	500
44	355	95	4	2	0	12	2	470
45	156	409	30	18	12	4	11	640
46	263	144	22	3	0	8	5	445
47	382	141	17	2	0	6	3	551
48	467	241	4	4	1	14	1	732
49	426	223	1	4	1	15	4	674
50	328	238	7	3	0	18	7	601
51	217	273	4	2	2	12	9	519
52	239	320	13	8	1	11	8	600
53	421	186	26	1	5	23	9	671
54	340	259	2	2	1	24	10	638
55	246	241	4	1	0	11	3	506
56	149	216	4	4	0	8	4	385
57	112	211	4	2	1	11	5	346
58	327	401	20	6	6	8	17	785
59	281	262	24	2	12	19	4	604
60	215	91	42	1	1	6	5	361
61	158	122	98	4	1	7	7	397
62	344	74	8	2	0	15	4	447
63	400	101	43	7	1	20	7	579
64	458	91	8	0	0	16	5	578
65	486	134	41	5	0	13	5	684
66	698	89	10	1	0	13	7	818
67	497	84	34	3	0	14	4	636
68	675	122	4	3	0	15	4	823
69	357	202	114	5	3	16	7	704
70	347	186	110	9	0	12	6	670

Contd....

Polling Station Level Election Results

indiastatelections

Winner, Runner-up and 3rd Party Position & Winning Margin According to Polling Stations in Parvati Assembly in Assembly Election (AE) under Pune Parliamentary Constituency in Maharashtra (2019)

Polling Station Number	Winner Party	Winner Votes (%)	Runner- up Party	Runner- up Votes (%)	Winning Margin Votes (%)	Third Party	Third Party Votes (%)	Other Votes (%)
71	BJP	266 (46.83)	NCP	232 (40.85)	34 (5.98)	VBA	37 (6.51)	33 (5.81)
72	NCP	162 (46.15)	BJP	133 (37.89)	29 (8.26)	VBA	40 (11.4)	16 (4.56)
73	NCP	224 (43.41)	BJP	209 (40.5)	15 (2.91)	VBA	54 (10.47)	29 (5.62)
74	BJP	118 (45.74)	NCP	109 (42.25)	9 (3.49)	VBA	21 (8.14)	10 (3.88)
75	BJP	202 (50.75)	NCP	159 (39.95)	43 (10.8)	VBA	16 (4.02)	21 (5.28)
76	BJP	196 (45.37)	NCP	175 (40.51)	21 (4.86)	VBA	39 (9.03)	22 (5.09)
77	NCP	191 (42.26)	BJP	185 (40.93)	6 (1.33)	VBA	57 (12.61)	19 (4.2)
78	NCP	167 (46.65)	BJP	144 (40.22)	23 (6.43)	VBA	34 (9.5)	13 (3.63)
79	NCP	304 (39.23)	BJP	278 (35.87)	26 (3.36)	VBA	138 (17.81)	55 (7.1)
80	NCP	242 (38.97)	BJP	206 (33.17)	36 (5.8)	VBA	121 (19.48)	52 (8.37)
81	NCP	149 (40.27)	BJP	128 (34.59)	21 (5.68)	VBA	70 (18.92)	23 (6.22)
82	NCP	253 (47.65)	BJP	234 (44.07)	19 (3.58)	VBA	20 (3.77)	24 (4.52)
83	BJP	366 (52.81)	NCP	297 (42.86)	69 (9.95)	VBA	7 (1.01)	23 (3.32)
84	BJP	350 (63.87)	NCP	180 (32.85)	170 (31.02)	VBA	4 (0.73)	14 (2.55)
85	BJP	155 (48.59)	NCP	138 (43.26)	17 (5.33)	VBA	15 (4.7)	11 (3.45)
86	BJP	364 (64.08)	NCP	182 (32.04)	182 (32.04)	VBA	4 (0.7)	18 (3.17)
87	BJP	186 (49.6)	NCP	172 (45.87)	14 (3.73)	VBA	5 (1.33)	12 (3.2)
88	BJP	313 (53.41)	NCP	240 (40.96)	73 (12.45)	VBA	12 (2.05)	21 (3.58)
89	BJP	312 (48.75)	NCP	277 (43.28)	35 (5.47)	VBA	23 (3.59)	28 (4.38)
90	BJP	354 (58.9)	NCP	222 (36.94)	132 (21.96)	AAP	3 (0.5)	22 (3.66)
91	BJP	442 (65.1)	NCP	207 (30.49)	235 (34.61)	VBA	9 (1.33)	21 (3.09)
92	NCP	248 (47.6)	BJP	242 (46.45)	6 (1.15)	VBA	8 (1.54)	23 (4.41)
93	NCP	343 (51.73)	BJP	286 (43.14)	57 (8.59)	IND (RAN)	5 (0.75)	29 (4.37)
94	BJP	278 (48.1)	NCP	266 (46.02)	12 (2.08)	VBA	16 (2.77)	18 (3.11)
95	NCP	278 (48.26)	BJP	227 (39.41)	51 (8.85)	VBA	34 (5.9)	37 (6.42)
96	BJP	229 (46.45)	NCP	217 (44.02)	12 (2.43)	VBA	17 (3.45)	30 (6.09)
97	NCP	297 (49.5)	BJP	262 (43.67)	35 (5.83)	VBA	8 (1.33)	33 (5.5)
98	NCP	189 (50.13)	BJP	158 (41.91)	31 (8.22)	VBA	12 (3.18)	18 (4.77)
99	BJP	211 (50.12)	NCP	193 (45.84)	18 (4.28)	VBA	7 (1.66)	10 (2.38)
100	NCP	239 (47.99)	BJP	225 (45.18)	14 (2.81)	VBA	6 (1.2)	28 (5.62)
101	NCP	281 (54.25)	BJP	191 (36.87)	90 (17.38)	VBA	17 (3.28)	29 (5.6)
102	NCP	292 (61.22)	BJP	149 (31.24)	143 (29.98)	VBA	12 (2.52)	24 (5.03)
103	NCP	346 (48.12)	BJP	190 (26.43)	156 (21.69)	VBA	123 (17.11)	60 (8.34)
104	BJP	240 (43.96)	NCP	239 (43.77)	1 (0.19)	VBA	27 (4.95)	40 (7.33)
105	BJP	288 (50.35)	NCP	242 (42.31)	46 (8.04)	VBA	7 (1.22)	35 (6.12)

Contd....

131

DISCLAIMER

The Terms of Use and Disclaimer of Datanet India Private Limited (hereinafter referred to as "Datanet") for use of this analysis report of **Parvati Assembly Constituency (Parvati Vidhan Sabha)** :-

- 1. **Assembly Factbook**[™] is a Registered Trade Mark owned by Datanet.
- 2. All the maps are sketched and graphical representation only and have not been drawn to the scale and also not to represent the actual geographical area or boundary of the unit.
- 3. The data for the aforesaid analysis is based on authentic sources and has been culled from the various publications of Census, CSO and NSSO for district and block level data, various central and state government departments, Central & State Elections Commissions and the concerned Returning Officers' releases, Electoral Rolls, Election results and allied publications, internal assessment, surveys, estimates and analysis. Therefore, certain adjustment of data at micro level may have been done to arrive closer to the macro data.
- 4. Data have been provided on an "As Is" and "As AVAILABLE" basis
- 5. The colours shown in the maps or diagram and charts of a particular party, alliance or AC are indicative and do not represent them.
- 6. This publication which includes maps, sheets, graphs and data would be the property under copyright of Datanet only. The user may use these for its internal study, analysis and research purposes. It's public display, re-selling or any commercial uses by the user are not allowed.
- 7. Datanet has taken due care and caution in compilation and processing of data and allied information, but does not guarantee the accuracy, adequacy or completeness of any information/analysis and will be not responsible for any errors or omissions or for the results obtained from the use of such information/analysis.
- 8. All the contents for the publication have been culled from various authentic sources and Datanet reasonably believes such sources to be reliable, but does not make any representations, express or implied as to the accuracy or fitness of use of such information. The information or contents of the information/analysis do not constitute advice and should not be relied upon in making (or refraining from making) any decision. Any reliance placed upon the information provided by Datanet is the sole responsibility and strictly at the user's risk.
- 9. In no event will Datanet be liable for any damages (including, without limitation, damages for loss of business projects, or loss of profits) arising in contract, tort or otherwise from the use of or inability to use any of its contents, or from any action taken (or refrained from being taken) as a result of using the analysis or any of its contents. Datanet its directors, owners, editors, officials, employees, distributor and agents or any associate will not be liable for any errors in the information contained or any consequences arising from the use of the contents of the provided information/analysis.
- 10. If any provision of these terms and conditions is held invalid or illegal or unenforceable for any reason by any court of competent jurisdiction, such provision shall be severed and the remainder of provisions of the terms and conditions shall continue in full force and effect as if the Term of Use had been executed with the invalid, illegal or unenforceable provision eliminated.
- 11. If there are any discrepancies in the information provided, please bring it to attention of Datanet for suitable rectification measures.

Buy Online This Complete Book At

Datanet India eBooks Store

www.indiastatpublications.com

or go directly at

http://www.indiastatpublications.com/ Assembly_factbook/Maharashtra/Pune/ Parvati

Indiastatelections

