

Maharashtra

Assembly Factbook™

Hadapsar Assembly Constituency



Key Electoral Data of Hadapsar Assembly Constituency (Vidhan Sabha)



Maharashtra Assembly Factbook™

Hadapsar Assembly Constituency



Hadapsar Vidhan Sabha

Editor & Director

Dr. R.K. Thukral

Research Editor

Dr. Shafeeq Rahman

Compiled, Researched and Published by

Datanet India Pvt. Ltd.

D-100, 1st Floor,

Okhla Industrial Area, Phase-I,

New Delhi- 110020.

Ph.: 91-11- 43580781-84

Email: support@indiastatpublications.com Website: www.indiastatelections.com

Online Book Store:

www.indiastatpublications.com

Report No.: AFB/MH-213-0125

ISBN: 978-93-5293-223-8

First Edition: January, 2018

Eighth Updated Edition: January, 2025

Price: Rs.11500/-

US\$ 310

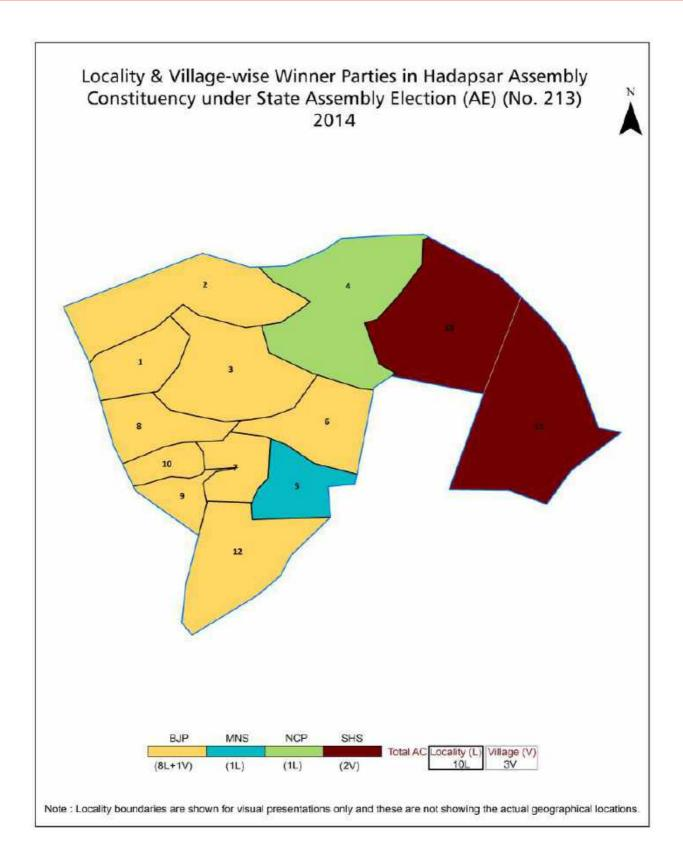
© Datanet India Pvt. Ltd.

All rights reserved. No part of this book may be reproduced, stored in a retrieval system or transmitted in any form or by any means, mechanical photocopying, photographing, scanning, recording or otherwise without the prior written permission of the publisher. Please refer to Disclaimer at page no. 220 for the use of this publication.

Printed in India

| No. | Particulars | Page No. |
|-----|--|----------|
| 1 | Introduction Assembly Constituency - (Vidhan Sabha) at a Glance Features of Assembly as per Delimitation Commission of India (2008) | 1-2 |
| 2 | Location and Political Maps Location Map Boundaries of Assembly Constituency - (Vidhan Sabha) in District Boundaries of Assembly Constituency under Parliamentary Constituency - (Lok Sabha) Locality & Village-wise Winner Parties- 2024- PE, 2024-AE, 2019-PE, 2019-AE, 2014-PE and 2014-AE | 3-10 |
| 3 | Administrative Setup (2011) District Sub-district Towns Villages Inhabited Villages Uninhabited Villages Village Panchayat Intermediate Panchayat | 11-13 |
| 4 | Demographics (2011) Population Households Rural/Urban Population Villages by Population Size Sex Ratio (Total & 0-6 Years) Religious Population Social Population Literacy Rate | 14-15 |
| 5 | Electoral Features Important Dates of Last Elections Held Electors by Gender Service Electors Voters Voters Turnout Polling Stations & Average Number of Electors per Polling Station Electors by Age Group Present Elected Representatives | 16-21 |
| 6 | Historical Summary Election Results Vote Share of Major Parties Winning Margin (Number & Percentage Polarity of Parties Summary Result of Assembly Segment of Parliamentary Elections 2024, 2019, 2014 and 2009 Summary Result of Assembly Elections 2024, 2019, 2014 and 2009 | 22-31 |
| 7 | Polling Station Level Election Results Name and Number of Polling Station 2024-PE, 2024-AE, 2019-PE, 2019-AE, 2014-PE and 2014-AE Polling Station-wise Electors, Voters & Voters Turnout 2024-PE, 2024-AE, 2019-PE, 2019-AE, 2014-PE and 2014-AE Polling Station wise Elections Results 2024-PE, 2024-AE, 2019-PE, 2019-AE, 2014-PE & 2014- | า |
| 8 | Share of Assembly Constituency Share of Assembly Constituency - (Vidhan Sabha) in State, District and Parliamentary Constituency - (Lok Sabha) | 200 |
| 9 | Socio-Economic Amenities (2011) Access to Administrative Units Agricultural, Manufacturing and Industrial Commodities Demographic Indicators Education Health & Manpower Drinking Water Supply Sanitation Entertainment and Recreations Infrastructure Power Food Allocation Distribution and Marketing of Agriculture Commodities Infrastructure Transport and Road Infrastructure Communication Banking and Financial Services Land Use Irrigation Source | 202-215 |
| 10 | Abbreviation & Sources | 217-218 |
| 11 | Disclaimer | 220 |

Location & Political Map





Administrative Setup

List of Village Panchayat & Intermediate Panchayat (Block) Name - 2011

| Village Name | Village Panchayat Name | Intermediate Panchayat Name |
|---------------------------|--------------------------|--------------------------------|
| Hadapsar (N.V.) | Sadesatranali (Hadapsar) | Haveli |
| Keshavnagar-Mundwa (N.V.) | - | Pune |
| Manjari Bk (N.V.) | Manjari | Haveli |

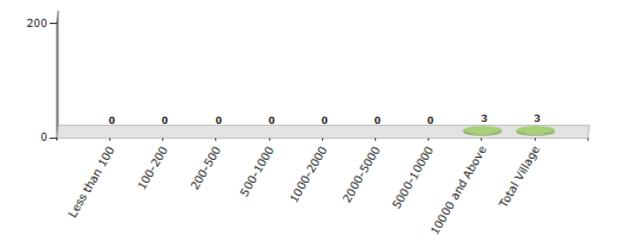


Demographics

Number of Villages by Population Size - 2011

| Less than 100 | 100- 200 | 200- 500 | 500- 1000 | 1000- 2000 | 2000- 5000 | 5000- 10000 | 10000 and Above | Total Village |
|---------------------|-------------|-------------|--------------|---------------|---------------|----------------|-----------------------|------------------|
| 0 | 0 | 0 | 0 | 0 | 0 | 0 | 3 | 3 |

Number of Villages by Population Size - 2011

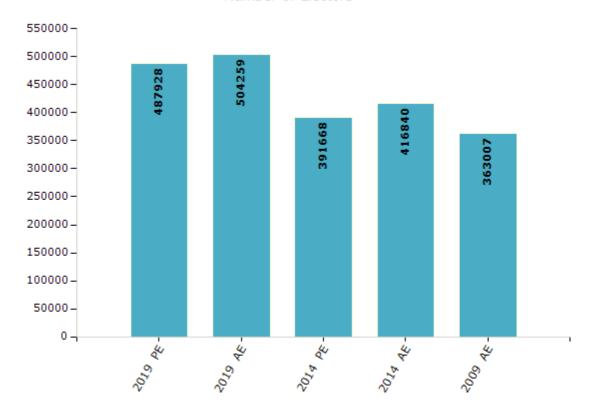


Electoral Features

Electors by Male & Female

| Year | Male | Female | Others | Total | Year | Male | Female | Others | Tot |
|---------|--------|--------|--------|--------|---------|------|--------|--------|-----|
| 2019 PE | 258474 | 229432 | 22 | 487928 | 1999 AE | - | - | - | |
| 2019 AE | 266882 | 237353 | 24 | 504259 | 1995 AE | - | - | - | |
| 2014 PE | 209065 | 182592 | 11 | 391668 | 1990 AE | - | - | - | |
| 2014 AE | 221868 | 194961 | 11 | 416840 | 1985 AE | - | - | - | |
| 2009 PE | - | - | - | - | 1980 AE | - | - | - | |
| 2009 AE | 193652 | 169355 | - | 363007 | 1978 AE | - | - | - | |
| 2004 PE | - | - | - | - | 1972 AE | - | - | - | |
| 2004 AE | - | - | - | - | 1967 AE | - | - | - | |
| 1999 PE | - | - | - | - | 1962 AE | - | - | - | |

Number of Electors



 $\textbf{Note:} \ \mathsf{AE:} \ \mathsf{Assembly} \ \mathsf{Election}, \ \mathsf{PE:} \ \mathsf{Assembly} \ \mathsf{Segment} \ \mathsf{of} \ \mathsf{Parliamentary} \ \mathsf{Election}$

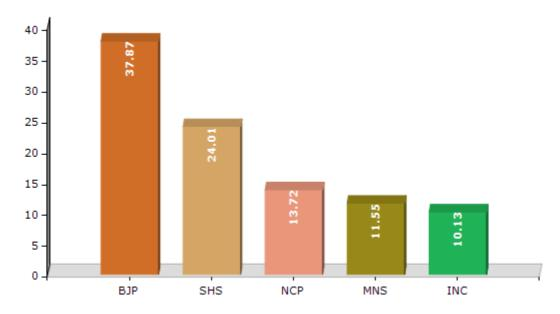


Historical Summary Election Results

Summary Result of Assembly Election - 2014

| Candidate Name | Party | Votes | Votes % |
|--|-------|-------|---------|
| Tilekar Yogesh Kundalik | ВЈР | 82629 | 37.87 |
| Baber Mahadev Ramchandra | SHS | 52381 | 24.01 |
| Chetan Vitthal Tupe | NCP | 29947 | 13.72 |
| Bhangire Pramod Alias Nana Vasant | MNS | 25206 | 11.55 |
| Chandrakant Alias Balasaheb Shivarkar | INC | 22100 | 10.13 |
| Gaikwad Ramesh Narayan | BSP | 2064 | 0.95 |
| Mahesh Bhagwan Nalawade | IND | 618 | 0.28 |
| Shaikh Aasma Jalal | IND | 470 | 0.22 |
| Sayyad Raj Faiyaz Mushtak | IND | 267 | 0.12 |
| Shaikh Altaf Karim | IND | 243 | 0.11 |
| Ujwala Ganesh Gurav | НЈР | 237 | 0.11 |
| Rajendra Govind Salve | IND | 210 | 0.1 |
| Sanjay Bakelal Shah | SNS | 129 | 0.06 |
| Chandarshekhar Alias Balasaheb D. Thorat | IND | 86 | 0.04 |
| | NOTA | 1610 | 0.74 |

Votes Percentage of Top Parties - 2014



Polling Station Level Election Results

Number and Name of Polling Stations (PS) (2019 AE)

| Number of Polling Stations | Name of Polling Stations | Number of Polling Stations | Name of Polling Stations |
|----------------------------|--|----------------------------|--|
| 1 | Pune Manpa Shala No. 53/20/104 Rajshri Shahu Maharaj Prathamik Vidyalaya | 21 | Phule Education Society Pune Sanchalit Adarsh Madhymik School Kodare Nagar (Keshav Nagar) |
| 2 | Pune Manpa Shala No. 53/20/104 Rajshri Shahu Maharaj Prathamik Vidyalaya | 22 | Phule Education Society Pune Sanchalit Adarsh Madhymik School Kodare Nagar (Keshav Nagar) |
| 3 | Pune Manpa Shala No. 53/20/104 Rajshri Shahu Maharaj Prathamik Vidyalaya | 23 | Phule Education Society Pune Sanchalit Adarsh Madhymik School Kodare Nagar (Keshav Nagar) |
| 4 | Pune Manpa Shala No. 53/20/104 Rajshri Shahu Maharaj Prathamik Vidyalaya | 24 | Grampanchayat Karyalay, Ground Floor, Room No. 1 Keshav Nagar |
| 5 | Pune Manpa Shala No. 53/20/104 Rajshri Shahu Maharaj Prathamik Vidyalaya | 25 | Sarthi Prasarak Mandalache Dnyandip English Medium Keshav Nagar |
| 6 | Pune Manpa Shala No. 53/20/104 Rajshri Shahu Maharaj Prathamik Vidyalaya | 26 | Sarthi Prasarak Mandalache Dnyandip English Medium Keshav Nagar |
| 7 | Pune Manpa Shala No. 53/20/104 Rajshri Shahu Maharaj Prathamik Vidyalaya | 27 | Sarthi Prasarak Mandalache Sopan Shivram Kodre Vid |
| 8 | Pune Manpa Shala No. 53/20/104 Rajshri Shahu Maharaj Prathamik Vidyalaya | 28 | Sarthi Prasarak Mandalache Sopan Shivram Kodre Vid |
| 9 | Pune Manpa Shala No. 53/20/104 Rajshri Shahu Maharaj Prathamik Vidyalaya | 29 | Zillha Parishad Prathmik Shala Patra Shed Room No. |
| 10 | Pune Manpa Shala No. 53/20/104 Rajshri Shahu Maharaj Prathamik Vidyalaya | 29A | Zillha Parishad Prathmik Shala Patra Shed Room No. |
| 11 | Pune Manpa Shala No. 53/20/104 Rajshri Shahu Maharaj Prathamik Vidyalaya | 30 | The Orbis School, Room No. 26, S No. 35, Lonkar Nagar |
| 12 | Pune Zilha Pune Mahanagar Palika Rajarshee Shahu Maharaj Pra. Vidyalay Campus School No.15 Viyaniketan Munhwa Pune 36 Room No. 1 Eastern To Western, Ground Floor | 30A | The Orbis School, Room No. 26, S No. 35, Lonkar Nagar |
| 12A | Pune Zilha Pune Mahanagar Palika Rajarshee Shahu Maharaj Pra. Vidyalay Campus School No.15 Viyaniketan Munhwa Pune 36 Room No. 1 Eastern To Western, Ground Floor | 31 | The Orbis School, Room No. 27, S No. 35, Lonkar Nagar |
| 13 | Pune Zilha Pune Mahanagar Palika Rajarshee Shahu Maharaj Pra. Vidyalay Campus School No.15 Viyaniketan Munhwa Pune 36 Room No. 2 Eastern To Western, Ground Floor | 31A | The Orbis School, Room No. 27, S No. 35, Lonkar Nagar |
| 14 | Pune Zilha Pune Mahanagar Palika Rajarshee Shahu Maharaj Pra. Vidyalay Campus School No.15 Viyaniketan Munhwa Pune 36 Room No. 3 Eastern To Western, Ground Floor | 32 | The Orbis School, Room No. 28, S No. 35, Lonkar Nagar |
| 15 | Pune Zilha Pune Mahanagar Palika Rajarshee Shahu Maharaj Pra. Vidyalay Campus School No.15 Viyaniketan Munhwa Pune 36 Room No. 4Eastern To Western, Ground Floor | 33 | The Orbis School, Room No. 15, S No. 35, Lonkar Nagar |
| 16 | Saint Oscar English Medium School, Room No. 1, Keshav Nagar | 34 | The Orbis School, Room No. 16 S No. 35 Lonkar Nagar |
| 17 | Saint Oscar English Medium School, Room No. 2, Keshav Nagar | 35 | Jijau Shikshan Mandir Savvaberi, Jahangir Nagar, S |
| 18 | Saint Oscar English Medium School, Room No. 3, Keshav Nagar | 35A | Jijau Shikshan Mandir Savvaberi, Jahangir Nagar, S |
| 19 | Saint Oscar English Medium School, Room No. 4, Keshav Nagar | 36 | Aadarsh Tarun Shikshan Mandal, Aadarsh Primary Vid |
| 20 | Saint Oscar English Medium School, Room No. 5, Keshav Nagar | 37 | Aadarsh Tarun Shikshan Mandal, Aadarsh Primary Vid |

Contd....



Polling Station Level Election Results

Polling Station-wise Votes Secured by Overall Top Five Parties in Hadapsar Assembly in Assembly Election (AE) under Shirur Parliamentary Constituency in Maharashtra (2019)

| Number of Polling Station | Winner - Chetan Vitthal Tupe (NCP) | Runner-up - Yogesh Kundalik Tilekar (BJP) | 3rd - Vasant (Tatya) Krushna More (MNS) | 4th - Zahid Ibrahim Shaikh (AIMIM) | 5th - Ghansham (Bapu) Hakke (VBA) | NOTA | Other | Total Votes Secured |
|---------------------------------|--|---|--|--|--|------|-------|---------------------------|
| 32 | 205 | 259 | 75 | 6 | 21 | 6 | 5 | 577 |
| 33 | 143 | 218 | 47 | 6 | 17 | 5 | 4 | 440 |
| 34 | 145 | 203 | 115 | 1 | 14 | 3 | 5 | 486 |
| 35 | 141 | 143 | 35 | 2 | 88 | 5 | 28 | 442 |
| 35A | 135 | 104 | 51 | 2 | 66 | 3 | 23 | 384 |
| 36 | 242 | 223 | 31 | 24 | 15 | 10 | 27 | 572 |
| 37 | 137 | 157 | 27 | 6 | 16 | 7 | 27 | 377 |
| 38 | 121 | 116 | 31 | 8 | 19 | 3 | 20 | 318 |
| 39 | 193 | 172 | 22 | 24 | 24 | 3 | 16 | 454 |
| 40 | 125 | 114 | 18 | 10 | 15 | 6 | 13 | 301 |
| 41 | 207 | 176 | 35 | 13 | 41 | 1 | 21 | 494 |
| 42 | 121 | 115 | 47 | 2 | 16 | 4 | 2 | 307 |
| 43 | 153 | 222 | 29 | 10 | 8 | 7 | 5 | 434 |
| 44 | 256 | 231 | 46 | 3 | 28 | 12 | 10 | 586 |
| 45 | 154 | 181 | 26 | 1 | 7 | 6 | 9 | 384 |
| 46 | 195 | 213 | 39 | 5 | 9 | 6 | 15 | 482 |
| 47 | 191 | 268 | 47 | 3 | 4 | 5 | 14 | 532 |
| 48 | 257 | 189 | 23 | 2 | 8 | 7 | 1 | 487 |
| 49 | 190 | 284 | 54 | 8 | 29 | 7 | 12 | 584 |
| 50 | 240 | 234 | 58 | 13 | 32 | 5 | 11 | 593 |
| 51 | 188 | 130 | 81 | 13 | 10 | 8 | 16 | 446 |
| 51A | 116 | 76 | 37 | 3 | 5 | 0 | 7 | 244 |
| 52 | 190 | 168 | 32 | 7 | 191 | 13 | 37 | 638 |
| 53 | 253 | 116 | 37 | 6 | 211 | 12 | 38 | 673 |
| 54 | 211 | 128 | 43 | 4 | 198 | 9 | 42 | 635 |
| 55 | 155 | 280 | 22 | 0 | 11 | 8 | 1 | 477 |
| 56 | 260 | 266 | 27 | 2 | 13 | 9 | 6 | 583 |
| 57 | 216 | 311 | 21 | 1 | 2 | 11 | 4 | 566 |
| 58 | 138 | 194 | 3 | 0 | 3 | 4 | 2 | 344 |
| 58A | 104 | 218 | 11 | 0 | 7 | 7 | 2 | 349 |
| 59 | 175 | 277 | 22 | 0 | 4 | 7 | 2 | 487 |
| 60 | 223 | 314 | 13 | 0 | 2 | 6 | 2 | 560 |
| 61 | 160 | 336 | 6 | 0 | 2 | 16 | 0 | 520 |
| 62 | 246 | 294 | 16 | 3 | 6 | 9 | 8 | 582 |
| 63 | 260 | 278 | 14 | 1 | 3 | 5 | 1 | 562 |

Contd....



Polling Station Level Election Results

Winner, Runner-up and 3rd Party Position & Winning Margin According to Polling Stations in Hadapsar Assembly in Assembly Election (AE) under Shirur Parliamentary Constituency in Maharashtra (2019)

| Polling Station Number | Winner Party | Winner Votes (%) | Runner- up Party | Runner- up Votes (%) | Winning Margin Votes (%) | Third Party | Third Party Votes (%) | Other Votes (%) |
|------------------------------|-----------------|------------------------|---------------------|----------------------------|-----------------------------------|----------------|--------------------------------|--------------------|
| 64 | NCP | 494 (57.18) | ВЈР | 303 (35.07) | 191 (22.11) | MNS | 28 (3.24) | 39 (4.51) |
| 65 | NCP | 318 (72.6) | ВЈР | 95 (21.69) | 223 (50.91) | MNS | 14 (3.2) | 11 (2.51) |
| 66 | NCP | 297 (56.68) | ВЈР | 187 (35.69) | 110 (20.99) | MNS | 19 (3.63) | 21 (4.01) |
| 67 | NCP | 202 (51.93) | ВЈР | 144 (37.02) | 58 (14.91) | VBA | 19 (4.88) | 24 (6.17) |
| 68 | NCP | 273 (56.64) | ВЈР | 169 (35.06) | 104 (21.58) | VBA | 20 (4.15) | 20 (4.15) |
| 68A | ВЈР | 195 (70.14) | NCP | 68 (24.46) | 127 (45.68) | MNS | 6 (2.16) | 9 (3.24) |
| 69 | NCP | 337 (53.24) | ВЈР | 209 (33.02) | 128 (20.22) | VBA | 42 (6.64) | 45 (7.11) |
| 70 | NCP | 304 (55.27) | ВЈР | 161 (29.27) | 143 (26) | MNS | 39 (7.09) | 46 (8.36) |
| 71 | NCP | 297 (53.8) | ВЈР | 179 (32.43) | 118 (21.37) | VBA | 42 (7.61) | 34 (6.16) |
| 72 | NCP | 355 (47.84) | ВЈР | 308 (41.51) | 47 (6.33) | MNS | 35 (4.72) | 44 (5.93) |
| 73 | NCP | 399 (44.93) | ВЈР | 337 (37.95) | 62 (6.98) | VBA | 90 (10.14) | 62 (6.98) |
| 74 | NCP | 353 (49.93) | ВЈР | 280 (39.6) | 73 (10.33) | MNS | 31 (4.38) | 43 (6.08) |
| 75 | NCP | 326 (44.9) | ВЈР | 278 (38.29) | 48 (6.61) | VBA | 72 (9.92) | 50 (6.89) |
| 76 | ВЈР | 321 (44.65) | NCP | 289 (40.19) | 32 (4.46) | VBA | 42 (5.84) | 67 (9.32) |
| 77 | NCP | 224 (44.62) | ВЈР | 210 (41.83) | 14 (2.79) | VBA | 37 (7.37) | 31 (6.18) |
| 78 | ВЈР | 414 (48.08) | NCP | 357 (41.46) | 57 (6.62) | MNS | 46 (5.34) | 44 (5.11) |
| 79 | ВЈР | 272 (49.19) | NCP | 215 (38.88) | 57 (10.31) | MNS | 38 (6.87) | 28 (5.06) |
| 80 | ВЈР | 272 (53.75) | NCP | 156 (30.83) | 116 (22.92) | MNS | 47 (9.29) | 31 (6.13) |
| 81 | ВЈР | 350 (51.47) | NCP | 247 (36.32) | 103 (15.15) | MNS | 38 (5.59) | 45 (6.62) |
| 82 | ВЈР | 210 (54.69) | NCP | 134 (34.9) | 76 (19.79) | MNS | 16 (4.17) | 24 (6.25) |
| 83 | ВЈР | 344 (46.87) | NCP | 321 (43.73) | 23 (3.14) | MNS | 43 (5.86) | 26 (3.54) |
| 84 | ВЈР | 259 (48.78) | NCP | 223 (42) | 36 (6.78) | MNS | 28 (5.27) | 21 (3.95) |
| 85 | ВЈР | 229 (45.8) | NCP | 204 (40.8) | 25 (5) | MNS | 33 (6.6) | 34 (6.8) |
| 86 | ВЈР | 267 (44.35) | NCP | 235 (39.04) | 32 (5.31) | MNS | 53 (8.8) | 47 (7.81) |
| 87 | ВЈР | 343 (45.98) | NCP | 286 (38.34) | 57 (7.64) | MNS | 59 (7.91) | 58 (7.77) |
| 88 | ВЈР | 256 (42.88) | NCP | 244 (40.87) | 12 (2.01) | MNS | 55 (9.21) | 42 (7.04) |
| 88A | ВЈР | 199 (48.3) | NCP | 159 (38.59) | 40 (9.71) | MNS | 27 (6.55) | 27 (6.55) |
| 89 | NCP | 442 (53.38) | BJP | 312 (37.68) | 130 (15.7) | MNS | 41 (4.95) | 33 (3.99) |
| 90 | NCP | 349 (48.27) | BJP | 295 (40.8) | 54 (7.47) | MNS | 49 (6.78) | 30 (4.15) |
| 91 | ВЈР | 386 (63.18) | NCP | 169 (27.66) | 217 (35.52) | MNS | 39 (6.38) | 17 (2.78) |
| 91A | ВЈР | 304 (61.79) | NCP | 148 (30.08) | 156 (31.71) | MNS | 29 (5.89) | 11 (2.24) |
| 92 | ВЈР | 239 (58.15) | NCP | 122 (29.68) | 117 (28.47) | MNS | 38 (9.25) | 12 (2.92) |
| 92A | ВЈР | 284 (63.11) | NCP | 113 (25.11) | 171 (38) | MNS | 35 (7.78) | 18 (4) |
| 93 | ВЈР | 452 (54.13) | NCP | 309 (37.01) | 143 (17.12) | MNS | 34 (4.07) | 40 (4.79) |
| 94 | NCP | 391 (49.12) | ВЈР | 330 (41.46) | 61 (7.66) | MNS | 38 (4.77) | 37 (4.65) |

Contd....



Socio-Economic Amenities - Rural

Access to Education Facilities

| | Number of Villages (% of Population) | | | | | | | | |
|---|--------------------------------------|---------------|--------|--|---------|--|--|--|--|
| Particulars | Available | Not Available | | If Not Available (Distance of Nearest Fac | | | | | |
| | | | Α | В | С | | | | |
| Govt. Primary School | 3 (100) | 0 (0) | 0 (0) | 0 (0) | 0 (0) | | | | |
| Private Primary School | 1 (45) | 2 (55) | 0 (0) | 0 (0) | 0 (0) | | | | |
| Govt. Middle School | 3 (100) | 0 (0) | 0 (0) | 0 (0) | 0 (0) | | | | |
| Private Middle School | 2 (63) | 1 (37) | 0 (0) | 0 (0) | 0 (0) | | | | |
| Govt. Secondary School | 3 (100) | 0 (0) | 0 (0) | 0 (0) | 0 (0) | | | | |
| Private Secondary School | 0 (0) | 3 (100) | 0 (0) | 0 (0) | 0 (0) | | | | |
| Govt. Senior Secondary School | 3 (100) | 0 (0) | 0 (0) | 0 (0) | 0 (0) | | | | |
| Private Senior Secondary School | 0 (0) | 3 (100) | 0 (0) | 0 (0) | 0 (0) | | | | |
| Govt. Arts and Science Degree College | 3 (100) | 0 (0) | 0 (0) | 0 (0) | 0 (0) | | | | |
| Private Arts and Science Degree College | 1 (18) | 2 (82) | 0 (0) | 0 (0) | 0 (0) | | | | |
| Govt. Engineering College | 0 (0) | 3 (100) | 0 (0) | 0 (0) | 0 (0) | | | | |
| Private Engineering College | 0 (0) | 3 (100) | 1 (45) | 0 (0) | 2 (55) | | | | |
| Govt. Medicine College | 0 (0) | 3 (100) | 0 (0) | 0 (0) | 2 (55) | | | | |
| Private Medicine College | 0 (0) | 3 (100) | 1 (45) | 0 (0) | 0 (0) | | | | |
| Govt. Management Institute | 0 (0) | 3 (100) | 0 (0) | 0 (0) | 2 (55) | | | | |
| Private Management Institute | 0 (0) | 3 (100) | 1 (45) | 0 (0) | 0 (0) | | | | |
| Govt. Polytechnic | 0 (0) | 3 (100) | 0 (0) | 0 (0) | 2 (55) | | | | |
| Private Polytechnic | 0 (0) | 3 (100) | 1 (45) | 0 (0) | 0 (0) | | | | |
| Govt. Vocational Training School/ITI | 0 (0) | 3 (100) | 0 (0) | 0 (0) | 3 (100) | | | | |
| Private Vocational Training School/ITI | 0 (0) | 3 (100) | 0 (0) | 0 (0) | 0 (0) | | | | |
| Govt. Non Formal Training Centre | 0 (0) | 3 (100) | 0 (0) | 0 (0) | 2 (55) | | | | |
| Private Non Formal Training Centre | 0 (0) | 3 (100) | 0 (0) | 0 (0) | 1 (45) | | | | |
| Govt. School For Disabled | 0 (0) | 3 (100) | 0 (0) | 0 (0) | 2 (55) | | | | |
| Private School For Disabled | 0 (0) | 3 (100) | 0 (0) | 1 (45) | 0 (0) | | | | |
| Government Others | 0 (0) | 3 (100) | 0 (0) | 0 (0) | 0 (0) | | | | |
| Private Others | 2 (55) | 1 (45) | 0 (0) | 0 (0) | 0 (0) | | | | |

Note : Distance A : Less than 5 km; B : Between 5-10 km; C : 10+ km.; Source : Data Analysis is based on 2011 Census.



DISCLAIMER

The Terms of Use and Disclaimer of Datanet India Private Limited (hereinafter referred to as "Datanet") for use of this analysis report of **Hadapsar Assembly Constituency (Hadapsar Vidhan Sabha)**:-

- 1. **Assembly Factbook™** is a Registered Trade Mark owned by Datanet.
- 2. All the maps are sketched and graphical representation only and have not been drawn to the scale and also not to represent the actual geographical area or boundary of the unit.
- 3. The data for the aforesaid analysis is based on authentic sources and has been culled from the various publications of Census, CSO and NSSO for district and block level data, various central and state government departments, Central & State Elections Commissions and the concerned Returning Officers' releases, Electoral Rolls, Election results and allied publications, internal assessment, surveys, estimates and analysis. Therefore, certain adjustment of data at micro level may have been done to arrive closer to the macro data.
- 4. Data have been provided on an "As Is" and "As AVAILABLE" basis
- 5. The colours shown in the maps or diagram and charts of a particular party, alliance or AC are indicative and do not represent them.
- 6. This publication which includes maps, sheets, graphs and data would be the property under copyright of Datanet only. The user may use these for its internal study, analysis and research purposes. It's public display, re-selling or any commercial uses by the user are not allowed.
- 7. Datanet has taken due care and caution in compilation and processing of data and allied information, but does not guarantee the accuracy, adequacy or completeness of any information/analysis and will be not responsible for any errors or omissions or for the results obtained from the use of such information/analysis.
- 8. All the contents for the publication have been culled from various authentic sources and Datanet reasonably believes such sources to be reliable, but does not make any representations, express or implied as to the accuracy or fitness of use of such information. The information or contents of the information/analysis do not constitute advice and should not be relied upon in making (or refraining from making) any decision. Any reliance placed upon the information provided by Datanet is the sole responsibility and strictly at the user's risk.
- 9. In no event will Datanet be liable for any damages (including, without limitation, damages for loss of business projects, or loss of profits) arising in contract, tort or otherwise from the use of or inability to use any of its contents, or from any action taken (or refrained from being taken) as a result of using the analysis or any of its contents. Datanet its directors, owners, editors, officials, employees, distributor and agents or any associate will not be liable for any errors in the information contained or any consequences arising from the use of the contents of the provided information/analysis.
- 10. If any provision of these terms and conditions is held invalid or illegal or unenforceable for any reason by any court of competent jurisdiction, such provision shall be severed and the remainder of provisions of the terms and conditions shall continue in full force and effect as if the Term of Use had been executed with the invalid, illegal or unenforceable provision eliminated.
- 11. If there are any discrepancies in the information provided, please bring it to attention of Datanet for suitable rectification measures.

Buy Online This Complete Book At

Datanet India eBooks Store

www.indiastatpublications.com

or go directly at

http://www.indiastatpublications.com/ Assembly_factbook/Maharashtra/Shirur/ Hadapsar **()** indiastatelections

