

## Punjab **Assembly Factbook**Market Strain Strain

**Amritsar West Assembly Constituency** 




Key Electoral Data of Amritsar West Assembly Constituency (Vidhan Sabha)



# Punjab Assembly Factbook<sup>™</sup>

**Amritsar West Assembly Constituency** 



Amritsar West Vidhan Sabha

#### **Editor & Director**

Dr. R.K. Thukral

#### **Research Editor**

Dr. Shafeeq Rahman

## Compiled, Researched and Published by

**Datanet India Pvt. Ltd.** 

D-100, 1st Floor, Okhla Industrial Area, Phase-I, New Delhi- 110020.

Ph.: 91-11- 43580781-84

Email: support@indiastatpublications.com Website: www.indiastatelections.com

#### **Online Book Store:**

www.indiastatpublications.com

**Report No. :** AFB/PB-016-0125

**ISBN**: 978-93-5802-640-5

First Edition: January, 2018

Eighth Updated Edition: January, 2025

Price: Rs.11500/-

US\$ 310

#### © Datanet India Pvt. Ltd.

All rights reserved. No part of this book may be reproduced, stored in a retrieval system or transmitted in any form or by any means, mechanical photocopying, photographing, scanning, recording or otherwise without the prior written permission of the publisher. Please refer to Disclaimer at page no. 158 for the use of this publication.

Printed in India

## Contents

No.	Particulars	Page No.				
1	Introduction  Assembly Constituency - (Vidhan Sabha) at a Glance   Features of Assembly as per Delimitation Commission of India (2008)	1-2				
	Location and Political Maps					
2	Location Map   Boundaries of Assembly Constituency - (Vidhan Sabha) in District   Boundaries of Assembly Constituency under Parliamentary Constituency - (Lok Sabha)   Locality-wise Winner Parties- 2024, 2022, 2019, 2017, 2014, 2012 and 2009					
	Administrative Setup (2011)					
3	District   Sub-district   Towns   Villages   Inhabited Villages   Uninhabited Villages   Village Panchayat   Intermediate Panchayat	12				
	Demographics (2011)					
4	Population   Households   Rural/Urban Population   Sex Ratio (Total & 0-6 Years)   Religious Population   Social Population   Literacy Rate	13				
	Electoral Features					
5	Important Dates of Last Elections Held   Electors by Gender   Service Electors   Voters   Voters Turnout   Polling Stations & Average Number of Electors per Polling Station   Electors by Age Group   Present Elected Representatives					
	Historical Summary Election Results					
6	Vote Share of Major Parties   Winning Margin (Number & Percentage)   Polarity of Parties   Summary Result of Assembly Segment of Parliamentary Elections 2024, 2019, 2014, 2009, 2004 and 1999   Summary Result of Assembly Elections 2022, 2017, 2012, 2007, 2002, 1997, 1992, 1985, 1980, 1977, 1972, 1969, 1967, 1962, 1957 and 1952	20-45				
	Polling Station Level Election Results					
7	Name and Number of Polling Station 2024, 2022, 2019, 2017, 2014, 2012 and 2009   Polling Station-wise Electors, Voters & Voters Turnout 2024, 2022, 2019, 2017, 2014, 2012 and 2009   Polling Station wise Elections Results 2024, 2022, 2019, 2017, 2014, 2012 and 2009	46-155				
	Share of Assembly Constituency					
8	Share of Assembly Constituency - (Vidhan Sabha) in State, District and Parliamentary Constituency - (Lok Sabha)	156				
9	Abbreviation & Sources	157				
10	Disclaimer	158				

## **Location & Political Map**

Town & Ward-wise Winner Party in Amritsar West Assembly Constituency under State Assembly Election (AE) (No. 16) 2017 Amritsar Cantt. Total AC Town (T) Ward (W) Note: Ward boundaries are shown for visual presentations only and these are not showing the actual geographical locations.



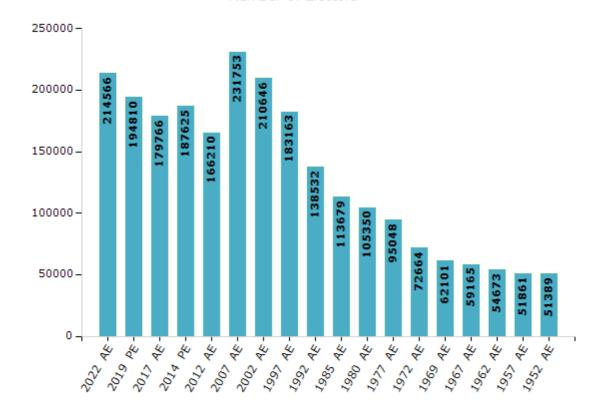
#### **Electoral Features**

#### **Electors by Male & Female**

Year	Male	Female	Others	Total
2022 AE	113129	101428	9	214566
2019 PE	103737	91064	9	194810
2017 AE	96349	83412	5	179766
2014 PE	100278	87342	5	187625
2012 AE	88066	78144	0	166210
2009 PE	-	-	-	-
2007 AE	121210	110543	-	231753
2004 PE	-	-	-	-
2002 AE	112624	98022	-	210646
1999 PE	-	-	-	-
1997 AE	97898	85265	-	183163

Year	Male	Female	Others	Total
1992 AE	74620	63912	-	138532
1985 AE	60181	53498	-	113679
1980 AE	59250	46100	-	105350
1977 AE	53587	41461	-	95048
1972 AE	40432	32232	-	72664
1969 AE	35044	27057	-	62101
1967 AE	-	-	-	59165
1962 AE	-	-	-	54673
1957 AE	-	-	-	51861
1952 AE	-	-	-	51389

#### Number of Electors



Note: AE: Assembly Election, PE: Assembly Segment of Parliamentary Election

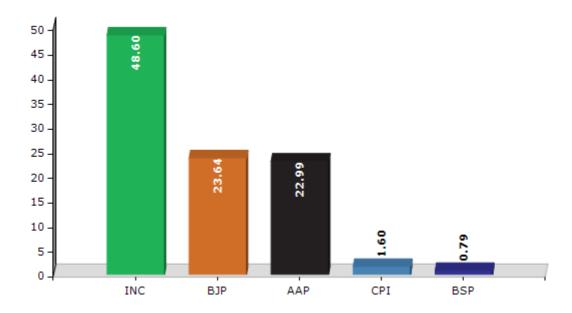


## **Historical Summary Election Results**

## **Summary Result of Assembly Election - 2017**

<b>Candidate Name</b>	Party	Votes	Votes %
Raj Kumar Verka	INC	52271	48.6
Rakesh Gill	ВЈР	25424	23.64
Balwinder Singh Sahota	AAP	24731	22.99
Gurnam Kaur	СРІ	1725	1.6
Jaswant Singh	BSP	847	0.79
Satnam Singh	ABSD	409	0.38
Balwinder Singh	DEMSWP	407	0.38
Lakhbir Singh	SLDP	292	0.27
Kulwant Singh	APPA	255	0.24
Ankush	IND	202	0.19
Sham Lal Gandhiwadi	DCP	177	0.16
	NOTA	810	0.75

#### Votes Percentage of Top Parties - 2017



## **Polling Station Level Election Results**

## Number and Name of Polling Stations (PS) (2022)

Number of Polling Stations	Name of Polling Stations	Number of Polling Stations	Name of Polling Stations
1	D.R. Modern School, Chheharta ,Amritsar	22	Parbhakar High School, Bhalla Colony, Chheharta Amritsar
2	D.R. Modern School, Chheharta ,Amritsar	23	Sri Guru Hargobind Sahib Khalsa Girls Secondary School, Chheharta Amritsar
3	D.R. Modern School, Chheharta ,Amritsar	24	Sri Guru Hargobind Sahib Khalsa Girls Secondary School, Chheharta Amritsar
4	D.R. Modern School, Chheharta ,Amritsar	25	Sri Guru Hargobind Sahib Khalsa Girls Secondary School, Chheharta Amritsar
5	D.A.V.Public School, Amritsar Cantt.	26	Sri Guru Hargobind Sahib Khalsa Girls Secondary School, Chheharta Amritsar
6	Rashtriya Bal Shiksha Kendre Senior Secondry School, Kishan Kot, Islamabad,Amritsar	27	Sri Guru Hargobind Sahib Khalsa Girls Secondary School, Chheharta Amritsar
7	Rashtriya Bal Shiksha Kendre Senior Secondry School, Kishan Kot, Islamabad,Amritsar	27A	Sri Guru Hargobind Sahib Khalsa Girls Secondary School, Chheharta Amritsar
8	Rashtriya Bal Shiksha Kendre Primary School, Kishan Kot, Islamabad, Amritsar	28	Govt. Elementary School Guru Ki Wadali
9	B.R Lajwanti Senior Secondary School, Indra Colony Kot Khalsa, Amritsar.	29	Govt. Elementary School Guru Ki Wadali
10	B.R Lajwanti Senior Secondary School, Indra Colony Kot Khalsa, Amritsar.	30	Office A.E. Zone No. 8, Municipal Corporation Amritsar, Chheharta
11	B.R Lajwanti Senior Secondary School, Indra Colony Kot Khalsa, Amritsar.	31	Office A.E. Zone No. 8, Municipal Corporation Amritsar, Chheharta
12	B.R Lajwanti Senior Secondary School, Indra Colony Kot Khalsa, Amritsar.	32	Office A.E. Zone No. 8, Municipal Corporation Amritsar, Chheharta
13	Future Founder Public School, Naraingarh, Chheharta	33	S.B Sen.Sec School Chheharta,Amritsar
14	Future Founder Public School, Naraingarh, Chheharta	34	S.B Sen.Sec School Chheharta,Amritsar
15	Future Founder Public School, Naraingarh, Chheharta	35	S.B Sen.Sec School Chheharta,Amritsar
16	Future Founder Public School, Naraingarh, Chheharta	36	S.B Sen.Sec School Chheharta,Amritsar
17	O.P Convent School Naraingarh Chheharta,Amritsar	37	Savera Public School,Near India Gate, Naraingarh
18	O.P Convent School Naraingarh Chheharta,Amritsar	38	Savera Public School,Near India Gate, Naraingarh
19	Parbhakar High School, Bhalla Colony, Chheharta Amritsar	39	Savera Public School,Near India Gate, Naraingarh
20	Parbhakar High School, Bhalla Colony, Chheharta Amritsar	40	Government Elementary School, Krishna Mandir, Chheharta Amritsar
21	Parbhakar High School, Bhalla Colony, Chheharta Amritsar	41	Government Elementary School, Krishna Mandir, Chheharta Amritsar



## **Polling Station Level Election Results**

Polling Station-wise Votes Secured by Overall Top Five Parties in Amritsar West Assembly in Assembly Election (AE) under Amritsar Parliamentary Constituency in Punjab (2022)

Number of Polling Station	Winner - Dr. Jasbir Singh Sandhu (AAP)	Runner-up - Raj Kumar Verka (INC)	3rd - Dalbir Singh (SAD)	4th - Kumar Amit Advocate (BJP)	5th - Amarjit Singh Asal (CPI)	NOTA	Other	Total Votes Secured
35	267	82	31	39	6	0	8	433
36	172	35	19	40	3	4	8	281
37	320	75	36	13	2	4	19	469
38	302	83	33	29	2	5	12	466
39	333	96	24	71	2	8	3	537
40	477	144	22	47	5	6	17	718
41	398	131	28	72	6	4	8	647
42	261	91	43	91	4	6	7	503
43	254	98	10	45	4	2	16	429
44	361	133	43	56	4	9	10	616
45	343	128	58	6	9	8	17	569
46	451	119	114	17	4	7	22	734
47	482	65	60	78	12	2	19	718
48	255	239	80	15	7	4	10	610
49	255	121	63	22	11	6	20	498
50	309	192	58	27	2	8	8	604
51	403	64	47	56	10	3	14	597
52	249	86	51	67	5	6	5	469
53	351	90	41	12	2	5	17	518
54	306	164	61	10	8	8	16	573
55	226	303	56	11	10	8	16	630
56	262	135	41	18	3	7	17	483
57	263	89	69	15	3	0	4	443
58	364	161	50	38	7	4	9	633
59	488	131	19	55	4	2	8	707
60	239	163	38	10	2	1	6	459
61	360	109	56	38	10	3	18	594
62	368	113	30	40	12	7	10	580
63	305	133	85	30	7	4	13	577
64	304	45	57	23	5	2	6	442
64A	223	58	24	37	5	2	0	349
65	379	113	55	47	6	7	10	617
66	388	132	60	15	1	6	11	613
67	396	112	30	14	5	2	16	575
68	445	128	64	28	11	5	8	689

Contd....



#### **Polling Station Level Election Results**

Winner, Runner-up and 3rd Party Position & Winning Margin According to Polling Stations in Amritsar West Assembly in Assembly Election (AE) under Amritsar Parliamentary Constituency in Punjab (2022)

Polling Station Number	Winner Party	Winner Votes (%)	Runner- up Party	Runner- up Votes (%)	Winning Margin Votes (%)	Third Party	Third Party Votes (%)	Other Votes (%)
69	AAP	185 (53.16)	INC	94 (27.01)	91 (26.15)	SAD	43 (12.36)	26 (7.47)
70	INC	297 (47.44)	AAP	215 (34.35)	82 (13.09)	SAD	58 (9.27)	56 (8.95)
71	AAP	280 (53.13)	INC	136 (25.81)	144 (27.32)	SAD	57 (10.82)	54 (10.25)
72	AAP	357 (57.3)	INC	133 (21.35)	224 (35.95)	ВЈР	53 (8.51)	80 (12.84)
73	AAP	197 (57.1)	SAD	57 (16.52)	140 (40.58)	INC	56 (16.23)	35 (10.14)
74	AAP	181 (56.92)	ВЈР	58 (18.24)	123 (38.68)	INC	56 (17.61)	23 (7.23)
75	AAP	166 (54.79)	INC	82 (27.06)	84 (27.73)	SAD	34 (11.22)	21 (6.93)
76	AAP	296 (61.03)	INC	86 (17.73)	210 (43.3)	ВЈР	49 (10.1)	54 (11.13)
77	AAP	347 (59.42)	INC	169 (28.94)	178 (30.48)	ВЈР	50 (8.56)	18 (3.08)
78	AAP	298 (52.84)	INC	156 (27.66)	142 (25.18)	ВЈР	87 (15.43)	23 (4.08)
79	AAP	255 (47.05)	INC	200 (36.9)	55 (10.15)	ВЈР	40 (7.38)	47 (8.67)
80	AAP	230 (54.63)	INC	96 (22.8)	134 (31.83)	ВЈР	61 (14.49)	34 (8.08)
81	AAP	252 (42.28)	INC	161 (27.01)	91 (15.27)	ВЈР	157 (26.34)	26 (4.36)
82	AAP	257 (39.97)	INC	197 (30.64)	60 (9.33)	ВЈР	168 (26.13)	21 (3.27)
83	AAP	192 (50.39)	INC	111 (29.13)	81 (21.26)	ВЈР	64 (16.8)	14 (3.67)
84	AAP	182 (41.08)	INC	132 (29.8)	50 (11.28)	ВЈР	110 (24.83)	19 (4.29)
85	AAP	113 (40.36)	INC	93 (33.21)	20 (7.15)	ВЈР	63 (22.5)	11 (3.93)
86	AAP	237 (44.97)	INC	206 (39.09)	31 (5.88)	ВЈР	56 (10.63)	28 (5.31)
87	AAP	200 (45.77)	INC	146 (33.41)	54 (12.36)	SAD	51 (11.67)	40 (9.15)
88	AAP	226 (47.48)	INC	128 (26.89)	98 (20.59)	SAD	52 (10.92)	70 (14.71)
89	AAP	285 (61.56)	INC	72 (15.55)	213 (46.01)	ВЈР	70 (15.12)	36 (7.78)
90	AAP	211 (41.78)	INC	180 (35.64)	31 (6.14)	ВЈР	62 (12.28)	52 (10.3)
91	AAP	318 (62.23)	INC	86 (16.83)	232 (45.4)	ВЈР	50 (9.78)	57 (11.15)
92	AAP	375 (62.71)	INC	135 (22.58)	240 (40.13)	ВЈР	36 (6.02)	52 (8.7)
93	AAP	331 (61.64)	INC	89 (16.57)	242 (45.07)	ВЈР	56 (10.43)	61 (11.36)
94	AAP	311 (63.34)	INC	83 (16.9)	228 (46.44)	ВЈР	48 (9.78)	49 (9.98)
95	AAP	338 (55.68)	INC	161 (26.52)	177 (29.16)	SAD	50 (8.24)	58 (9.56)
96	AAP	308 (56.72)	INC	111 (20.44)	197 (36.28)	ВЈР	67 (12.34)	57 (10.5)
97	AAP	365 (62.71)	INC	100 (17.18)	265 (45.53)	ВЈР	71 (12.2)	46 (7.9)
98	AAP	227 (60.21)	INC	73 (19.36)	154 (40.85)	ВЈР	55 (14.59)	22 (5.84)
99	AAP	171 (55.34)	INC	65 (21.04)	106 (34.3)	ВЈР	37 (11.97)	36 (11.65)
100	AAP	289 (64.94)	INC	69 (15.51)	220 (49.43)	ВЈР	44 (9.89)	43 (9.66)
101	AAP	222 (77.62)	INC	28 (9.79)	194 (67.83)	SAD	16 (5.59)	20 (6.99)
102	AAP	331 (63.78)	SAD	71 (13.68)	260 (50.1)	INC	69 (13.29)	48 (9.25)
103	AAP	387 (60.19)	INC	121 (18.82)	266 (41.37)	ВЈР	62 (9.64)	73 (11.35)

Contd....



#### **DISCLAIMER**

The Terms of Use and Disclaimer of Datanet India Private Limited (hereinafter referred to as "Datanet") for use of this analysis report of **Amritsar West Assembly Constituency (Amritsar West Vidhan Sabha)**:-

- 1. **Assembly Factbook™** is a Registered Trade Mark owned by Datanet.
- 2. All the maps are sketched and graphical representation only and have not been drawn to the scale and also not to represent the actual geographical area or boundary of the unit.
- 3. The data for the aforesaid analysis is based on authentic sources and has been culled from the various publications of Census, CSO and NSSO for district and block level data, various central and state government departments, Central & State Elections Commissions and the concerned Returning Officers' releases, Electoral Rolls, Election results and allied publications, internal assessment, surveys, estimates and analysis. Therefore, certain adjustment of data at micro level may have been done to arrive closer to the macro data.
- 4. Data have been provided on an "As Is" and "As AVAILABLE" basis
- 5. The colours shown in the maps or diagram and charts of a particular party, alliance or AC are indicative and do not represent them.
- 6. This publication which includes maps, sheets, graphs and data would be the property under copyright of Datanet only. The user may use these for its internal study, analysis and research purposes. It's public display, re-selling or any commercial uses by the user are not allowed.
- 7. Datanet has taken due care and caution in compilation and processing of data and allied information, but does not guarantee the accuracy, adequacy or completeness of any information/analysis and will be not responsible for any errors or omissions or for the results obtained from the use of such information/analysis.
- 8. All the contents for the publication have been culled from various authentic sources and Datanet reasonably believes such sources to be reliable, but does not make any representations, express or implied as to the accuracy or fitness of use of such information. The information or contents of the information/analysis do not constitute advice and should not be relied upon in making (or refraining from making) any decision. Any reliance placed upon the information provided by Datanet is the sole responsibility and strictly at the user's risk.
- 9. In no event will Datanet be liable for any damages (including, without limitation, damages for loss of business projects, or loss of profits) arising in contract, tort or otherwise from the use of or inability to use any of its contents, or from any action taken (or refrained from being taken) as a result of using the analysis or any of its contents. Datanet its directors, owners, editors, officials, employees, distributor and agents or any associate will not be liable for any errors in the information contained or any consequences arising from the use of the contents of the provided information/analysis.
- 10. If any provision of these terms and conditions is held invalid or illegal or unenforceable for any reason by any court of competent jurisdiction, such provision shall be severed and the remainder of provisions of the terms and conditions shall continue in full force and effect as if the Term of Use had been executed with the invalid, illegal or unenforceable provision eliminated.
- 11. If there are any discrepancies in the information provided, please bring it to attention of Datanet for suitable rectification measures.

## **Buy Online This Complete Book At**

## **Datanet India eBooks Store**

www.indiastatpublications.com

or go directly at

http://www.indiastatpublications.com/ Assembly\_factbook/Punjab/Amritsar/ Amritsar\_West 1 indiastatelections

