

Punjab

Assembly Factbook[™]

Jalandhar North Assembly Constituency



Key Electoral Data of Jalandhar North Assembly Constituency (Vidhan Sabha)

(i) indiastat publications

Punjab Assembly Factbook[™] Jalandhar North Assembly Constituency



Jalandhar North Vidhan Sabha

Editor & Director

Dr. R.K. Thukral

Research Editor

Dr. Shafeeq Rahman

Compiled, Researched and Published by

Datanet India Pvt. Ltd.

D-100, 1st Floor, Okhla Industrial Area, Phase-I, New Delhi- 110020. Ph.: 91-11- 43580781-84 Email : support@indiastatpublications.com Website : www.indiastatelections.com

Online Book Store :

www.indiastatpublications.com

Report No. : AFB/PB-036-0125

ISBN : 978-93-5802-667-2

First Edition : January, 2018

Eighth Updated Edition : January, 2025

Price : Rs.11500/-

US\$ 310

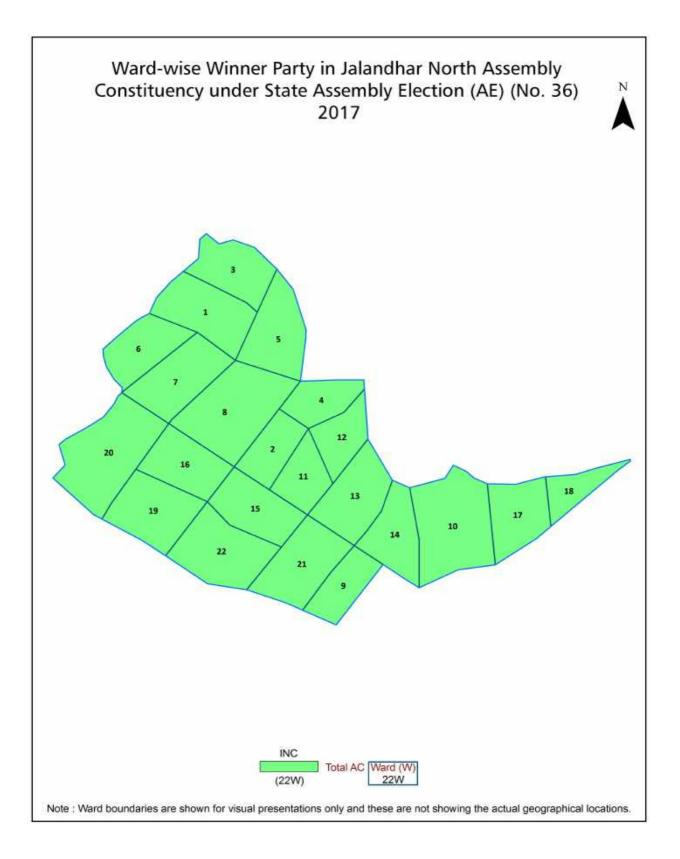
© Datanet India Pvt. Ltd.

All rights reserved. No part of this book may be reproduced, stored in a retrieval system or transmitted in any form or by any means, mechanical photocopying, photographing, scanning, recording or otherwise without the prior written permission of the publisher. Please refer to Disclaimer at page no. 156 for the use of this publication.

Printed in India

No.	Particulars	Page No.
1	Introduction Assembly Constituency - (Vidhan Sabha) at a Glance Features of Assembly as per Delimitation Commission of India (2008)	1-2
2	Location and Political Maps Location Map Boundaries of Assembly Constituency - (Vidhan Sabha) in District Boundaries of Assembly Constituency under Parliamentary Constituency - (Lok Sabha) Locality-wise Winner Parties- 2024, 2022, 2019, 2017, 2014, 2012 and 2009	3-11
3	Administrative Setup (2011) District Sub-district Towns Villages Inhabited Villages Uninhabited Villages Village Panchayat Intermediate Panchayat	12
4	Demographics (2011) Population Households Rural/Urban Population Sex Ratio (Total & 0-6 Years) Religious Population Social Population Literacy Rate	13
5	Electoral Features Important Dates of Last Elections Held Electors by Gender Service Electors Voters Voters Turnout Polling Stations & Average Number of Electors per Polling Station Electors by Age Group Present Elected Representatives	14-19
6	Historical Summary Election Results Vote Share of Major Parties Winning Margin (Number & Percentage) Polarity of Parties Summary Result of Assembly Segment of Parliamentary Elections 2024, 2019, 2014, 2009, 2004 and 1999 Summary Result of Assembly Elections 2022, 2017, 2012, 2007, 2002, 1997, 1992, 1985, 1980, 1977, 1972, 1969 and 1967	20-41
7	Polling Station Level Election Results Name and Number of Polling Station 2024, 2022, 2019, 2017, 2014, 2012 and 2009 Polling Station-wise Electors, Voters & Voters Turnout 2024, 2022, 2019, 2017, 2014, 2012 and 2009 Polling Station wise Elections Results 2024, 2022, 2019, 2017, 2014, 2012 and 2009	42-153
8	Share of Assembly Constituency Share of Assembly Constituency - (Vidhan Sabha) in State, District and Parliamentary Constituency - (Lok Sabha)	154
9	Abbreviation & Sources	155
10	Disclaimer	156

Location & Political Map



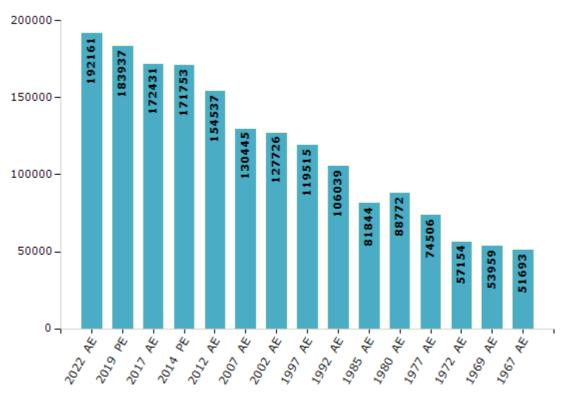


Electoral Features

Electors by Male & Female

Year	Male	Female	Others	Total	Year	Male	Female	Others	Total
2022 AE	100895	91265	1	192161	1992 AE	53745	52294	-	106039
2019 PE	96839	87098	0	183937	1985 AE	41340	40504	-	81844
2017 AE	91144	81286	1	172431	1980 AE	44929	43843	-	88772
2014 PE	90643	81110	0	171753	1977 AE	38100	36406	-	74506
2012 AE	81903	72634	0	154537	1972 AE	29795	27359	-	57154
2009 PE	-	-	-	-	1969 AE	28846	25113	-	53959
2007 AE	68174	62271	-	130445	1967 AE	-	-	-	51693
2004 PE	-	-	-	-	1962 AE	-	-	-	-
2002 AE	69972	57754	-	127726	1957 AE	-	-	-	-
1999 PE	-	-	-	-	1952 AE	-	-	-	-
1997 AE	60909	58606	-	119515					

Number of Electors



Note : AE : Assembly Election, PE : Assembly Segment of Parliamentary Election

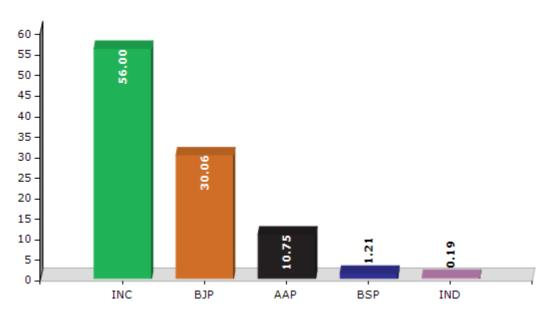




Historical Summary Election Results

Summary Result of Assembly Election - 2017

Candidate Name	Party	Votes	Votes %
Avtar Singh Junior	INC	69715	56
K D Bhandari	BJP	37424	30.06
Gulshan Sharma	AAP	13386	10.75
Hardwari Lal	BSP	1506	1.21
Gaurav Luthra	IND	240	0.19
Surinder Singh Arora	NCP	219	0.18
Naresh Gupta	АРРА	208	0.17
Antarjot Singh	КҮР	198	0.16
Anil Kumar Singh	IND	157	0.13
Kewal Bhatti	BMUP	153	0.12
Kewal Singh Bhasulla	HSS	103	0.08
	NOTA	1182	0.95



Votes Percentage of Top Parties - 2017



Polling Station Level Election Results

Number and Name of Polling Stations (PS) (2022)

Number		Number	
of Polling Stations	Name of Polling Stations	of Polling Stations	Name of
1	Govt. Elementary School, Nagra	22	Govt. Elemen Maqsudan
2	Govt. Elementary School, Nagra	23	Govt. Elemen
3	Govt. Elementary School, Nagra	24	Govt. Elemen
4	Mother Merry Model School Shiv Nagar	25	Govt. Elemen
5	Mother Merry Model School Shiv Nagar	26	Dips School S
6	Bal Vidya Bhawan School, Amar Nagar	27	Dips School S
7	Bal Vidya Bhawan School, Amar Nagar	28	Dips School S
8	Bal Vidya Bhawan School, Amar Nagar	29	Northern Reg Center-Natior Jinda
9	Govt. Sr.Sec. School, Maqsudan	30	Govt. Elemen
10	C.T Public School Greater Kailash Maqsudan	31	Govt. Elemen
11	Govt. Sr.Sec. School, Maqsudan	32	Govt. Primary
12	Govt. Sr.Sec. School, Maqsudan	33	Govt. Primary
13	Govt. Sr.Sec. School, Maqsudan	34	Govt. Primary
14	Govt Primary School, Maqsudan	35	Govt. Primary
15	Govt Primary School, Maqsudan	36	Govt. Primary
16	Govt. Sr.Sec. School, Maqsudan	37	Govt. Primary
17	Govt Primary School, Maqsudan	38	Secular Public Jalandhar
18	Govt Primary School, Maqsudan	39	Secular Public Jalandhar
19	Govt Bpeo Office West-2 Maqsudan	40	Secular Public Jalandhar
20	Govt. Elementary School, Ravidass Nagar, Maqsudan	41	Little Gems P
21	Govt. Elementary School, Ravidass Nagar, Maqsudan	42	Kirat Bhavan Bhagat Singh

Number of Polling Stations	Name of Polling Stations
22	Govt. Elementary School, Ravidass Nagar, Maqsudan
23	Govt. Elementary School, Anand Nagar
24	Govt. Elementary School, Anand Nagar
25	Govt. Elementary School, Anand Nagar
26	Dips School Suranassi
27	Dips School Suranassi
28	Dips School Suranassi
29	Northern Regional Demonstration & Training Center-National Dairy Development Board, Chak Jinda
30	Govt. Elementary School, Chak Jinda
31	Govt. Elementary School, Chak Jinda
32	Govt. Primary School, Salempur Musalmana
33	Govt. Primary School, Salempur Musalmana
34	Govt. Primary School, Salempur Musalmana
35	Govt. Primary School, Salempur Musalmana
36	Govt. Primary School Gadaipur
37	Govt. Primary School Gadaipur
38	Secular Public School, Guru Amardas Nagar, Jalandhar
39	Secular Public School, Guru Amardas Nagar, Jalandhar
40	Secular Public School, Guru Amardas Nagar, Jalandhar
41	Little Gems Public School Kalia Colony
12	Kirat Bhavan Office Of Deputy Director Factories, Bhagat Singh Colony

Contd....

Polling Station Level Election Results

Polling Station-wise Votes Secured by Overall Top Five Parties in Jalandhar North Assembly in Assembly Election (AE) under Jalandhar Parliamentary Constituency in Punjab (2022)

Number of Polling Station	Winner - Avtar Singh Junior (INC)	Runner-up - K D Bhandari (BJP)	3rd - Dinesh Dhall (AAP)	4th - Kuldip Singh Lubana (BSP)	5th - Gurpartap Singh (SAD(M))	ΝΟΤΑ		Total Votes Secured
36	254	61	75	16	7	2	4	419
37	156	225	68	21	1	6	8	485
38	207	387	144	14	4	5	5	766
39	240	211	165	29	15	7	16	683
40	219	265	166	14	12	4	6	686
41	189	265	163	26	20	10	4	677
42	287	236	180	6	15	4	5	733
43	317	258	168	5	15	3	6	772
44	237	168	228	13	10	6	11	673
45	236	140	120	25	3	12	24	560
46	335	258	101	30	10	4	4	742
47	424	200	100	37	3	3	3	770
48	317	277	125	20	12	5	1	757
49	140	187	69	8	8	7	2	421
50	520	86	50	83	3	7	43	792
51	366	199	147	21	7	5	2	747
52	350	279	154	17	6	4	5	815
53	307	303	135	24	17	7	3	796
54	472	89	75	71	1	9	5	722
55	452	38	65	106	1	5	12	679
56	422	59	112	176	2	3	8	782
57	379	335	154	12	3	9	9	901
58	312	301	132	11	2	2	7	767
59	285	347	142	13	6	3	5	801
60	222	208	113	5	1	4	5	558
61	234	314	118	1	1	5	7	680
62	199	144	106	8	0	2	2	461
63	335	202	149	8	6	6	8	714
64	278	195	174	4	1	2	2	656
65	258	224	204	5	5	3	8	707
66	273	162	199	13	8	5	7	667
67	219	239	152	7	4	10	10	641
68	223	255	117	7	4	4	0	610
69	111	184	200	23	23	5	3	549
70	169	170	161	8	21	0	1	530

Contd....





Polling Station Level Election Results

Winner, Runner-up and 3rd Party Position & Winning Margin According to Polling Stations in Jalandhar North Assembly in Assembly Election (AE) under Jalandhar Parliamentary Constituency in Punjab (2022)

Station	/inner Party	Winner Votes (%)	Runner- up Party	Runner- up Votes (%)	Winning Margin Votes (%)	Third Party	Third Party Votes (%)	Other Votes (%)
71	AAP	274 (39.94)	BJP	230 (33.53)	44 (6.41)	INC	162 (23.62)	20 (2.92)
72	BJP	320 (56.84)	AAP	126 (22.38)	194 (34.46)	INC	97 (17.23)	20 (3.55)
73	BJP	127 (33.87)	AAP	123 (32.8)	4 (1.07)	INC	109 (29.07)	16 (4.27)
74	INC	267 (33.58)	BJP	247 (31.07)	20 (2.51)	AAP	207 (26.04)	74 (9.31)
75	BJP	237 (33.24)	AAP	221 (31)	16 (2.24)	INC	214 (30.01)	41 (5.75)
76	AAP	268 (36.41)	INC	260 (35.33)	8 (1.08)	BJP	168 (22.83)	40 (5.43)
77	AAP	251 (41.83)	INC	182 (30.33)	69 (11.5)	BJP	99 (16.5)	68 (11.33)
78	INC	279 (47.21)	BJP	148 (25.04)	131 (22.17)	AAP	125 (21.15)	39 (6.6)
79	INC	161 (41.07)	AAP	117 (29.85)	44 (11.22)	BJP	96 (24.49)	18 (4.59)
80	INC	234 (40.48)	AAP	164 (28.37)	70 (12.11)	BJP	143 (24.74)	37 (6.4)
81	INC	256 (38.1)	AAP	221 (32.89)	35 (5.21)	BJP	169 (25.15)	26 (3.87)
82	AAP	283 (41.99)	INC	244 (36.2)	39 (5.79)	BJP	119 (17.66)	28 (4.15)
83	INC	217 (37.54)	BJP	182 (31.49)	35 (6.05)	AAP	144 (24.91)	35 (6.06)
84	INC	226 (42.48)	AAP	178 (33.46)	48 (9.02)	BJP	105 (19.74)	23 (4.32)
85	BJP	272 (50.65)	INC	198 (36.87)	74 (13.78)	AAP	61 (11.36)	6 (1.12)
86	AAP	265 (42.2)	INC	172 (27.39)	93 (14.81)	BJP	165 (26.27)	26 (4.14)
87	INC	302 (40.11)	AAP	282 (37.45)	20 (2.66)	BJP	104 (13.81)	65 (8.63)
88	BJP	301 (49.43)	INC	168 (27.59)	133 (21.84)	AAP	126 (20.69)	14 (2.3)
89	BJP	296 (61.41)	INC	126 (26.14)	170 (35.27)	AAP	53 (11)	7 (1.45)
90	BJP	274 (47.24)	INC	214 (36.9)	60 (10.34)	AAP	81 (13.97)	11 (1.9)
91	BJP	320 (54.15)	INC	178 (30.12)	142 (24.03)	AAP	85 (14.38)	8 (1.35)
92	BJP	349 (48.81)	INC	256 (35.8)	93 (13.01)	AAP	98 (13.71)	12 (1.68)
93	BJP	346 (49.86)	INC	246 (35.45)	100 (14.41)	AAP	87 (12.54)	15 (2.16)
94	BJP	287 (50.98)	INC	197 (34.99)	90 (15.99)	AAP	67 (11.9)	12 (2.13)
95	BJP	328 (55.5)	INC	169 (28.6)	159 (26.9)	AAP	90 (15.23)	4 (0.68)
96	INC	194 (41.9)	BJP	144 (31.1)	50 (10.8)	AAP	111 (23.97)	14 (3.02)
97	INC	247 (40.96)	BJP	119 (19.73)	128 (21.23)	AAP	107 (17.74)	130 (21.56)
98	BJP	320 (45.78)	INC	213 (30.47)	107 (15.31)	AAP	111 (15.88)	55 (7.87)
99	BJP	309 (43.1)	INC	253 (35.29)	56 (7.81)	AAP	137 (19.11)	18 (2.51)
100	INC	334 (43.43)	BJP	263 (34.2)	71 (9.23)	AAP	137 (17.82)	35 (4.55)
101	INC	149 (41.16)	BJP	142 (39.23)	7 (1.93)	AAP	55 (15.19)	16 (4.42)
102	BJP	291 (54.7)	INC	128 (24.06)	163 (30.64)	AAP	100 (18.8)	13 (2.44)
103	BJP	357 (48.64)	INC	249 (33.92)	108 (14.72)	AAP	109 (14.85)	19 (2.59)
104	BJP	271 (41.12)	INC	238 (36.12)	33 (5)	AAP	103 (15.63)	47 (7.13)
105	INC	365 (49.86)	AAP	149 (20.36)	216 (29.5)	BJP	132 (18.03)	86 (11.75)

Contd....

DISCLAIMER

The Terms of Use and Disclaimer of Datanet India Private Limited (hereinafter referred to as "Datanet") for use of this analysis report of **Jalandhar North Assembly Constituency (Jalandhar North Vidhan Sabha)** :-

- 1. **Assembly Factbook**[™] is a Registered Trade Mark owned by Datanet.
- 2. All the maps are sketched and graphical representation only and have not been drawn to the scale and also not to represent the actual geographical area or boundary of the unit.
- 3. The data for the aforesaid analysis is based on authentic sources and has been culled from the various publications of Census, CSO and NSSO for district and block level data, various central and state government departments, Central & State Elections Commissions and the concerned Returning Officers' releases, Electoral Rolls, Election results and allied publications, internal assessment, surveys, estimates and analysis. Therefore, certain adjustment of data at micro level may have been done to arrive closer to the macro data.
- 4. Data have been provided on an "As Is" and "As AVAILABLE" basis
- 5. The colours shown in the maps or diagram and charts of a particular party, alliance or AC are indicative and do not represent them.
- 6. This publication which includes maps, sheets, graphs and data would be the property under copyright of Datanet only. The user may use these for its internal study, analysis and research purposes. It's public display, re-selling or any commercial uses by the user are not allowed.
- 7. Datanet has taken due care and caution in compilation and processing of data and allied information, but does not guarantee the accuracy, adequacy or completeness of any information/analysis and will be not responsible for any errors or omissions or for the results obtained from the use of such information/analysis.
- 8. All the contents for the publication have been culled from various authentic sources and Datanet reasonably believes such sources to be reliable, but does not make any representations, express or implied as to the accuracy or fitness of use of such information. The information or contents of the information/analysis do not constitute advice and should not be relied upon in making (or refraining from making) any decision. Any reliance placed upon the information provided by Datanet is the sole responsibility and strictly at the user's risk.
- 9. In no event will Datanet be liable for any damages (including, without limitation, damages for loss of business projects, or loss of profits) arising in contract, tort or otherwise from the use of or inability to use any of its contents, or from any action taken (or refrained from being taken) as a result of using the analysis or any of its contents. Datanet its directors, owners, editors, officials, employees, distributor and agents or any associate will not be liable for any errors in the information contained or any consequences arising from the use of the contents of the provided information/analysis.
- 10. If any provision of these terms and conditions is held invalid or illegal or unenforceable for any reason by any court of competent jurisdiction, such provision shall be severed and the remainder of provisions of the terms and conditions shall continue in full force and effect as if the Term of Use had been executed with the invalid, illegal or unenforceable provision eliminated.
- 11. If there are any discrepancies in the information provided, please bring it to attention of Datanet for suitable rectification measures.

Buy Online This Complete Book At

Datanet India eBooks Store

www.indiastatpublications.com

or go directly at

http://www.indiastatpublications.com/ Assembly_factbook/Punjab/Jalandhar/ Jalandhar_North

indiastatelections

