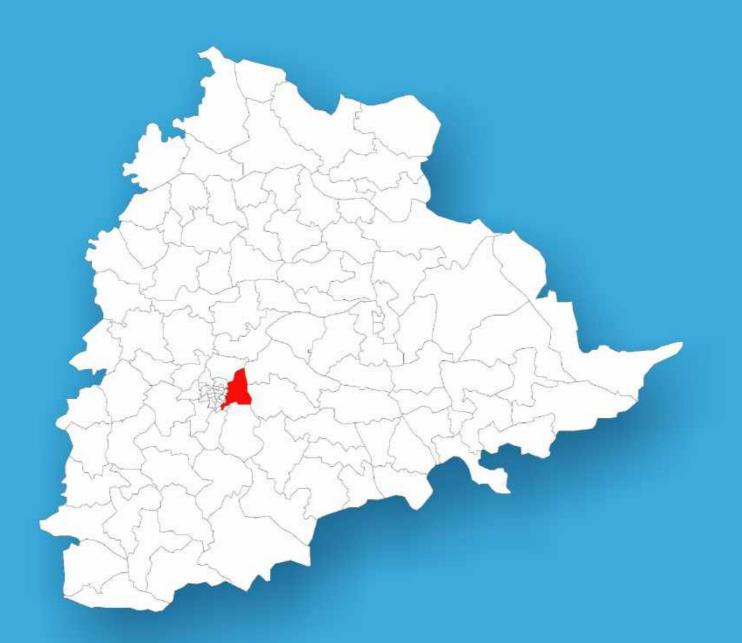


Telangana Assembly Factbook[™]

Uppal Assembly Constituency



Key Electoral Data of Uppal Assembly Constituency (Vidhan Sabha)



Telangana Assembly Factbook[™] Uppal Assembly Constituency



Uppal Vidhan Sabha

Editor & Director

Dr. R.K. Thukral

Research Editor

Dr. Shafeeq Rahman

Compiled, Researched and Published by

Datanet India Pvt. Ltd.

D-100, 1st Floor, Okhla Industrial Area, Phase-I, New Delhi- 110020. Ph.: 91-11- 43580781-84 Email : support@indiastatpublications.com Website : www.indiastatelections.com

Online Book Store :

www.indiastatpublications.com

Report No. : AFB/TS-047-0125

ISBN : 978-93-6219-590-6

First Edition : January, 2018

Eighth Updated Edition : January, 2025

Price : Rs.11500/-

US\$ 310

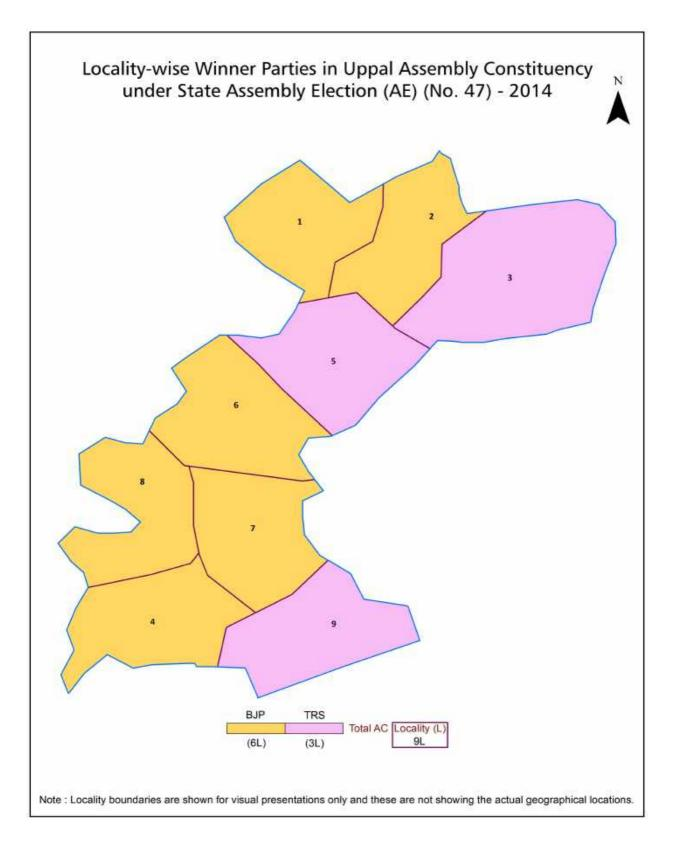
© Datanet India Pvt. Ltd.

All rights reserved. No part of this book may be reproduced, stored in a retrieval system or transmitted in any form or by any means, mechanical photocopying, photographing, scanning, recording or otherwise without the prior written permission of the publisher. Please refer to Disclaimer at page no. 263 for the use of this publication.

Printed in India

No.	Particulars	Page No.
1	Introduction Assembly Constituency - (Vidhan Sabha) at a Glance Features of Assembly as per Delimitation Commission of India (2008)	1-2
2	Location and Political Maps Location Map Boundaries of Assembly Constituency - (Vidhan Sabha) in District Boundaries of Assembly Constituency under Parliamentary Constituency - (Lok Sabha) Locality-wise Winner Parties- 2024-PE, 2023- AE, 2019-PE, 2018-AE, 2014-PE, 2014-AE, 2009-PE and 2009-AE	3-11
3	Administrative Setup (2011) District Sub-district Towns Villages Inhabited Villages Uninhabited Villages Village Panchayat Intermediate Panchayat	12
4	Demographics (2011) Population Households Rural/Urban Population Sex Ratio (Total & 0-6 Years) Religious Population Social Population Literacy Rate	13
5	Electoral Features Important Dates of Last Elections Held Electors by Gender Service Electors Voters Voters Turnout Polling Stations & Average Number of Electors per Polling Station Electors by Age Group Present Elected Representatives	14-19
6	Historical Summary Election Results Vote Share of Major Parties Winning Margin (Number & Percentage) Polarity of Parties Summary Result of Assembly Segment of Parliamentary Election 2024, 2019, 2014 and 2009 Summary Result of Assembly Elections 2023, 2018, 2014 and 2009	20-30
7	Polling Station Level Election Results Name and Number of Polling Station 2024-PE, 2023-AE, 2019-PE, 2018-AE, 2014-PE, 2014-AE, 2009-PE and 2009-AE Polling Station-wise Electors, Voters & Voters Turnout 2024-PE, 2023-AE, 2019-PE, 2018-AE, 2014-PE, 2014-AE, 2009-PE and 2009-AE Polling Station wise Elections Results 2024-PE, 2023-AE, 2019-PE, 2018-AE, 2014-PE, 2014-AE, 2009-PE and 2009-AE	31-258
8	Share of Assembly Constituency Share of Assembly Constituency - (Vidhan Sabha) in State, District and	259
9	Parliamentary Constituency - (Lok Sabha) Abbreviation & Sources	261-262
10	Disclaimer	263

Location & Political Map



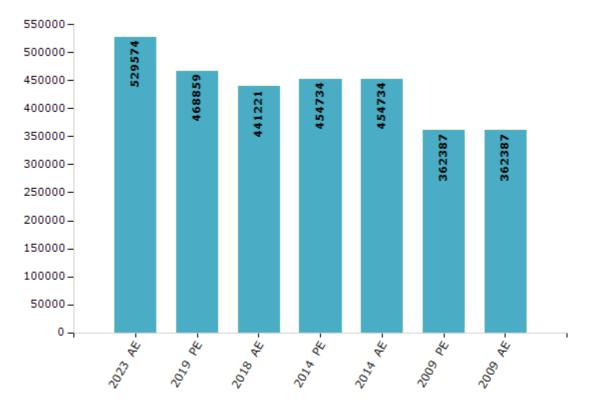




Electoral Features

Electors by Male & Female

Year	Male	Female	Others	Total	Year	Male	Female	Others	Total
2023 AE	275366	254168	40	529574	1994 AE	-	-	-	-
2019 PE	244902	223943	14	468859	1989 AE	-	-	-	-
2018 AE	231103	210026	92	441221	1985 AE	-	-	-	-
2014 PE	246599	208092	43	454734	1983 AE	-	-	-	-
2014 AE	246599	208092	43	454734	1978 AE	-	-	-	-
2009 PE	192466	169921	-	362387	1972 AE	-	-	-	-
2009 AE	192466	169921	-	362387	1967 AE	-	-	-	-
2004 PE	-	-	-	-	1962 AE	-	-	-	-
2004 AE	-	-	-	-	1957 AE	-	-	-	-
1999 PE	-	-	-	-	1955 AE	-	-	-	-
1999 AE	-	-	-	-					



Number of Electors

 $\textbf{Note:} \mathsf{AE}: \mathsf{Assembly \ Election, \ PE}: \mathsf{Assembly \ Segment \ of \ Parliamentary \ Election}$

() indiastatelections



Historical Summary Election Results

Summary Result of Assembly Election - 2014

Candidate Name	Party	Votes	Votes %
Nvss Prabhakar	BJP	82395	36.47
Bethi Subhas Reddy	TRS	68226	30.2
Bandari Lakshma Reddy	INC	34331	15.2
Ampala Padma Reddy	YSRCP	16394	7.26
Mohd Ayub Khan	AIMIM	6652	2.94
Kallu Venkat Reddy	LSP	6508	2.88
S.Narsimha Reddy	СРМ	1973	0.87
Rakesh Parepalli	AAP	1056	0.47
Gouda Sudersan	BSP	814	0.36
Samudrala Shiva Kumar	IND	776	0.34
Loka Rama Krishna	IND	657	0.29
Anthony David	ICSP	575	0.25
Kranthi Kumar S	IND	504	0.22
Venkat Kumar	PPOI	342	0.15
Nalla Radha Krishna	IND	326	0.14
Jaya Prakash Agarwal	IND	315	0.14
Gadda Yugander	IND	312	0.14
Deshagani Sambaiah	IND	288	0.13
Anil Kumar	IND	267	0.12
M.L. Kantha Reddy	IND	266	0.12
Nampally Chandra Shekar	IND	214	0.09
Erra Rajesh	RSP	196	0.09
K.Mahinder	ABJS	168	0.07
V.S.Vinod Kumar	IND	168	0.07
Ponnam Devaraju Goud	BMUP	137	0.06
Jogu Jagan	ANC	130	0.06
D Pavitra	IND	125	0.06
	ΝΟΤΑ	1820	0.81



Polling Station Level Election Results

Number and Name of Polling Stations (PS) (2018 AE)

Number of Polling Stations	Name of Polling Stations
1	M P P S Nirmal Nagar, Ammuguda Room No:1
2	M P P S Nirmal Nagar, Ammuguda Room No:2
3	Muncipal Ward Office Valvarnagar, Kapra
3A	Muncipal Ward Office Valvarnagar, Kapra
4	Municipal Community Hall, Valluvar Nagar
5	Noble High School,Kapra,Kapra
6	Z P H S Kapra,Kapra
6A	Z P H S Kapra,Kapra
7	Noble High School,Kapra,Kapra
8	Noble High School,Kapra,Kapra
9	Jai Jawan Colony, Reading Room,Kapra
10	Z P H S Kapra,Kapra
11	Noble School G R Reddy Nagar, G R Reddy Nagar
11A	Noble School G R Reddy Nagar,G R Reddy Nagar
12	Muncipal Ward Office Valvarnagar, Kapra
13	Muncipal Ward Office Valvarnagar, Kapra
14	Muncipal Ward Office Valvarnagar, Kapra
15	Kakathiya High School, Sriram Nagar,Kapra
16	Cal Public School, Kapra,Kapra
17	.Mpups, Gandhi Nagar, Kapra,Kapra
18	.Mpups, Gandhi Nagar, Kapra,Kapra

Number of Polling Stations	Name of Polling Stations
19	.Mpups, Gandhi Nagar, Kapra,Kapra
20	.Mpups, Gandhi Nagar, Kapra,Kapra
21	Mpps, Yellareddyguda,Kapra
22	Mpps, Yellareddyguda,Kapra
23	M.P.P. School Vampuguda, Vampuguda
24	Mpps, Yellareddyguda,Kapra
25	Mpps, Sai Baba Nagar,Sai Baba Nagar
26	Mpps, Sai Baba Nagar,Sai Baba Nagar
27	Mpps, Sai Baba Nagar,Sai Baba Nagar
28	Mpps, Sai Baba Nagar,Sai Baba Nagar
28A	Mpps, Sai Baba Nagar,Sai Baba Nagar
29	Mpps, Sai Baba Nagar,Sai Baba Nagar
30	M.P.P. School New Indiranagar,Kapra
31	Muncipal Ward Office Valvarnagar, Kapra
32	.Old Municipality Building, Kapra,Kapra
33	.Old Municipality Building, Kapra,Kapra
34	.Old Municipality Building, Kapra,Kapra
35	.Old Municipality Building, Kapra,Kapra
36	Brigade M K Memorial Hall Afoc Sainikpuri,Sainikpuri
37	Brig M K Rao Memorial Hall Afoc Sainikpuri,Kapra
38	Hmt Bearings Officers Community Hall, Sainikpuri,Kapra

Contd....



Polling Station Level Election Results

Polling Station-wise Votes Secured by Overall Top Five Parties in Uppal Assembly in Assembly Election (AE) under Malkajgiri Parliamentary Constituency in Telangana (2018)

Number of Polling Station	Winner - Bethi Subhas Reddy (TRS)	Runner-up - Tulla Veerender Goud (TDP)	3rd - N.V.S.S. Prabhakar (BJP)	4th - V R Srinivas (IND)	5th - Akula Ramesh (TKRRP)	ΝΟΤΑ	Other	Total Votes Secured
32	237	216	135	2	2	8	11	611
33	180	168	103	2	1	3	11	468
34	243	229	117	2	1	4	14	610
35	157	147	104	0	0	8	17	433
36	184	138	141	0	1	11	16	491
37	158	139	140	1	0	18	16	472
38	469	285	107	10	10	8	43	932
39	263	223	157	2	1	4	14	664
40	160	183	53	2	0	3	12	413
41	286	340	71	1	1	16	13	728
42	454	302	87	3	5	18	24	893
43	320	298	71	6	4	5	16	720
44	252	286	66	2	2	10	13	631
45	197	221	53	5	0	5	16	497
46	271	298	77	1	2	14	9	672
47	202	210	119	1	3	11	18	564
48	234	252	107	6	0	5	10	614
49	184	242	59	6	3	11	24	529
50	133	221	115	2	0	10	12	493
51	144	173	105	2	0	4	5	433
52	136	157	77	4	1	9	18	402
53	245	270	105	0	0	15	11	646
54	209	253	95	7	0	7	9	580
55	148	193	67	2	0	6	12	428
56	186	261	82	4	1	9	14	557
57	161	251	71	3	0	9	14	509
58	251	278	141	5	0	11	15	701
59	276	380	53	1	3	9	22	744
60	337	240	44	15	3	3	42	684
61	280	219	44	8	12	9	24	596
62	412	288	74	12	2	6	36	830
63	358	301	73	6	13	6	18	775
64	324	214	71	8	6	7	26	656
65	248	187	45	2	0	6	19	507
66	376	329	73	1	2	15	13	809

Contd....



Polling Station Level Election Results

Winner, Runner-up and 3rd Party Position & Winning Margin According to Polling Stations in Uppal Assembly in Assembly Election (AE) under Malkajgiri Parliamentary Constituency in Telangana (2018)

Polling Station Number	Winner Party	Winner Votes (%)	Runner- up Party	Runner- up Votes (%)	Winning Margin Votes (%)	Third Party	Third Party Votes (%)	Other Votes (%)
67	TRS	286 (38.7)	TDP	284 (38.43)	2 (0.27)	BJP	149 (20.16)	20 (2.71)
68	TRS	445 (50.11)	TDP	346 (38.96)	99 (11.15)	BJP	49 (5.52)	48 (5.41)
69	TRS	593 (68.08)	TDP	176 (20.21)	417 (47.87)	BJP	38 (4.36)	64 (7.35)
70	TRS	328 (69.2)	TDP	86 (18.14)	242 (51.06)	SJP	22 (4.64)	38 (8.02)
70A	TRS	301 (58.79)	TDP	144 (28.13)	157 (30.66)	BJP	38 (7.42)	29 (5.66)
71	TRS	463 (54.6)	TDP	258 (30.42)	205 (24.18)	BJP	65 (7.67)	62 (7.31)
72	TRS	289 (53.62)	TDP	188 (34.88)	101 (18.74)	BJP	39 (7.24)	23 (4.27)
73	TRS	375 (52.67)	TDP	229 (32.16)	146 (20.51)	BJP	65 (9.13)	43 (6.04)
74	TRS	453 (61.38)	TDP	205 (27.78)	248 (33.6)	BJP	40 (5.42)	40 (5.42)
75	TRS	220 (55.84)	TDP	133 (33.76)	87 (22.08)	BJP	30 (7.61)	11 (2.79)
75A	TRS	226 (50)	TDP	159 (35.18)	67 (14.82)	BJP	32 (7.08)	35 (7.74)
76	TRS	261 (48.97)	TDP	217 (40.71)	44 (8.26)	BJP	32 (6)	23 (4.32)
77	TRS	328 (53.59)	TDP	206 (33.66)	122 (19.93)	BJP	47 (7.68)	31 (5.07)
78	TRS	277 (53.17)	TDP	177 (33.97)	100 (19.2)	BJP	39 (7.49)	28 (5.37)
79	TRS	451 (54.6)	TDP	255 (30.87)	196 (23.73)	BJP	64 (7.75)	56 (6.78)
80	TRS	253 (56.73)	TDP	153 (34.3)	100 (22.43)	BJP	26 (5.83)	14 (3.14)
81	TRS	247 (53.93)	TDP	130 (28.38)	117 (25.55)	BJP	59 (12.88)	22 (4.8)
81A	TRS	336 (62.69)	TDP	136 (25.37)	200 (37.32)	BJP	31 (5.78)	33 (6.16)
82	TRS	448 (56.85)	TDP	197 (25)	251 (31.85)	BJP	95 (12.06)	48 (6.09)
83	TRS	377 (53.86)	TDP	183 (26.14)	194 (27.72)	BJP	87 (12.43)	53 (7.57)
84	TRS	319 (50.39)	TDP	235 (37.12)	84 (13.27)	BJP	40 (6.32)	39 (6.16)
85	TRS	234 (45.35)	TDP	188 (36.43)	46 (8.92)	BJP	56 (10.85)	38 (7.36)
86	TDP	365 (53.21)	TRS	252 (36.73)	113 (16.48)	BJP	43 (6.27)	26 (3.79)
87	TRS	313 (48.15)	TDP	252 (38.77)	61 (9.38)	BJP	45 (6.92)	40 (6.15)
88	TRS	479 (60.94)	TDP	187 (23.79)	292 (37.15)	BJP	59 (7.51)	61 (7.76)
89	TRS	444 (59.84)	TDP	168 (22.64)	276 (37.2)	BJP	64 (8.63)	66 (8.89)
90	TRS	544 (66.83)	TDP	175 (21.5)	369 (45.33)	BJP	59 (7.25)	36 (4.42)
91	TRS	327 (54.41)	TDP	183 (30.45)	144 (23.96)	BJP	57 (9.48)	34 (5.66)
91A	TRS	268 (50.47)	TDP	168 (31.64)	100 (18.83)	BJP	48 (9.04)	47 (8.85)
92	TRS	310 (58.27)	TDP	115 (21.62)	195 (36.65)	BJP	51 (9.59)	56 (10.53)
93	TRS	338 (63.06)	TDP	138 (25.75)	200 (37.31)	BJP	34 (6.34)	26 (4.85)
94	TRS	245 (55.06)	TDP	128 (28.76)	117 (26.3)	BJP	30 (6.74)	42 (9.44)
94A	TRS	249 (56.08)	TDP	134 (30.18)	115 (25.9)	BJP	35 (7.88)	26 (5.86)
95	TRS	417 (55.01)	TDP	225 (29.68)	192 (25.33)	BJP	69 (9.1)	47 (6.2)
96	TRS	311 (45.07)	TDP	277 (40.14)	34 (4.93)	BJP	60 (8.7)	42 (6.09)
								Contd

Contd....

DISCLAIMER

The Terms of Use and Disclaimer of Datanet India Private Limited (hereinafter referred to as "Datanet") for use of this analysis report of **Uppal Assembly Constituency (Uppal Vidhan Sabha)** :-

- 1. **Assembly Factbook**[™] is a Registered Trade Mark owned by Datanet.
- 2. All the maps are sketched and graphical representation only and have not been drawn to the scale and also not to represent the actual geographical area or boundary of the unit.
- 3. The data for the aforesaid analysis is based on authentic sources and has been culled from the various publications of Census, CSO and NSSO for district and block level data, various central and state government departments, Central & State Elections Commissions and the concerned Returning Officers' releases, Electoral Rolls, Election results and allied publications, internal assessment, surveys, estimates and analysis. Therefore, certain adjustment of data at micro level may have been done to arrive closer to the macro data.
- 4. Data have been provided on an "As Is" and "As AVAILABLE" basis
- 5. The colours shown in the maps or diagram and charts of a particular party, alliance or AC are indicative and do not represent them.
- 6. This publication which includes maps, sheets, graphs and data would be the property under copyright of Datanet only. The user may use these for its internal study, analysis and research purposes. It's public display, re-selling or any commercial uses by the user are not allowed.
- 7. Datanet has taken due care and caution in compilation and processing of data and allied information, but does not guarantee the accuracy, adequacy or completeness of any information/analysis and will be not responsible for any errors or omissions or for the results obtained from the use of such information/analysis.
- 8. All the contents for the publication have been culled from various authentic sources and Datanet reasonably believes such sources to be reliable, but does not make any representations, express or implied as to the accuracy or fitness of use of such information. The information or contents of the information/analysis do not constitute advice and should not be relied upon in making (or refraining from making) any decision. Any reliance placed upon the information provided by Datanet is the sole responsibility and strictly at the user's risk.
- 9. In no event will Datanet be liable for any damages (including, without limitation, damages for loss of business projects, or loss of profits) arising in contract, tort or otherwise from the use of or inability to use any of its contents, or from any action taken (or refrained from being taken) as a result of using the analysis or any of its contents. Datanet its directors, owners, editors, officials, employees, distributor and agents or any associate will not be liable for any errors in the information contained or any consequences arising from the use of the contents of the provided information/analysis.
- 10. If any provision of these terms and conditions is held invalid or illegal or unenforceable for any reason by any court of competent jurisdiction, such provision shall be severed and the remainder of provisions of the terms and conditions shall continue in full force and effect as if the Term of Use had been executed with the invalid, illegal or unenforceable provision eliminated.
- 11. If there are any discrepancies in the information provided, please bring it to attention of Datanet for suitable rectification measures.

Buy Online This Complete Book At

Datanet India eBooks Store

www.indiastatpublications.com

or go directly at

http://www.indiastatpublications.com/ Assembly_factbook/Telangana/Malkajgiri/ Uppal

indiastatelections

