

# **West Bengal**

# **Assembly Factbook**™

**Bally Assembly Constituency** 



Key Electoral Data of Bally Assembly Constituency (Vidhan Sabha)



(i) indiastat publications

# West Bengal Assembly Factbook<sup>™</sup>

**Bally Assembly Constituency** 



**Bally Vidhan Sabha** 

#### **Editor & Director**

Dr. R.K. Thukral

#### **Research Editor**

Dr. Shafeeg Rahman

#### Compiled, Researched and Published by

**Datanet India Pvt. Ltd.** 

D-100, 1st Floor, Okhla Industrial Area, Phase-I, New Delhi- 110020.

Ph.: 91-11- 43580781-84

Email: support@indiastatpublications.com Website: www.indiastatelections.com

#### **Online Book Store:**

www.indiastatpublications.com

**Report No.:** AFB/WB-169-0125

**ISBN**: 978-93-5293-834-6

First Edition: January, 2018

**Eighth Updated Edition:** January, 2025

Price: Rs. 11500/-

US\$ 310

#### © Datanet India Pvt. Ltd.

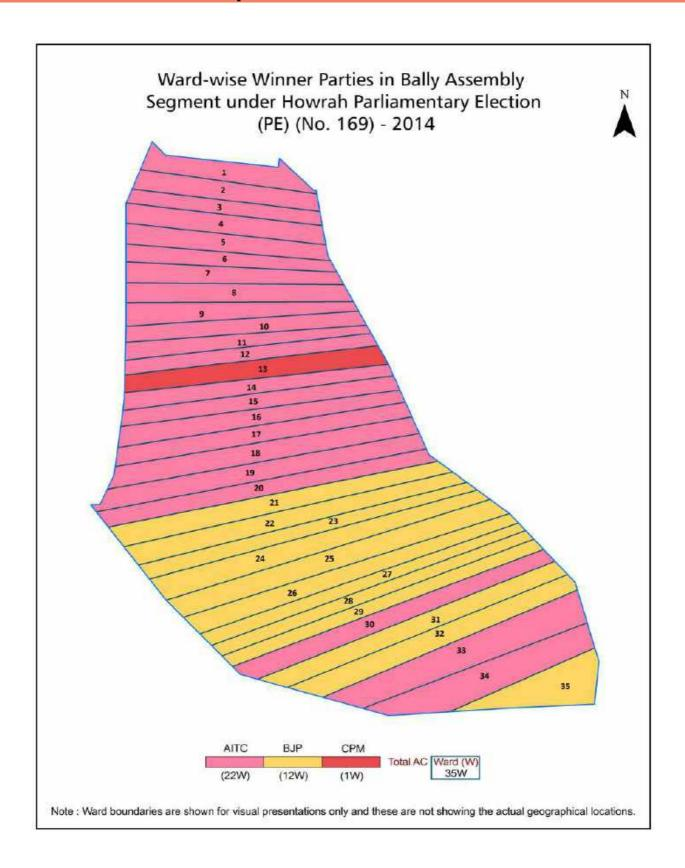
All rights reserved. No part of this book may be reproduced, stored in a retrieval system or transmitted in any form or by any means, mechanical photocopying, photographing, scanning, recording or otherwise without the prior written permission of the publisher. Please refer to Disclaimer at page no. 106 for the use of this publication.

Printed in India

## Contents

No.	Particulars	Page No.			
1	Introduction  Assembly Constituency - (Vidhan Sabha) at a Glance   Features of Assembly as per Delimitation Commission of India (2008)	1-2			
2	Location and Political Maps  Location Map   Boundaries of Assembly Constituency - (Vidhan Sabha) in  District   Boundaries of Assembly Constituency under Parliamentary  Constituency - (Lok Sabha)   Ward-wise Winner Parties- 2024, 2021, 2019, 2014, 2011 and 2009	3-10			
3	Administrative Setup (2011)  District   Sub-district   Towns   Villages   Inhabited Villages   Uninhabited Villages   Village Panchayat   Intermediate Panchayat	11			
4	<b>Demographics (2011)</b> Population   Households   Rural/Urban Population   Ward by Population Size   Sex Ratio (Total & 0-6 Years)   Religious Population   Social Population   Literacy Rate	12			
5	Electoral Features  Important Dates of Last Elections Held   Electors by Gender   Service Electors   Voters   Voters Turnout   Polling Stations & Average Number of Electors per Polling Station   Electors by Age Group   Present Elected Representatives				
6	Historical Summary Election Results  Vote Share of Major Parties   Winning Margin (Number & Percentage)   Polarity of Parties   Summary Result of Assembly Segment of Parliamentary Elections 2024, 2019, 2014, 2009, 2004 and 1999   Summary Result of Assembly Elections 2024, 2021, 2016, 2011, 2006, 2001, 1996, 1991, 1987, 1982, 1977, 1972, 1971, 1969, 1967, 1962, 1957 and 1952	19-44			
7	Polling Station Level Election Results  Name and Number of Polling Station 2024, 2021, 2019, 2014, 2011 and 2009   Polling Station-wise Electors, Voters & Voters Turnout 2024, 2021, 2019, 2014, 2011 and 2009   Polling Station wise Elections Results 2024, 2021, 2019, 2014, 2011 and 2009	45-101			
8	Share of Assembly Constituency Share of Assembly Constituency - (Vidhan Sabha) in State, District and Parliamentary Constituency - (Lok Sabha)	102			
9	Abbreviation & Sources	104-105			
10	Disclaimer	106			

## **Location & Political Map**



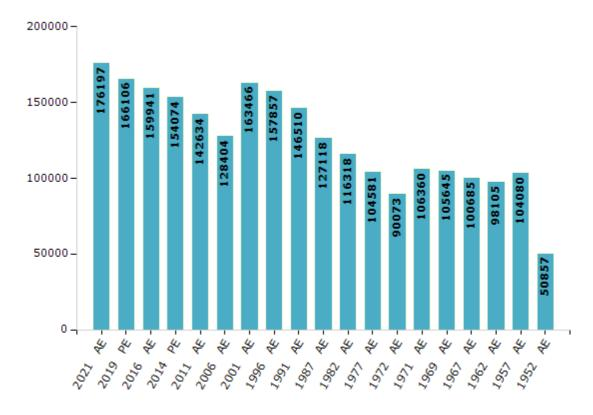
#### **Electoral Features**

#### **Electors by Male & Female**

Year	Male	Female	Others	Total
2021 AE	93561	82633	3	176197
2019 PE	88794	77308	4	166106
2016 AE	86318	73621	2	159941
2014 PE	84531	69541	2	154074
2011 AE	79639	62995	0	142634
2009 PE	-	-	-	-
2006 AE	73944	54460	-	128404
2004 PE	-	-	-	-
2001 AE	97655	65811	-	163466
1999 PE	-	-	-	-
1996 AE	95005	62852	-	157857

Year	Male	Female	Others	Total
1991 AE	77912	68598	-	146510
1987 AE	69946	57172	-	127118
1982 AE	73351	42967	-	116318
1977 AE	60619	43962	-	104581
1972 AE	49548	40525	-	90073
1971 AE	63877	42483	-	106360
1969 AE	63387	42258	-	105645
1967 AE	-	-	-	100685
1962 AE	-	-	-	98105
1957 AE	-	-	-	104080
1952 AE	-	-	-	50857

#### Number of Electors



Note: AE: Assembly Election, PE: Assembly Segment of Parliamentary Election

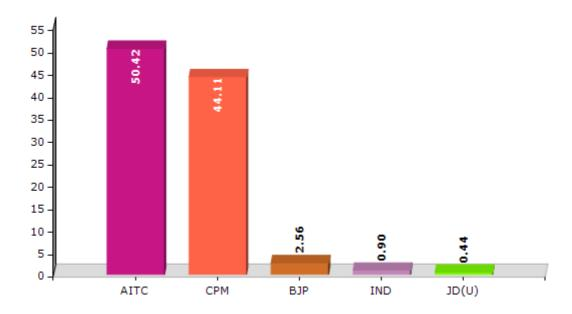


#### **Historical Summary Election Results**

#### **Summary Result of Assembly Election - 2011**

Candidate Name	Party	Votes	Votes %
Sultan Singh	AITC	52770	50.42
Kanika Ganguly	СРМ	46170	44.11
Bharat Bhushan Ojha	ВЈР	2677	2.56
Suman Dolui	IND	947	0.9
Saumadip Chatterjee	JD(U)	458	0.44
Shibashis Sarkar	IND	455	0.43
Bholanath Pramanik	IND	266	0.25
Subhasish Sarkar	IND	249	0.24
Umed Singh Chaudhuri	IND	143	0.14
Tripti Ghosh	IND	137	0.13
Keya Ganguly	IND	135	0.13
Jayanta Sarkar	IND	129	0.12
Anjana Chowdhury	IND	129	0.12

#### Votes Percentage of Top Parties - 2011



#### **Polling Station Level Election Results**

#### Number and Name of Polling Stations (PS) (2011)

Number of Polling Stations	Name of Polling Stations	Number of Polling Stations	Name of Polling Stations
1	Bali Haptabajar Hindi Primary School ,Room - 1	18A	Prabodh Bhavan ,Room - 1
2	Bali Haptabajar Hindi Primary School ,Room - 2	19	Bali Shiksha Niketan ,Room - 1
3	Bali Jutemill Milas Co. Primary School ,Room - 1	19A	Bali Shiksha Niketan ,Room - 1
4	Bali Jutemill Milas Co. Primary School ,Room - 2	20	Bali Shiksha Niketan ,Room - 2
5	Bali Jutemill Milas Co. Primary School ,Room - 3	20A	Bali Shiksha Niketan ,Room - 2
6	Madel Kindar Garten School ( Ih Mr. ) ,Room - 1	21	Bali Santiram Bidyalaya ,Room - 1
7	Madel Kindar Garten School ( Ih Mr. ) ,Room - 2	22	Bali Santiram Bidyalaya ,Room - 2
8	Madel Kindar Garten School ( Ih Mr. ) ,Room - 3	23	Bali Santiram Bidyalaya ,Room - 3
8A	Madel Kindar Garten School ( Ih Mr. ) ,Room - 3	24	Bali Santiram Bidyalaya ,Room - 4
9	Bali Chaitalpara M . F. Primary School ,Room - 1	25	Bali Santiram Bidyalaya ,Room - 5
10	Bali Chaitalpara M . F . Primary School ,Room - 2	26	Chiladen Home English Midium School ,Room - 1
11	Bali Girls High School ,Room - 1	27	Kalyaneshwar Sanmilani ,Room - 1
12	Bali Girls High School ,Room - 2	27A	Kalyaneshwar Sanmilani ,Room - 1
13	Bali Girls High School ,Room - 3	28	Purbasha Library ,Room - 1
14	Bali Bangashishu Girls High School ,Room - 1	29	Chiladen Home English Midium School ,Room - 2
15	Bali Bangashishu Girls High School ,Room - 2	30	Deoyanagaji Road G . S . F . P . Prathamik Bidyala ,Room - 1
15A	Bali Bangashishu Girls High School ,Room - 2	30A	Deoyanagaji Road G . S . F . P . Prathamik Bidyala ,Room - 1
16	Bali Bangashishu Girls High School ,Room - 3	31	Sarojini Spoting Club ,Room - 1
16A	Bali Bangashishu Girls High School ,Room - 3	31A	Sarojini Spoting Club ,Room - 1
17	Jora Ashwatthatala High School ,Room - 1	32	Netaji Subhas M F Praimary School ,Room - 1
18	Prabodh Bhavan ,Room - 1	32A	Netaji Subhas M F Praimary School ,Room - 1

Contd....



#### **Polling Station Level Election Results**

Polling Station-wise Votes Secured by Overall Top Five Parties in Bally Assembly in Assembly Election (AE) under Howrah Parliamentary Constituency in West Bengal (2011)

Number of Polling Station	Winner - Sultan Singh (AITC)	Runner-up - Kanika Ganguly (CPM)	3rd - Bharat Bhushan Ojha (BJP)	4th - Suman Dolui (IND)	5th - Saumadip Chatterjee (JD(U))	Other	Total Votes Secured
29	388	236	10	1	2	6	643
30	268	266	10	2	2	2	550
30A	243	240	6	4	1	1	495
31	311	298	13	3	2	4	631
31A	304	318	17	0	0	3	642
32	374	279	9	1	3	4	670
32A	284	214	5	3	3	3	512
33	320	222	7	2	1	4	556
33A	314	252	5	5	1	5	582
34	321	337	6	2	2	6	674
35	287	272	15	5	0	5	584
36	344	235	11	0	5	5	600
36A	202	292	11	0	1	5	511
37	458	409	23	10	2	9	911
38	NV	NV	NV	NV	NV	NV	NV
39	373	318	10	2	3	9	715
39A	304	312	13	2	5	9	645
40	393	321	13	5	1	5	738
41	257	234	9	3	1	5	509
41A	283	178	8	5	4	7	485
42	332	308	11	8	1	9	669
43	249	233	20	5	0	14	521
43A	199	229	16	7	6	5	462
44	324	326	10	2	3	2	667
44A	265	258	14	2	1	5	545
45	340	267	24	1	2	7	641
45A	263	225	13	6	3	12	522
46	266	336	7	1	1	1	612
46A	229	183	9	1	1	8	431
47	340	289	15	3	1	18	666
48	135	303	11	3	4	1	457
48A	198	249	12	1	2	2	464
49	318	352	15	5	3	9	702
50	349	234	12	7	4	12	618
51	391	367	23	14	3	27	825

Contd....



#### **Polling Station Level Election Results**

Winner, Runner-up and 3rd Party Position & Winning Margin According to Polling Stations in Bally Assembly in Assembly Election (AE) under Howrah Parliamentary Constituency in West Bengal (2011)

Polling Station Number	Winner Party	Winner Votes (%)	Runner- up Party	Runner- up Votes (%)	Winning Margin Votes (%)	Third Party	Third Party Votes (%)	Other Votes (%)
52	AITC	432 (54.2)	CPM	323 (40.53)	109 (13.67)	ВЈР	21 (2.63)	21 (2.63)
53	AITC	368 (51.69)	CPM	296 (41.57)	72 (10.12)	ВЈР	27 (3.79)	21 (2.95)
54	AITC	477 (59.63)	CPM	305 (38.13)	172 (21.5)	ВЈР	12 (1.5)	6 (0.75)
55	AITC	355 (54.78)	CPM	268 (41.36)	87 (13.42)	ВЈР	11 (1.7)	14 (2.16)
56	AITC	468 (53.92)	CPM	347 (39.98)	121 (13.94)	ВЈР	19 (2.19)	34 (3.92)
57	СРМ	353 (53.48)	AITC	273 (41.36)	80 (12.12)	ВЈР	18 (2.73)	16 (2.42)
57A	AITC	357 (55.69)	CPM	256 (39.94)	101 (15.75)	ВЈР	17 (2.65)	11 (1.72)
58	AITC	388 (58.7)	CPM	256 (38.73)	132 (19.97)	ВЈР	7 (1.06)	10 (1.51)
58A	AITC	231 (47.73)	CPM	222 (45.87)	9 (1.86)	ВЈР	19 (3.93)	12 (2.48)
59	СРМ	418 (48.72)	AITC	411 (47.9)	7 (0.82)	ВЈР	18 (2.1)	11 (1.28)
60	CPM	418 (51.04)	AITC	357 (43.59)	61 (7.45)	ВЈР	16 (1.95)	28 (3.42)
61	СРМ	454 (52.98)	AITC	368 (42.94)	86 (10.04)	ВЈР	16 (1.87)	19 (2.22)
62	AITC	264 (49.07)	CPM	263 (48.88)	1 (0.19)	ВЈР	4 (0.74)	7 (1.3)
62A	СРМ	399 (71.89)	AITC	144 (25.95)	255 (45.94)	ВЈР	6 (1.08)	6 (1.08)
63	AITC	393 (57.54)	CPM	247 (36.16)	146 (21.38)	ВЈР	15 (2.2)	28 (4.1)
64	AITC	329 (60.59)	CPM	180 (33.15)	149 (27.44)	ВЈР	14 (2.58)	20 (3.68)
64A	AITC	250 (49.41)	CPM	230 (45.45)	20 (3.96)	ВЈР	10 (1.98)	16 (3.16)
65	AITC	302 (52.07)	CPM	232 (40)	70 (12.07)	ВЈР	19 (3.28)	27 (4.66)
66	AITC	516 (59.65)	CPM	298 (34.45)	218 (25.2)	ВЈР	29 (3.35)	22 (2.54)
67	AITC	255 (61.89)	CPM	117 (28.4)	138 (33.49)	ВЈР	18 (4.37)	22 (5.34)
67A	AITC	223 (59.95)	CPM	113 (30.38)	110 (29.57)	ВЈР	28 (7.53)	8 (2.15)
68	AITC	375 (57.78)	CPM	238 (36.67)	137 (21.11)	ВЈР	16 (2.47)	20 (3.08)
68A	CPM	268 (48.11)	AITC	245 (43.99)	23 (4.12)	ВЈР	13 (2.33)	31 (5.57)
69	AITC	303 (57.39)	CPM	203 (38.45)	100 (18.94)	ВЈР	10 (1.89)	12 (2.27)
69A	AITC	306 (54.55)	CPM	239 (42.6)	67 (11.95)	ВЈР	7 (1.25)	9 (1.6)
70	AITC	249 (52.2)	CPM	210 (44.03)	39 (8.17)	ВЈР	9 (1.89)	9 (1.89)
70A	AITC	325 (58.35)	CPM	210 (37.7)	115 (20.65)	ВЈР	15 (2.69)	7 (1.26)
71	СРМ	210 (53.57)	AITC	156 (39.8)	54 (13.77)	IND (SD)	7 (1.79)	19 (4.85)
72	AITC	284 (59.04)	CPM	158 (32.85)	126 (26.19)	ВЈР	23 (4.78)	16 (3.33)
73	AITC	432 (63.34)	CPM	204 (29.91)	228 (33.43)	ВЈР	15 (2.2)	31 (4.55)
74	AITC	283 (61.26)	CPM	136 (29.44)	147 (31.82)	ВЈР	17 (3.68)	26 (5.63)
74A	AITC	275 (68.24)	СРМ	99 (24.57)	176 (43.67)	ВЈР	11 (2.73)	18 (4.47)
75	AITC	417 (61.87)	CPM	194 (28.78)	223 (33.09)	ВЈР	24 (3.56)	39 (5.79)
76	AITC	195 (51.59)	СРМ	145 (38.36)	50 (13.23)	ВЈР	22 (5.82)	16 (4.23)
76A	AITC	143 (54.17)	CPM	101 (38.26)	42 (15.91)	ВЈР	9 (3.41)	11 (4.17)

Contd....



#### **DISCLAIMER**

The Terms of Use and Disclaimer of Datanet India Private Limited (hereinafter referred to as "Datanet") for use of this analysis report of **Bally Assembly Constituency (Bally Vidhan Sabha)**:-

- 1. **Assembly Factbook™** is a Registered Trade Mark owned by Datanet.
- 2. All the maps are sketched and graphical representation only and have not been drawn to the scale and also not to represent the actual geographical area or boundary of the unit.
- 3. The data for the aforesaid analysis is based on authentic sources and has been culled from the various publications of Census, CSO and NSSO for district and block level data, various central and state government departments, Central & State Elections Commissions and the concerned Returning Officers' releases, Electoral Rolls, Election results and allied publications, internal assessment, surveys, estimates and analysis. Therefore, certain adjustment of data at micro level may have been done to arrive closer to the macro data.
- 4. Data have been provided on an "As Is" and "As AVAILABLE" basis
- 5. The colours shown in the maps or diagram and charts of a particular party, alliance or AC are indicative and do not represent them.
- 6. This publication which includes maps, sheets, graphs and data would be the property under copyright of Datanet only. The user may use these for its internal study, analysis and research purposes. It's public display, re-selling or any commercial uses by the user are not allowed.
- 7. Datanet has taken due care and caution in compilation and processing of data and allied information, but does not guarantee the accuracy, adequacy or completeness of any information/analysis and will be not responsible for any errors or omissions or for the results obtained from the use of such information/analysis.
- 8. All the contents for the publication have been culled from various authentic sources and Datanet reasonably believes such sources to be reliable, but does not make any representations, express or implied as to the accuracy or fitness of use of such information. The information or contents of the information/analysis do not constitute advice and should not be relied upon in making (or refraining from making) any decision. Any reliance placed upon the information provided by Datanet is the sole responsibility and strictly at the user's risk.
- 9. In no event will Datanet be liable for any damages (including, without limitation, damages for loss of business projects, or loss of profits) arising in contract, tort or otherwise from the use of or inability to use any of its contents, or from any action taken (or refrained from being taken) as a result of using the analysis or any of its contents. Datanet its directors, owners, editors, officials, employees, distributor and agents or any associate will not be liable for any errors in the information contained or any consequences arising from the use of the contents of the provided information/analysis.
- 10. If any provision of these terms and conditions is held invalid or illegal or unenforceable for any reason by any court of competent jurisdiction, such provision shall be severed and the remainder of provisions of the terms and conditions shall continue in full force and effect as if the Term of Use had been executed with the invalid, illegal or unenforceable provision eliminated.
- 11. If there are any discrepancies in the information provided, please bring it to attention of Datanet for suitable rectification measures.

# **Buy Online This Complete Book At**

# **Datanet India eBooks Store**

www.indiastatpublications.com

or go directly at

http://www.indiastatpublications.com/ Assembly\_factbook/West\_Bengal/Howrah/ Bally 1 indiastatelections

