

# Tamil Nadu **Assembly Factbook**<sup>™</sup> Coimbatore (North) Assembly Constituency



Key Electoral Data of Coimbatore (North) Assembly Constituency (Vidhan Sabha)

(i) indiastat publications

# Tamil Nadu **Assembly Factbook**<sup>™</sup> Coimbatore (North) Assembly Constituency



### Coimbatore (North) Vidhan Sabha

#### **Editor & Director**

Dr. R.K. Thukral

#### **Research Editor**

Dr. Shafeeq Rahman

#### Compiled, Researched and Published by

Datanet India Pvt. Ltd. D-100, 1st Floor, Okhla Industrial Area, Phase-I, New Delhi- 110020. Ph.: 91-11- 43580781-84 Email : support@indiastatpublications.com Website : www.indiastatelections.com

#### **Online Book Store :**

www.indiastatpublications.com

Report No. : AFB/TN-118-0125

**ISBN :** 978-93-5313-732-8

First Edition : January, 2018

#### Eighth Updated Edition : January, 2025

Price : Rs. 11500/-

US\$ 310

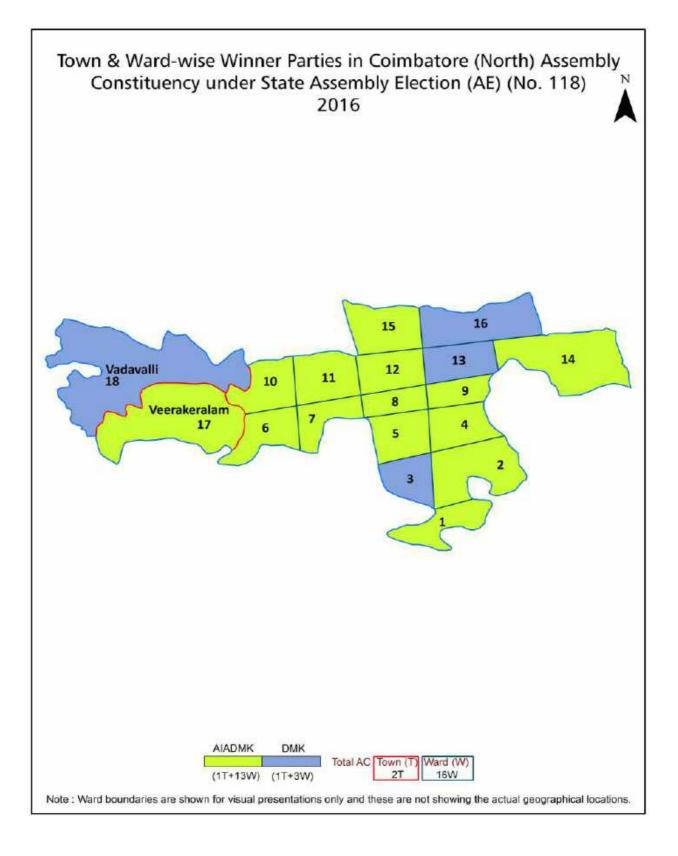
#### © Datanet India Pvt. Ltd.

All rights reserved. No part of this book may be reproduced, stored in a retrieval system or transmitted in any form or by any means, mechanical photocopying, photographing, scanning, recording or otherwise without the prior written permission of the publisher. Please refer to Disclaimer at page no. 226 for the use of this publication.

Printed in India

No.	Particulars	Page No.
1	<b>Introduction</b> Assembly Constituency - (Vidhan Sabha) at a Glance   Features of Assembly as per Delimitation Commission of India (2008)	1-2
2	Location and Political Maps Location Map   Boundaries of Assembly Constituency - (Vidhan Sabha in District   Boundaries of Assembly Constituency under Parliamentary Constituency - (Lok Sabha)   Town & Ward-wise Winner Parties- 2024, 2021, 2019, 2016, 2014, 2011 and 2009	3-11
3	Administrative Setup (2011) District   Sub-district   Towns   Villages   Inhabited Villages   Uninhabited Villages   Village Panchayat   Intermediate Panchayat	12
4	<b>Demographics (2011)</b> Population   Households   Rural/Urban Population   Towns and Ward by Population Size   Sex Ratio (Total & 0-6 Years)   Religious Population   Social Population   Literacy Rate	13-15
5	<b>Electoral Features</b> Important Dates of Last Elections Held   Electors by Gender   Service Electors   Voters   Voters Turnout   Polling Stations & Average Number of Electors per Polling Station   Electors by Age Group   Present Elected Representatives	16-21
6	<b>Historical Summary Election Results</b> Vote Share of Major Parties   Winning Margin (Number & Percentage   Polarity of Parties   Summary Result of Assembly Segment of Parliamentary Elections 2024, 2019, 2014 and 2009   Summary Result of Assembly Elections 2021, 2016 and 2011	22-31
7	Polling Station Level Election Results Name and Number of Polling Station 2024, 2021, 2019, 2016, 2014, 2011 and 2009   Polling Station-wise Electors, Voters & Voters Turnout 2024, 2021, 2019, 2016, 2014, 2011 and 2009   Polling Station wise Elections Results 2024, 2021, 2019, 2016, 2014, 2011 and 2009	32-221
8	Share of Assembly Constituency Share of Assembly Constituency - (Vidhan Sabha) in State, District and Parliamentary Constituency - (Lok Sabha)	222
9	Abbreviation & Sources	223-225
10	Disclaimer	226

#### **Location & Political Map**

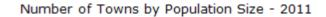


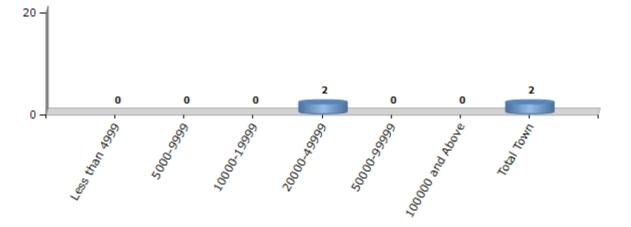


#### **Demographics**

#### Number of Towns by Population Size - 2011

Less than	5000-9999	10000-	20000-	50000-	100000 and	Total
4999		19999	49999	99999	Above	Town
0	0	0	2	0	0	2





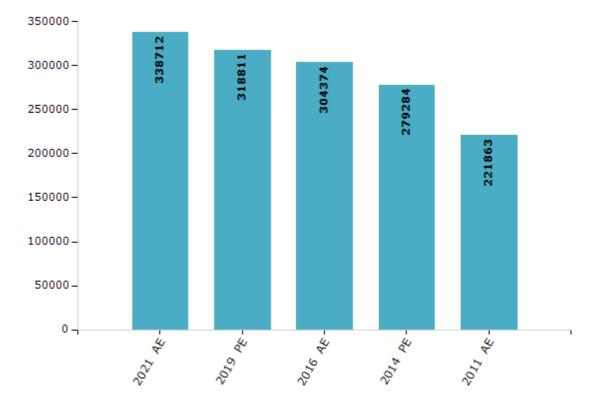


#### **Electoral Features**

#### **Electors by Male & Female**

Year	Male	Female	Others	Total	Year	Male	Female	Others	Total
2021 AE	170519	168155	38	338712	1999 PE	-	-	-	-
2019 PE	160582	158198	31	318811	1996 AE	-	-	-	-
2016 AE	153518	150842	14	304374	1991 AE	-	-	-	-
2014 PE	141644	137634	6	279284	1989 AE	-	-	-	-
2011 AE	112883	108980	-	221863	1984 AE	-	-	-	-
2009 PE	-	-	-	-	1980 AE	-	-	-	-
2006 AE	-	-	-	-	1977 AE	-	-	-	-
2004 PE	-	-	-	-	1971 AE	-	-	-	-
2001 AE	-	-	-	-	1967 AE	-	-	-	-

Number of Electors



Note : AE : Assembly Election, PE : Assembly Segment of Parliamentary Election

### indiastatelections



#### **Historical Summary Election Results**

#### **Summary Result of Assembly Election - 2016**

Candidate Name	Party	Votes	Votes %
Arun Kumar, P.R.G.	AIADMK	77540	41.05
S.Meenalogu	DMK	69816	36.96
Kannan Alias S.Devaraj	BJP	16741	8.86
S.M.@ Murugan, P.	DMDK	12153	6.43
Balendran, C.B.	ΝΤΚ	3114	1.65
Kamaraj Natesan	РМК	2196	1.16
Sanganoor Premkumar	KMDK	1036	0.55
Narayanamoorthy, (Professor Dr), S.	IND	397	0.21
Antony Louis, S.	IND	331	0.18
Dennis Kovil Pillai, E.	GMI	303	0.16
Manimaran, A.	IND	249	0.13
Satheesh Kumar, R.	IND	131	0.07
Vijayakumar, D.	RPI(A)	130	0.07
Maruthachalam, V.	VBMP	92	0.05
Pushpanantham, V.	PPIS	79	0.04
	ΝΟΤΑ	4574	2.42



#### **Polling Station Level Election Results**

#### Number and Name of Polling Stations (PS) (2021)

Number of Polling Stations	Name of Polling Stations
1	Coporation Middle School East 1st room from North Vadavalli South, Thondamuthur Road, Vadavalli 641041
1A	Coporation Middle School East 1st room from North Vadavalli South,Thondamuthur Road,Vadavalli 641041
2	Coporation Middle School facing East 2nd room from North Vadavalli South,Thondamuthur Road,Vadavalli 641041
3	Corporation Middle School facing Eastsouthern building 1st Double Door room from North Vadavalli South,Thondamuthur Road,Vadavalli 641041
ЗА	Corporation Middle School facing Eastsouthern building 1st Double Door room from North Vadavalli South,Thondamuthur Road,Vadavalli 641041
4	Coporation Middle School facing West 2nd room from North Vadavalli South,Thondamuthur Road,Vadavalli 641041
5	Coporation Middle School West 1st room from North Vadavalli South,Thondamuthur Road,Vadavalli 641041
5A	Coporation Middle School West 1st room from North Vadavalli South,Thondamuthur Road,Vadavalli 641041
6	Coporation Middle School facing east 1st room Tiled building with double Door from south,Vadavalli 641041
7	Coporation Middle School North side Building facing east 2nd room from south, Vadavalli 641041
7A	Coporation Middle School North side Building facing east 2nd room from south, Vadavalli 641041
8	Maruthamalai Devasthanam Hr. Sec. School North facing 2nd room from east,Vadavalli 641041
8A	Maruthamalai Devasthanam Hr. Sec. School North facing 2nd room from east,Vadavalli 641041
9	Maruthamalai Devasthanam Hr. Sec. School facing north 1st room from East,Vadavalli 641041
9A	Maruthamalai Devasthanam Hr. Sec. School facing north 1st room from East,Vadavalli 641041
10	Maruthamalai Devasthanam Hr. Sec. School West facing 2nd room from North,Vadavalli 641041
10A	Maruthamalai Devasthanam Hr. Sec. School West facing 2nd room from North,Vadavalli 641041
11	Maruthamalai Devasthanam Hr. Sec. School facing west 1st room from north, Vadavalli 641041
12	Maruthamalai Devasthanam Hr. Sec. School facing South 1st room from East,Vadavalli 641041
13	Maruthamalai Devasthanam Hr. Sec. School North Building south facing 2nd room from East,Vadavalli 641041
14	Maruthamalai Devasthanam Hr. Sec. School North Building South facing 3rd room from East,Vadavalli 641041

NI	
Number of Polling Stations	Name of Polling Stations
14A	Maruthamalai Devasthanam Hr. Sec. School North Building South facing 3rd room from East,Vadavalli 641041
15	Maruthamalai Devasthanam Hr. Sec. School North Building south facing 4th room from East,Vadavalli 641041
15A	Maruthamalai Devasthanam Hr. Sec. School North Building south facing 4th room from East,Vadavalli 641041
16	Coporation Middle School Northern Building facing south 1st room from west,Vadavalli 641041
17	Coporation Middle School Vadavalli North Building facing south 2nd room from West,Vadavalli 641041
18	Coporation Middle School Centrte building facing south1st room from West,Vadavalli 641041
19	Coporation Middle School Centre building facing south 2nd room from west,Vadavalli 641041
20	Coporation Middle School north facing first room from west,Vadavalli 641041
20A	Coporation Middle School north facing first room from west,Vadavalli 641041
21	Coporation Middle School Centre building Facing North 2nd room from west,Vadavalli 641041
22	Coporation Middle School Northern Building facing west 1st room from north,Vadavalli 641041
22A	Coporation Middle School Northern Building facing west 1st room from north,Vadavalli 641041
23	Coporation Middle School Tiled building Facing west 1st room from North,Vadavalli 641041
23A	Coporation Middle School Tiled building Facing west 1st room from North,Vadavalli 641041
24	Coporation Middle School Tiled building Facing west 2nd room from North,Vadavalli 641041
24A	Coporation Middle School Tiled building Facing west 2nd room from North,Vadavalli 641041
25	Coporation Middle School Facing North south side building 1st room from West,Vadavalli 641041
25A	Coporation Middle School Facing North south side building 1st room from West,Vadavalli 641041
26	Govt Higher Sec School facing West Double Door 1st room from North,Kalveerapampalayam 641046
26A	Govt Higher Sec School facing West Double Door 1st room from North,Kalveerapampalayam 641046
27	Govt Higher Sec School facing West Double Door 2nd room from North,Kalveerapampalayam 641046

Contd....

#### **Polling Station Level Election Results**

#### Polling Station-wise Votes Secured by Overall Top Five Parties in Coimbatore (North) Assembly in Assembly Election (AE) under Coimbatore Parliamentary Constituency in Tamil Nadu (2021)

Number of Polling Station	Winner - Amman K.Arjunan (AIADMK)	Runner-up - Shanmuga sundaram V.M (DMK)	3rd - Thangavelu R (MNM)	4th - Balendran C.B (NTK)	5th - Appathurai N.R (AMMKMNKZ)	ΝΟΤΑ	Other	Total Votes Secured
24	81	78	40	5	0	1	6	211
24A	159	125	49	15	2	4	5	359
25	100	107	36	11	0	3	1	258
25A	117	114	31	16	0	6	3	287
26	170	163	49	17	3	5	10	417
26A	163	127	59	13	2	4	5	373
27	347	314	46	33	10	5	7	762
28	238	303	15	22	6	3	5	592
28A	117	155	44	27	2	2	4	351
29	297	265	48	37	3	4	10	664
30	168	168	36	29	2	2	3	408
30A	107	134	14	18	2	0	4	279
31	254	264	66	36	2	6	7	635
32	107	76	29	21	0	2	2	237
32A	212	121	63	18	5	6	1	426
33	228	142	24	16	1	4	5	420
33A	232	144	41	25	3	0	7	452
34	269	350	30	55	6	4	16	730
35	209	188	55	43	1	2	10	508
36	210	158	36	22	2	4	9	441
36A	254	251	15	23	4	0	10	557
37	198	213	56	29	3	5	6	510
37A	168	150	58	20	3	8	7	414
38	301	238	22	9	1	4	13	588
39	276	193	20	6	3	3	9	510
40	304	210	40	17	12	5	3	591
41	159	131	33	14	2	1	5	345
41A	187	147	43	19	1	6	5	408
42	224	173	53	25	4	0	5	484
42A	155	147	46	18	2	3	0	371
43	249	204	35	32	4	6	10	540
43A	212	128	44	12	0	7	4	407
44	180	117	40	11	1	2	6	357
44A	154	110	52	11	1	4	3	335
45	188	166	29	20	0	4	6	413

Contd....

#### **Polling Station Level Election Results**

#### Winner, Runner-up and 3rd Party Position & Winning Margin According to Polling Stations in Coimbatore (North) Assembly in Assembly Election (AE) under Coimbatore Parliamentary Constituency in Tamil Nadu (2021)

Polling Station Number	Winner Party	Winner Votes (%)	Runner- up Party	Runner- up Votes (%)	Winning Margin Votes (%)	Third Party	Third Party Votes (%)	Other Votes (%)
49	AIADMK	232 (50)	DMK	149 (32.11)	83 (17.89)	MNM	43 (9.27)	40 (8.62)
49A	AIADMK	208 (43.24)	DMK	166 (34.51)	42 (8.73)	MNM	47 (9.77)	60 (12.47)
50	AIADMK	183 (46.33)	DMK	115 (29.11)	68 (17.22)	MNM	46 (11.65)	51 (12.91)
50A	AIADMK	129 (44.48)	DMK	89 (30.69)	40 (13.79)	MNM	44 (15.17)	28 (9.66)
51	AIADMK	212 (40.08)	DMK	193 (36.48)	19 (3.6)	MNM	80 (15.12)	44 (8.32)
51A	AIADMK	213 (39.01)	DMK	197 (36.08)	16 (2.93)	MNM	64 (11.72)	72 (13.19)
52	AIADMK	332 (48.82)	DMK	223 (32.79)	109 (16.03)	MNM	61 (8.97)	64 (9.41)
53	AIADMK	180 (41.47)	DMK	152 (35.02)	28 (6.45)	MNM	48 (11.06)	54 (12.44)
53A	AIADMK	137 (39.94)	DMK	111 (32.36)	26 (7.58)	MNM	56 (16.33)	39 (11.37)
54	DMK	161 (40.76)	AIADMK	151 (38.23)	10 (2.53)	MNM	61 (15.44)	22 (5.57)
54A	DMK	178 (41.2)	AIADMK	157 (36.34)	21 (4.86)	MNM	77 (17.82)	20 (4.63)
55	AIADMK	183 (41.78)	DMK	176 (40.18)	7 (1.6)	MNM	60 (13.7)	19 (4.34)
55A	DMK	201 (39.57)	AIADMK	185 (36.42)	16 (3.15)	MNM	82 (16.14)	40 (7.87)
56	AIADMK	199 (44.72)	DMK	187 (42.02)	12 (2.7)	MNM	25 (5.62)	34 (7.64)
56A	AIADMK	215 (53.09)	DMK	143 (35.31)	72 (17.78)	MNM	16 (3.95)	31 (7.65)
57	AIADMK	281 (53.63)	DMK	174 (33.21)	107 (20.42)	MNM	42 (8.02)	27 (5.15)
58	AIADMK	211 (50.84)	DMK	155 (37.35)	56 (13.49)	MNM	31 (7.47)	18 (4.34)
58A	AIADMK	232 (49.89)	DMK	184 (39.57)	48 (10.32)	MNM	19 (4.09)	30 (6.45)
59	AIADMK	306 (54.94)	DMK	190 (34.11)	116 (20.83)	MNM	27 (4.85)	34 (6.1)
60	AIADMK	409 (55.12)	DMK	214 (28.84)	195 (26.28)	MNM	62 (8.36)	57 (7.68)
61	AIADMK	167 (44.18)	DMK	136 (35.98)	31 (8.2)	MNM	36 (9.52)	39 (10.32)
61A	AIADMK	187 (43.79)	DMK	165 (38.64)	22 (5.15)	MNM	37 (8.67)	38 (8.9)
62	AIADMK	174 (46.4)	DMK	126 (33.6)	48 (12.8)	MNM	52 (13.87)	23 (6.13)
62A	AIADMK	150 (40.76)	DMK	140 (38.04)	10 (2.72)	MNM	60 (16.3)	18 (4.89)
63	DMK	215 (50.83)	AIADMK	153 (36.17)	62 (14.66)	MNM	26 (6.15)	29 (6.86)
63A	DMK	241 (49.59)	AIADMK	199 (40.95)	42 (8.64)	MNM	23 (4.73)	23 (4.73)
64	DMK	225 (50.11)	AIADMK	151 (33.63)	74 (16.48)	NTK	36 (8.02)	37 (8.24)
64A	DMK	230 (48.02)	AIADMK	175 (36.53)	55 (11.49)	MNM	34 (7.1)	40 (8.35)
65	DMK	144 (45.43)	AIADMK	118 (37.22)	26 (8.21)	MNM	34 (10.73)	21 (6.62)
65A	AIADMK	148 (44.71)	DMK	136 (41.09)	12 (3.62)	NTK	26 (7.85)	21 (6.34)
66	AIADMK	278 (45.42)	DMK	248 (40.52)	30 (4.9)	MNM	42 (6.86)	44 (7.19)
67	DMK	245 (39.45)	AIADMK	234 (37.68)	11 (1.77)	MNM	94 (15.14)	48 (7.73)
68	DMK	215 (44.06)	AIADMK	199 (40.78)	16 (3.28)	MNM	40 (8.2)	34 (6.97)
68A	DMK	265 (58.5)	AIADMK	129 (28.48)	136 (30.02)	MNM	37 (8.17)	22 (4.86)
69	AIADMK	209 (50.24)	DMK	136 (32.69)	73 (17.55)	MNM	35 (8.41)	36 (8.65)
69A	AIADMK	245 (52.24)	DMK	147 (31.34)	98 (20.9)	MNM	48 (10.23)	29 (6.18)
70	DMK	205 (47.79)	AIADMK	177 (41.26)	28 (6.53)	MNM	22 (5.13)	25 (5.83)
,								Contd

#### DISCLAIMER

The Terms of Use and Disclaimer of Datanet India Private Limited (hereinafter referred to as "Datanet") for use of this analysis report of **Coimbatore (North) Assembly Constituency (Coimbatore (North) Vidhan Sabha)** :-

- 1. **Assembly Factbook**<sup>™</sup> is a Registered Trade Mark owned by Datanet.
- 2. All the maps are sketched and graphical representation only and have not been drawn to the scale and also not to represent the actual geographical area or boundary of the unit.
- 3. The data for the aforesaid analysis is based on authentic sources and has been culled from the various publications of Census, CSO and NSSO for district and block level data, various central and state government departments, Central & State Elections Commissions and the concerned Returning Officers' releases, Electoral Rolls, Election results and allied publications, internal assessment, surveys, estimates and analysis. Therefore, certain adjustment of data at micro level may have been done to arrive closer to the macro data.
- 4. Data have been provided on an "As Is" and "As AVAILABLE" basis
- 5. The colours shown in the maps or diagram and charts of a particular party, alliance or AC are indicative and do not represent them.
- 6. This publication which includes maps, sheets, graphs and data would be the property under copyright of Datanet only. The user may use these for its internal study, analysis and research purposes. It's public display, re-selling or any commercial uses by the user are not allowed.
- 7. Datanet has taken due care and caution in compilation and processing of data and allied information, but does not guarantee the accuracy, adequacy or completeness of any information/analysis and will be not responsible for any errors or omissions or for the results obtained from the use of such information/analysis.
- 8. All the contents for the publication have been culled from various authentic sources and Datanet reasonably believes such sources to be reliable, but does not make any representations, express or implied as to the accuracy or fitness of use of such information. The information or contents of the information/analysis do not constitute advice and should not be relied upon in making (or refraining from making) any decision. Any reliance placed upon the information provided by Datanet is the sole responsibility and strictly at the user's risk.
- 9. In no event will Datanet be liable for any damages (including, without limitation, damages for loss of business projects, or loss of profits) arising in contract, tort or otherwise from the use of or inability to use any of its contents, or from any action taken (or refrained from being taken) as a result of using the analysis or any of its contents. Datanet its directors, owners, editors, officials, employees, distributor and agents or any associate will not be liable for any errors in the information contained or any consequences arising from the use of the contents of the provided information/analysis.
- 10. If any provision of these terms and conditions is held invalid or illegal or unenforceable for any reason by any court of competent jurisdiction, such provision shall be severed and the remainder of provisions of the terms and conditions shall continue in full force and effect as if the Term of Use had been executed with the invalid, illegal or unenforceable provision eliminated.
- 11. If there are any discrepancies in the information provided, please bring it to attention of Datanet for suitable rectification measures.

### **Buy Online This Complete Book At**

### **Datanet India eBooks Store**

#### www.indiastatpublications.com

or go directly at

http://www.indiastatpublications.com/ Assembly\_factbook/Tamil\_Nadu/Coimbatore/ Coimbatore\_(North)

# Indiastatelections

