

# **Tamil Nadu**

# **Assembly Factbook**<sup>™</sup>

Salem (South) Assembly Constituency




Key Electoral Data of Salem (South) Assembly Constituency (Vidhan Sabha)



indiastat publications

# Tamil Nadu Assembly Factbook<sup>™</sup>

Salem (South) Assembly Constituency



Salem (South) Vidhan Sabha

#### **Editor & Director**

Dr. R.K. Thukral

#### **Research Editor**

Dr. Shafeeq Rahman

#### Compiled, Researched and Published by

**Datanet India Pvt. Ltd.** 

D-100, 1st Floor, Okhla Industrial Area, Phase-I, New Delhi- 110020.

Ph.: 91-11- 43580781-84

Email: support@indiastatpublications.com Website: www.indiastatelections.com

#### **Online Book Store:**

www.indiastatpublications.com

**Report No.:** AFB/TN-090-0123

**ISBN**: 978-93-5313-846-2

First Edition: January, 2018

Sixth Updated Edition: January, 2023

Price: Rs. 11500/-

US\$ 310

#### © Datanet India Pvt. Ltd.

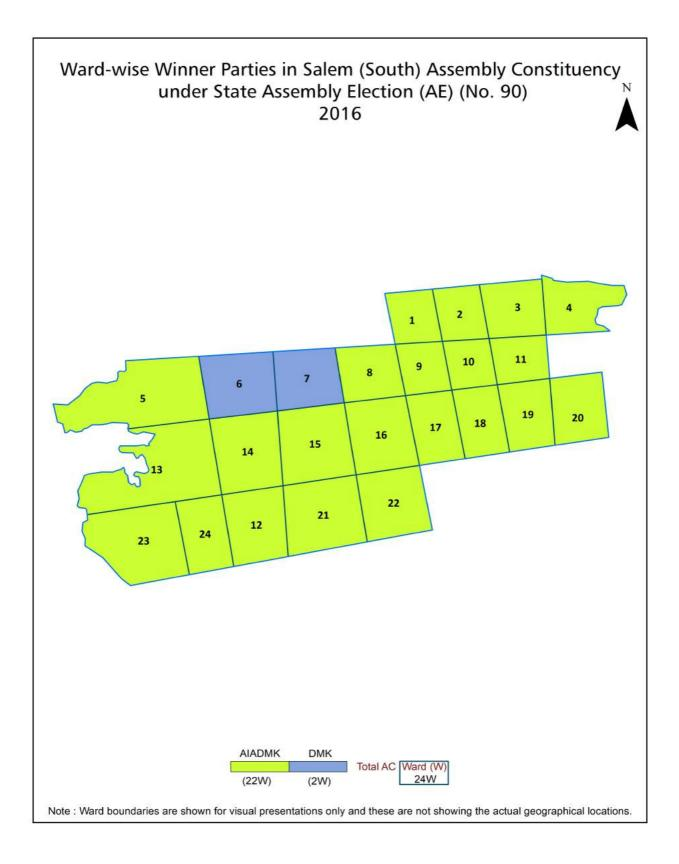
All rights reserved. No part of this book may be reproduced, stored in a retrieval system or transmitted in any form or by any means, mechanical photocopying, photographing, scanning, recording or otherwise without the prior written permission of the publisher. Please refer to Disclaimer at page no. 224 for the use of this publication.

Printed in India

### Contents

No.	Particulars	Page No.
1	Introduction  Assembly Constituency - (Vidhan Sabha) at a Glance   Features of Assembly as per Delimitation Commission of India (2008)	1-2
2	Location and Political Maps  Location Map   Boundaries of Assembly Constituency - (Vidhan Sabha) in  District   Boundaries of Assembly Constituency under Parliamentary  Constituency - (Lok Sabha)   Ward-wise Winner Parties- 2021, 2019, 2016, 2014, 2011 and 2009	3-11
3	Administrative Setup (2011)  District   Sub-district   Towns   Villages   Inhabited Villages   Uninhabited Villages   Village Panchayat   Intermediate Panchayat	12
4	Demographics (2011)  Population   Households   Rural/Urban Population   Ward by Population Size Sex Ratio (Total & 0-6 Years)   Religious Population   Social Population   Literacy Rate	13-14
5	Electoral Features  Important Dates of Last Elections Held   Electors by Gender   Service Electors   Voters   Voters Turnout   Polling Stations & Average Number of Electors per Polling Station   Electors by Age Group   Present Elected Representatives	15-20
6	Historical Summary Election Results  Vote Share of Major Parties   Winning Margin (Number & Percentage)   Polarity of Parties   Summary Result of Assembly Segment of Parliamentary Elections 2019, 2014 and 2009   Summary Result of Assembly Elections 2021, 2016 and 2011	21-30
7	Polling Station Level Election Results  Name and Number of Polling Station 2021, 2019, 2016, 2014, 2011 and 2009   Polling Station-wise Electors, Voters & Voters Turnout 2021, 2019, 2016, 2014, 2011 and 2009   Polling Station wise Elections Results 2021, 2019, 2016, 2014, 2011 and 2009	31-219
8	Share of Assembly Constituency Share of Assembly Constituency - (Vidhan Sabha) in State, District and Parliamentary Constituency - (Lok Sabha)	220
9	Abbreviation & Sources	221-223
10	Disclaimer	224

## **Location & Political Map**

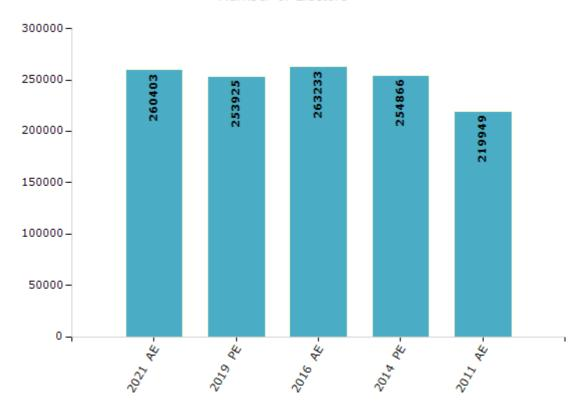


#### **Electoral Features**

#### **Electors by Male & Female**

Year	Male	Female	Others	Total	Year	Male	Female	Others	Total
2021 AE	127239	133142	22	260403	1999 PE	-	-	-	-
2019 PE	124598	129312	15	253925	1996 AE	-	-	-	-
2016 AE	129589	133618	26	263233	1991 AE	-	-	-	-
2014 PE	126700	128140	26	254866	1989 AE	-	-	-	-
2011 AE	110005	109925	19	219949	1984 AE	-	-	-	-
2009 PE	-	-	-	-	1980 AE	-	-	-	-
2006 AE	-	-	-	-	1977 AE	-	-	-	-
2004 PE	-	-	-	-	1971 AE	-	-	-	-
2001 AE	-	-	-	-	1967 AE	-	-	-	-

#### Number of Electors



**Note:** AE: Assembly Election, PE: Assembly Segment of Parliamentary Election



#### **Historical Summary Election Results**

#### **Summary Result of Assembly Election - 2016**

Candidate Name	Party	Votes	Votes %
Sakthivel A B	AIADMK	101696	51.39
Gunasekaran M	DMK	71243	36
Kumar K	PMK	6325	3.2
Annadurai N	ВЈР	4686	2.37
Jayachandran G	VCK	3983	2.01
Prema B	NTK	1788	0.9
Raja S	IND	820	0.41
Jayaraj S	IND	549	0.28
Elango R C	KMDK	470	0.24
Solarajan M	BSP	469	0.24
Kumaresan S	IND	372	0.19
Janakiraman J	IND	328	0.17
Rajendran L	IND	242	0.12
Madheswaran B	IND	198	0.1
Patmavathi S	IND	140	0.07
Shanmugam K	IND	138	0.07
Ramesh Kumar N	NCP	125	0.06
Loganathan A P	IND	104	0.05
Mahalingam N	UCPI	92	0.05
	NOTA	4121	2.08



#### **Polling Station Level Election Results**

#### Number and Name of Polling Stations (PS) (2021)

Number of Polling Stations	Name of Polling Stations	Number of Polling Stations	Name of Polling Stations
1	GBHSS, Jarikondalampatty, Near Weekly Santhai Building Facing East North Room	16	SCMC High School, Maniyanoor, New Terraced Building Facing South Middle Wing
2	GBHSS, Jarikondalampatty, Building Facing South Middle Portion	17	SCMC High School, Maniyanoor, New Terraced Building Facing South East Wing
3	GBHSS, Jarikondalampatty, Building Facing South Middle Portion	17A	SCMC High School, Maniyanoor, New Terraced Building Facing South East Wing
3A	GBHSS, Jarikondalampatty, Building Facing South Middle Portion	18	SCMC Ele School, Maniyanoor (Saravanabava Nagar), Terraced Building Facing East South Wing
4	GGHSS, Jarikondalampatty, Facing North West Wing	18A	SCMC Ele School, Maniyanoor (Saravanabava Nagar), Terraced Building Facing East South Wing
5	GGHSS, Jarikondalampatty, 2nd Block Facing North west side First Room	19	SCMC Middle School, Maniyanoor (kathayammal Nagar), North Facing South Building East Portion
6	GBHSS,Jari Kondalampatty, Near Main Gate Building, Facing South East Wing	19A	SCMC Middle School, Maniyanoor (kathayammal Nagar), North Facing South Building East Portion
6A	GBHSS,Jari Kondalampatty, Near Main Gate Building, Facing South East Wing	20	SCMC Middle School, Maniyanoor (kathayammal Nagar), North Facing South Building West Portion
7	PUES Jarikondalampatty (SCMC), Terraced Building Facing East North Wing	20A	SCMC Middle School, Maniyanoor (kathayammal Nagar), North Facing South Building West Portion
8	PUES. Jarikondalampatty (SCMC), Centre Room of North Facing South Side of Terraced Building	21	SCMC Middle School, Maniyanoor (Kathayammal Nagar), New Terraced Building HM Room Facing East
9	Sri Vidhya Mandir Higher Secondary School, Jarikondalampatty, Terraced Building Facing South Room No.6	21A	SCMC Middle School, Maniyanoor (Kathayammal Nagar), New Terraced Building HM Room Facing East
9A	Sri Vidhya Mandir Higher Secondary School, Jarikondalampatty, Terraced Building Facing South Room No.6	22	SCMC Middle School, Maniyanoor (Kathayammal Nagar),636010, West Portion of South Facing New Terraced Building
10	SCMC Middle. School., Rangapuram, Jarikondalampatty636010, Terraced Building Facing South Western Wing	22A	SCMC Middle School, Maniyanoor (Kathayammal Nagar),636010, West Portion of South Facing New Terraced Building
11	SCMC Middle School., Rangapuram, Jarikondalampatty-636010, Facing South Eastern Wing	23	SCMC High School, Maniyanoor, New Terraced Building Facing West Middle Wing
11A	SCMC Middle School., Rangapuram, Jarikondalampatty-636010, Facing South Eastern Wing	24	SCMC Middle School, Maniyanoor (Kathayammal Nagar)- 636010, West Side Terraced Building Facing South East Side
12	Sri Vidhya Mandir Higher Secondary School, Jarikondalampatty, Terraced Building Facing South Room No.8	24A	SCMC Middle School, Maniyanoor (Kathayammal Nagar)- 636010, West Side Terraced Building Facing South East Side
12A	Sri Vidhya Mandir Higher Secondary School, Jarikondalampatty, Terraced Building Facing South Room No.8	25	SCMC Middle School, Maniyanoor (Kathayammal Nagar)- 636010, Terraced Building Facing North Middle Portion
13	Sri Vidhya Mandir Higher Secondary School, Jarikondalampatty, Terraced Building Facing South Room No.9	25A	SCMC Middle School, Maniyanoor (Kathayammal Nagar)- 636010, Terraced Building Facing North Middle Portion
14	SCMC Ele School, Maniyanoor(Saravanabava Nagar), Terraced Building Facing West North Wing	26	SCMC Middle School, Maniyanoor (Kathayammal Nagar), New Terraced Building Facing North Middle Portion
15	SCMC High School, Maniyanoor, New Terraced Building Facing South West Wing	26A	SCMC Middle School, Maniyanoor (Kathayammal Nagar), New Terraced Building Facing North Middle Portion
15A	SCMC High School, Maniyanoor, New Terraced Building Facing South West Wing	27	SCMC Middle School, Maniyanoor (Kathayammal Nagar), New Terraced Building Facing south West side

Contd....



#### **Polling Station Level Election Results**

Polling Station-wise Votes Secured by Overall Top Five Parties in Salem (South) Assembly in Assembly Election (AE) under Salem Parliamentary Constituency in Tamil Nadu (2021)

Number of Polling Station	Winner - E.Bala subramanian (AIADMK)	Runner-up - A.S. Saravanan (DMK)	M.Prabu		5th - Se. Venkatajalam (AMMKMNKZ)	NOTA	Other	Total Votes Secured
24	191	179	16	34	8	3	3	434
24A	239	163	12	23	10	3	4	454
25	200	161	13	35	8	2	7	426
25A	227	163	5	11	2	2	10	420
26	222	169	21	40	13	6	2	473
26A	241	157	17	20	10	4	11	460
27	179	183	16	35	9	3	2	427
28	173	140	18	25	14	5	2	377
28A	202	141	13	9	20	0	9	394
29	237	283	30	52	18	4	7	631
30	196	133	21	32	7	9	1	399
30A	257	142	21	15	12	4	2	453
31	244	135	36	33	10	1	2	461
31A	259	117	36	14	5	4	7	442
32	244	130	27	28	23	6	2	460
32A	275	103	24	18	30	1	7	458
33	210	178	5	31	5	5	4	438
33A	247	130	1	18	7	1	6	410
34	376	242	22	67	53	8	18	786
35	369	268	26	41	74	2	15	795
36	323	211	78	34	37	3	1	687
37	216	159	35	33	22	8	3	476
37A	249	134	38	9	47	4	2	483
38	226	167	20	32	5	6	3	459
38A	248	175	18	16	5	2	7	471
39	202	186	25	39	10	3	5	470
39A	269	201	11	20	6	3	8	518
40	133	235	10	32	1	5	2	418
40A	156	256	10	17	0	2	13	454
41	265	286	28	43	12	8	9	651
42	186	159	21	22	4	9	0	401
42A	231	144	24	9	7	2	4	421
43	333	228	55	30	22	8	7	683
44	188	165	38	25	13	3	2	434
44A	205	142	47	14	10	2	4	424

Contd....



#### **Polling Station Level Election Results**

Winner, Runner-up and 3rd Party Position & Winning Margin According to Polling Stations in Salem (South) Assembly in Assembly Election (AE) under Salem Parliamentary Constituency in Tamil Nadu (2021)

Polling Station Number	Winner Party	Winner Votes (%)	Runner- up Party	Runner- up Votes (%)	Winning Margin Votes (%)	Third Party	Third Party Votes (%)	Other Votes (%)
48	AIADMK	234 (49.89)	DMK	159 (33.9)	75 (15.99)	MNM	42 (8.96)	34 (7.25)
48A	AIADMK	240 (53.1)	DMK	163 (36.06)	77 (17.04)	MNM	32 (7.08)	17 (3.76)
49	DMK	367 (45.36)	AIADMK	359 (44.38)	8 (0.98)	NTK	35 (4.33)	48 (5.93)
50	AIADMK	300 (46.22)	DMK	234 (36.06)	66 (10.16)	MNM	59 (9.09)	56 (8.63)
51	AIADMK	280 (50.36)	DMK	216 (38.85)	64 (11.51)	MNM	24 (4.32)	36 (6.47)
52	AIADMK	410 (69.37)	DMK	114 (19.29)	296 (50.08)	MNM	44 (7.45)	23 (3.89)
53	AIADMK	335 (60.58)	DMK	141 (25.5)	194 (35.08)	MNM	47 (8.5)	30 (5.42)
54	AIADMK	467 (62.52)	DMK	168 (22.49)	299 (40.03)	MNM	61 (8.17)	51 (6.83)
55	AIADMK	402 (56.46)	DMK	177 (24.86)	225 (31.6)	MNM	90 (12.64)	43 (6.04)
56	AIADMK	268 (61.89)	DMK	102 (23.56)	166 (38.33)	MNM	33 (7.62)	30 (6.93)
56A	AIADMK	265 (62.06)	DMK	112 (26.23)	153 (35.83)	MNM	27 (6.32)	23 (5.39)
57	AIADMK	251 (63.22)	DMK	92 (23.17)	159 (40.05)	MNM	27 (6.8)	27 (6.8)
57A	AIADMK	265 (63.86)	DMK	90 (21.69)	175 (42.17)	MNM	35 (8.43)	25 (6.02)
58	AIADMK	290 (61.44)	DMK	113 (23.94)	177 (37.5)	MNM	35 (7.42)	34 (7.2)
58A	AIADMK	298 (61.07)	DMK	120 (24.59)	178 (36.48)	MNM	47 (9.63)	23 (4.71)
59	AIADMK	277 (61.56)	DMK	116 (25.78)	161 (35.78)	NTK	23 (5.11)	34 (7.56)
59A	AIADMK	312 (68.12)	DMK	100 (21.83)	212 (46.29)	MNM	21 (4.59)	25 (5.46)
60	DMK	299 (58.97)	AIADMK	165 (32.54)	134 (26.43)	MNM	21 (4.14)	22 (4.34)
61	AIADMK	382 (54.26)	DMK	258 (36.65)	124 (17.61)	MNM	36 (5.11)	28 (3.98)
62	DMK	267 (46.27)	AIADMK	240 (41.59)	27 (4.68)	MNM	42 (7.28)	28 (4.85)
63	DMK	341 (46.33)	AIADMK	313 (42.53)	28 (3.8)	NTK	28 (3.8)	54 (7.34)
64	DMK	308 (56.83)	AIADMK	192 (35.42)	116 (21.41)	NTK	14 (2.58)	28 (5.17)
65	DMK	268 (48.2)	AIADMK	230 (41.37)	38 (6.83)	MNM	21 (3.78)	37 (6.65)
66	AIADMK	295 (54.73)	DMK	179 (33.21)	116 (21.52)	MNM	38 (7.05)	27 (5.01)
67	DMK	165 (53.05)	AIADMK	83 (26.69)	82 (26.36)	NTK	30 (9.65)	33 (10.61)
67A	DMK	217 (59.62)	AIADMK	114 (31.32)	103 (28.3)	NTK	15 (4.12)	18 (4.95)
68	AIADMK	198 (44.49)	DMK	192 (43.15)	6 (1.34)	NTK	23 (5.17)	32 (7.19)
68A	AIADMK	277 (56.76)	DMK	158 (32.38)	119 (24.38)	MNM	19 (3.89)	34 (6.97)
69	AIADMK	233 (51.1)	DMK	128 (28.07)	105 (23.03)	MNM	51 (11.18)	44 (9.65)
69A	AIADMK	249 (56.21)	DMK	123 (27.77)	126 (28.44)	MNM	54 (12.19)	17 (3.84)
70	AIADMK	463 (57.37)	DMK	239 (29.62)	224 (27.75)	MNM	53 (6.57)	52 (6.44)
71	DMK	252 (59.57)	AIADMK	116 (27.42)	136 (32.15)	NTK	34 (8.04)	21 (4.96)
71A	DMK	255 (57.17)	AIADMK	150 (33.63)	105 (23.54)	NTK	14 (3.14)	27 (6.05)
72	DMK	325 (50.15)	AIADMK	235 (36.27)	90 (13.88)	MNM	29 (4.48)	59 (9.1)
73	DMK	358 (46.68)	AIADMK	301 (39.24)	57 (7.44)	MNM	44 (5.74)	64 (8.34)
74	AIADMK	191 (45.37)	DMK	165 (39.19)	26 (6.18)	NTK	36 (8.55)	29 (6.89)
74A	AIADMK	220 (51.16)	DMK	157 (36.51)	63 (14.65)	MNM	27 (6.28)	26 (6.05)
								Contd

Contd....



#### **DISCLAIMER**

The Terms of Use and Disclaimer of Datanet India Private Limited (hereinafter referred to as "Datanet") for use of this analysis report of **Salem (South) Assembly Constituency (Salem (South) Vidhan Sabha)**:-

- 1. **Assembly Factbook™** is a Registered Trade Mark owned by Datanet.
- 2. All the maps are sketched and graphical representation only and have not been drawn to the scale and also not to represent the actual geographical area or boundary of the unit.
- 3. The data for the aforesaid analysis is based on authentic sources and has been culled from the various publications of Census, CSO and NSSO for district and block level data, various central and state government departments, Central & State Elections Commissions and the concerned Returning Officers' releases, Electoral Rolls, Election results and allied publications, internal assessment, surveys, estimates and analysis. Therefore, certain adjustment of data at micro level may have been done to arrive closer to the macro data.
- 4. Data have been provided on an "As Is" and "As AVAILABLE" basis
- 5. The colours shown in the maps or diagram and charts of a particular party, alliance or AC are indicative and do not represent them.
- 6. This publication which includes maps, sheets, graphs and data would be the property under copyright of Datanet only. The user may use these for its internal study, analysis and research purposes. It's public display, re-selling or any commercial uses by the user are not allowed.
- 7. Datanet has taken due care and caution in compilation and processing of data and allied information, but does not guarantee the accuracy, adequacy or completeness of any information/analysis and will be not responsible for any errors or omissions or for the results obtained from the use of such information/analysis.
- 8. All the contents for the publication have been culled from various authentic sources and Datanet reasonably believes such sources to be reliable, but does not make any representations, express or implied as to the accuracy or fitness of use of such information. The information or contents of the information/analysis do not constitute advice and should not be relied upon in making (or refraining from making) any decision. Any reliance placed upon the information provided by Datanet is the sole responsibility and strictly at the user's risk.
- 9. In no event will Datanet be liable for any damages (including, without limitation, damages for loss of business projects, or loss of profits) arising in contract, tort or otherwise from the use of or inability to use any of its contents, or from any action taken (or refrained from being taken) as a result of using the analysis or any of its contents. Datanet its directors, owners, editors, officials, employees, distributor and agents or any associate will not be liable for any errors in the information contained or any consequences arising from the use of the contents of the provided information/analysis.
- 10. If any provision of these terms and conditions is held invalid or illegal or unenforceable for any reason by any court of competent jurisdiction, such provision shall be severed and the remainder of provisions of the terms and conditions shall continue in full force and effect as if the Term of Use had been executed with the invalid, illegal or unenforceable provision eliminated.
- 11. If there are any discrepancies in the information provided, please bring it to attention of Datanet for suitable rectification measures.

# **Buy Online This Complete Book At**

# **Datanet India eBooks Store**

www.indiastatpublications.com

or go directly at

http://www.indiastatpublications.com/
Assembly\_factbook/Tamil\_Nadu/Salem/ Salem\_(South)

indiastatelections

