

Tamil Nadu Assembly Factbook[™] Pallavaram Assembly Constituency



Key Electoral Data of Pallavaram Assembly Constituency (Vidhan Sabha)

(i) indiastat publications

Tamil Nadu Assembly Factbook[™]

Pallavaram Assembly Constituency



Pallavaram Vidhan Sabha

Editor & Director

Dr. R.K. Thukral

Research Editor

Dr. Shafeeq Rahman

Compiled, Researched and Published by

Datanet India Pvt. Ltd. D-100, 1st Floor, Okhla Industrial Area, Phase-I, New Delhi- 110020. Ph.: 91-11- 43580781-84 Email : support@indiastatpublications.com Website : www.indiastatelections.com

Online Book Store :

www.indiastatpublications.com

Report No. : AFB/TN-030-0125

ISBN : 978-93-5313-818-9

First Edition : January, 2018

Eighth Updated Edition : January, 2025

Price : Rs. 11500/-

US\$ 310

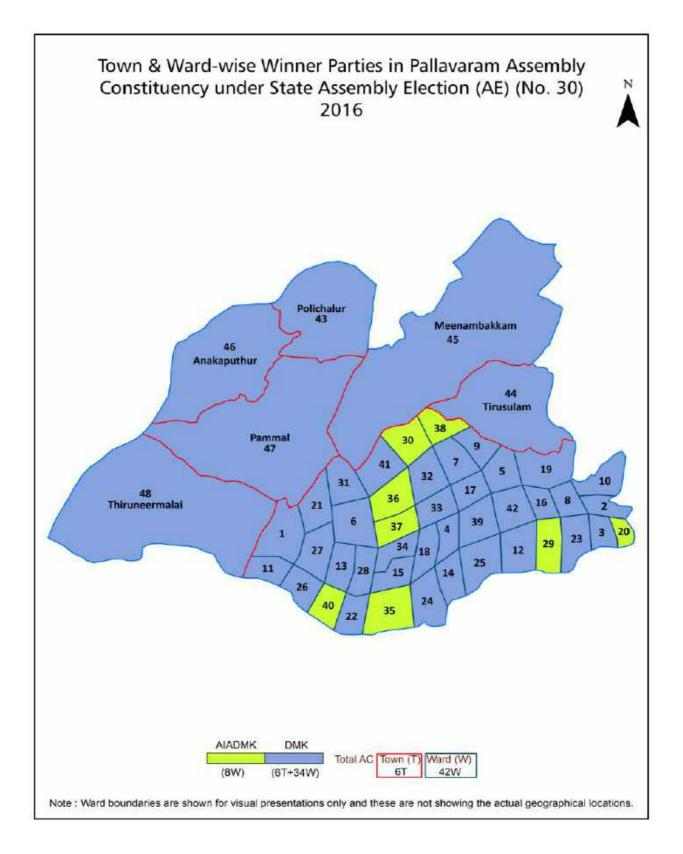
© Datanet India Pvt. Ltd.

All rights reserved. No part of this book may be reproduced, stored in a retrieval system or transmitted in any form or by any means, mechanical photocopying, photographing, scanning, recording or otherwise without the prior written permission of the publisher. Please refer to Disclaimer at page no. 295 for the use of this publication.

Printed in India

No.	Particulars	Page No.
1	Introduction Assembly Constituency - (Vidhan Sabha) at a Glance Features of Assembly as per Delimitation Commission of India (2008)	1-2
2	Location and Political Maps Location Map Boundaries of Assembly Constituency - (Vidhan Sabha) in District Boundaries of Assembly Constituency under Parliamentary Constituency - (Lok Sabha) Town & Ward-wise Winner Parties- 2024, 2021, 2019, 2016, 2014, 2011 and 2009	3-11
3	Administrative Setup (2011) District Sub-district Towns Villages Inhabited Villages Uninhabited Villages Village Panchayat Intermediate Panchayat	12
4	Demographics (2011) Population Households Rural/Urban Population Towns and Ward by Population Size Sex Ratio (Total & 0-6 Years) Religious Population Social Population Literacy Rate	13-15
5	Electoral Features Important Dates of Last Elections Held Electors by Gender Service Electors Voters Voters Turnout Polling Stations & Average Number of Electors per Polling Station Electors by Age Group Present Elected Representatives	16-21
6	Historical Summary Election Results Vote Share of Major Parties Winning Margin (Number & Percentage) Polarity of Parties Summary Result of Assembly Segment of Parliamentary Elections 2024, 2019, 2014 and 2009 Summary Result of Assembly Elections 2021, 2016 and 2011	22-31
7	Polling Station Level Election Results Name and Number of Polling Station 2024, 2021, 2019, 2016, 2014, 2011 and 2009 Polling Station-wise Electors, Voters & Voters Turnout 2024, 2021, 2019, 2016, 2014, 2011 and 2009 Polling Station wise Elections Results 2024, 2021, 2019, 2016, 2014, 2011 and 2009	32-290
8	Share of Assembly Constituency Share of Assembly Constituency - (Vidhan Sabha) in State, District and Parliamentary Constituency - (Lok Sabha)	291
9	Abbreviation & Sources	292-294
10	Disclaimer	295

Location & Political Map

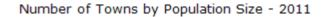


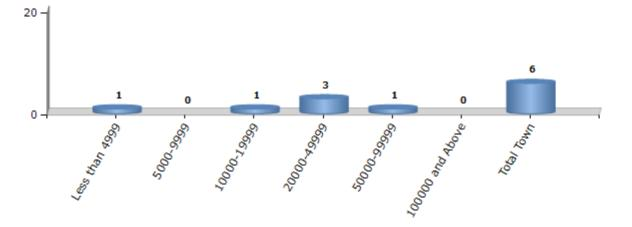


Demographics

Number of Towns by Population Size - 2011

Less than	5000-9999	10000-	20000-	50000-	100000 and	Total
4999		19999	49999	99999	Above	Town
1	0	1	3	1	0	6





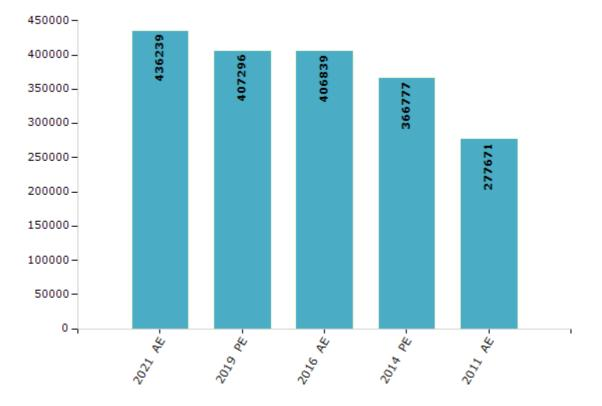


Electoral Features

Electors by Male & Female

Year	Male	Female	Others	Total	Year	Male	Female	Others	Total
2021 AE	217012	219186	41	436239	1999 PE	-	-	-	-
2019 PE	203068	204198	30	407296	1996 AE	-	-	-	-
2016 AE	203348	203472	19	406839	1991 AE	-	-	-	-
2014 PE	184662	182079	36	366777	1989 AE	-	-	-	-
2011 AE	140597	137047	27	277671	1984 AE	-	-	-	-
2009 PE	-	-	-	-	1980 AE	-	-	-	-
2006 AE	-	-	-	-	1977 AE	-	-	-	-
2004 PE	-	-	-	-	1971 AE	-	-	-	-
2001 AE	-	-	-	-	1967 AE	-	-	-	-

Number of Electors



Note : AE : Assembly Election, PE : Assembly Segment of Parliamentary Election





Historical Summary Election Results

Summary Result of Assembly Election - 2016

Candidate Name	Party	Votes	Votes %
Karunanithi, I	DMK	112891	44.94
Saraswathi, C.R	AIADMK	90726	36.12
Veeralakshmi, C	MDMK	14083	5.61
Dr.Gopi Ayyaswamy	BJP	11781	4.69
Venkatesan, R	РМК	9339	3.72
Srinivasa Kumar, P	ΝΤΚ	4488	1.79
John Rajarathanam, J	BSP	592	0.24
Maharajan, G	IND	290	0.12
Kavignan Pythium	IND	282	0.11
Chittibabu, S	THP	234	0.09
Backiyaraj, M	SHS	194	0.08
Rukmangathan, R	IND	141	0.06
Karuppusamy, P	KMDK	138	0.05
Dr. Ayodhi,L	IND	109	0.04
Anantharaman, R.K	IND	93	0.04
	ΝΟΤΑ	5823	2.32



Polling Station Level Election Results

Number and Name of Polling Stations (PS) (2021)

Number of Polling Stations	Name of Polling Stations
1	Vel's Vidhyalaya Matriculation School, Mannarsamy Koil Street Anakaputhur South Facing Room No 1
2	Vel's Vidhyalaya Matriculation School, Mannarsamy Koil Street Anakaputhur South Facing Room No 5
3	Vel's Vidhyalaya Matriculation School, Mannarsamy Koil Street Anakaputhur South Facing Room No 2
4	Vel's Vidhyalaya Matriculation School, Mannarsamy Koil Street Anakaputhur North Facing Room No 6
5	Government Adidravidar Welfare High School, Anagaputhur South Phase
6	Government Adidravidar Welfare High School, Anagaputhur South Phase
7	Government Adidravidar Welfare High School, Anagaputhur South Phase
8	Government Adi dravida Welfare Primary school, Anagaputhur Room 1 North facing
9	Vel's Vidhyalaya Matriculation School, Mannarsamy Koil Street Anakaputhur South Facing Room No 3
10	St. Thomas Mount Panchayat Union Primary School, Anakaputhur, Mannarsamy Koil Street Anakaputhur South Facing Room No 2
11	Government Adi dravida Welfare Primary school, Anagaputhur North Facing Room No.2
11A	Government Adi dravida Welfare Primary school, Anagaputhur North Facing Room No.2
12	Government Adi dravida Welfare Primary school, Anakaputhur North Facing. Room No.3
13	Government Higher Secondary School, Anagaputhur North Phase
13A	Government Higher Secondary School, Anagaputhur North Phase
14	Government Higher Secondary School, Anagaputhur North Facing
14A	Government Higher Secondary School, Anagaputhur North Facing
15	Government Higher Secondary School, Anagaputhur South Facing
16	Government Higher Secondary School, Anagaputhur South Facing
17	Government Higher Secondary School, Anagaputhur South Facing
18	Government Higher Secondary School Anakaputhur, Anagaputhur East Facing Room No.5/7A

Number of Polling Stations	Name of Polling Stations
19	Government Higher Secondary School, Anagaputhur South Facing
19A	Government Higher Secondary School, Anagaputhur South Facing
20	Government Higher Secondary School, Anagaputhur North Facing
20A	Government Higher Secondary School, Anagaputhur North Facing
21	Government Higher Secondary School Anakaputhur, Anagaputhur East Facing Room No.4/6D
21A	Government Higher Secondary School Anakaputhur, Anagaputhur East Facing Room No.4/6D
22	Government Higher Secondary School Anakaputhur, Anagaputhur West Facing Room No.6/7B
23	Government Higher Secondary School, Anagaputhur South Facing
24	Government Higher Secondary School, Anagaputhur South Facing
25	Government Higher Secondary School, Anagaputhur South Facing
26	Government Higher Secondary School, Anagaputhur West Facing
26A	Government Higher Secondary School, Anagaputhur West Facing
27	Shrine Theresa Matriculation School, Anakaputhur South Facing Building L K G Class Room
28	Shrine Theresa Matriculation School, Anakaputhur South Facing Building U K G Class Room
29	Saint Thomas Mount Panchayat Union Primary School, Anagaputhur North Facing
29A	Saint Thomas Mount Panchayat Union Primary School, Anagaputhur North Facing
30	Saint Thomas Mount Panchayat Union Primary School, Anagaputhur North Facing
30A	Saint Thomas Mount Panchayat Union Primary School, Anagaputhur North Facing
31	Balaji Nursery & Primary School, South Facing L K G A Sec
31A	Balaji Nursery & Primary School, South Facing L K G A Sec
32	Saint Thomas Mount Panchayat Union Primary School, Anagaputhur South Facing

Contd....



Polling Station Level Election Results

Polling Station-wise Votes Secured by Overall Top Five Parties in Pallavaram Assembly in Assembly Election (AE) under Sriperumbudur Parliamentary Constituency in Tamil Nadu (2021)

Number of Polling Station	- Winner Karunanithi (DMK)	Runner-up - Rajendran (AIADMK)	3rd - Minishree Kanagaraj (NTK)	4th - Senthil Arumugam (MNM)	5th - Murugesan (DMDK)	ΝΟΤΑ	Other	Total Votes Secured
29	196	106	60	19	26	3	1	411
29A	209	143	21	25	12	4	6	420
30	227	138	39	28	23	2	4	461
30A	195	177	15	28	15	3	6	439
31	173	111	45	13	26	6	2	376
31A	179	121	27	16	17	3	9	372
32	305	243	53	41	50	3	7	702
33	180	133	56	25	30	5	6	435
33A	204	163	29	22	24	6	7	455
34	140	112	49	27	16	1	7	352
34A	140	108	29	18	11	4	5	315
35	68	107	20	33	3	5	3	239
36	201	116	54	6	14	1	6	398
36A	221	137	26	5	10	2	7	408
37	200	106	87	8	10	2	5	418
37A	219	118	48	11	7	2	4	409
38	269	189	51	32	47	5	6	599
39	243	92	52	21	10	0	4	422
40	229	185	109	29	11	6	9	578
41	165	96	55	34	7	4	3	364
41A	180	114	40	35	3	3	6	381
42	314	161	100	30	9	2	4	620
43	163	105	64	23	4	4	3	366
43A	176	97	40	25	1	5	5	349
44	177	100	57	22	6	4	2	368
44A	179	109	53	24	6	1	2	374
45	270	157	53	28	35	4	6	553
46	275	207	60	19	26	3	6	596
47	308	193	67	22	40	7	9	646
48	190	83	53	7	17	2	4	356
48A	200	89	15	12	15	4	2	337
49	144	121	32	18	55	1	3	374
50	192	117	37	11	52	1	2	412
50A	203	129	13	6	48	0	6	405
51	341	164	50	64	2	0	5	626

Contd....

Polling Station Level Election Results

Winner, Runner-up and 3rd Party Position & Winning Margin According to Polling Stations in Pallavaram Assembly in Assembly Election (AE) under Sriperumbudur Parliamentary Constituency in Tamil Nadu (2021)

Polling Station Number	Winner Party	Winner Votes (%)	Runner- up Party	Runner- up Votes (%)	Winning Margin Votes (%)	Third Party	Third Party Votes (%)	Other Votes (%)
56	DMK	250 (50.92)	AIADMK	148 (30.14)	102 (20.78)	NTK	48 (9.78)	45 (9.16)
57	DMK	334 (44.65)	AIADMK	239 (31.95)	95 (12.7)	NTK	119 (15.91)	56 (7.49)
58	AIADMK	242 (43.68)	DMK	204 (36.82)	38 (6.86)	NTK	54 (9.75)	54 (9.75)
59	DMK	271 (46.8)	AIADMK	176 (30.4)	95 (16.4)	MNM	67 (11.57)	65 (11.23)
60	DMK	239 (54.44)	AIADMK	96 (21.87)	143 (32.57)	MNM	65 (14.81)	39 (8.88)
61	AIADMK	151 (37.1)	DMK	147 (36.12)	4 (0.98)	MNM	51 (12.53)	58 (14.25)
62	DMK	238 (50.21)	AIADMK	128 (27)	110 (23.21)	MNM	52 (10.97)	56 (11.81)
63	DMK	244 (49.19)	AIADMK	146 (29.44)	98 (19.75)	NTK	50 (10.08)	56 (11.29)
64	AIADMK	173 (47.66)	DMK	147 (40.5)	26 (7.16)	NTK	26 (7.16)	17 (4.68)
65	DMK	273 (51.9)	AIADMK	164 (31.18)	109 (20.72)	NTK	61 (11.6)	28 (5.32)
66	DMK	180 (44.67)	AIADMK	128 (31.76)	52 (12.91)	NTK	44 (10.92)	51 (12.66)
66A	DMK	171 (43.4)	AIADMK	131 (33.25)	40 (10.15)	MNM	48 (12.18)	44 (11.17)
67	DMK	248 (46.27)	AIADMK	213 (39.74)	35 (6.53)	NTK	53 (9.89)	22 (4.1)
68	DMK	275 (48.33)	AIADMK	181 (31.81)	94 (16.52)	NTK	66 (11.6)	47 (8.26)
69	DMK	313 (51.31)	AIADMK	183 (30)	130 (21.31)	NTK	58 (9.51)	56 (9.18)
70	DMK	201 (58.43)	AIADMK	71 (20.64)	130 (37.79)	NTK	52 (15.12)	20 (5.81)
70A	DMK	209 (61.29)	AIADMK	85 (24.93)	124 (36.36)	NTK	23 (6.74)	24 (7.04)
71	DMK	151 (45.62)	AIADMK	100 (30.21)	51 (15.41)	NTK	36 (10.88)	44 (13.29)
71A	DMK	147 (44.95)	AIADMK	94 (28.75)	53 (16.2)	MNM	50 (15.29)	36 (11.01)
72	DMK	302 (49.83)	AIADMK	190 (31.35)	112 (18.48)	NTK	67 (11.06)	47 (7.76)
73	DMK	279 (49.03)	AIADMK	155 (27.24)	124 (21.79)	MNM	67 (11.78)	68 (11.95)
74	DMK	144 (47.52)	AIADMK	85 (28.05)	59 (19.47)	MNM	34 (11.22)	40 (13.2)
74A	DMK	152 (47.8)	AIADMK	107 (33.65)	45 (14.15)	MNM	28 (8.81)	31 (9.75)
75	DMK	255 (44.19)	AIADMK	181 (31.37)	74 (12.82)	MNM	60 (10.4)	81 (14.04)
76	DMK	171 (45.48)	AIADMK	114 (30.32)	57 (15.16)	NTK	50 (13.3)	41 (10.9)
76A	DMK	171 (50)	AIADMK	102 (29.82)	69 (20.18)	MNM	30 (8.77)	39 (11.4)
77	DMK	271 (50.47)	AIADMK	188 (35.01)	83 (15.46)	MNM	33 (6.15)	45 (8.38)
78	DMK	171 (49)	AIADMK	90 (25.79)	81 (23.21)	NTK	47 (13.47)	41 (11.75)
78A	DMK	173 (54.06)	AIADMK	91 (28.44)	82 (25.62)	MNM	25 (7.81)	31 (9.69)
79	DMK	162 (41.54)	AIADMK	143 (36.67)	19 (4.87)	MNM	41 (10.51)	44 (11.28)
80	DMK	192 (50.66)	AIADMK	99 (26.12)	93 (24.54)	NTK	44 (11.61)	44 (11.61)
80A	DMK	189 (56.93)	AIADMK	95 (28.61)	94 (28.32)	MNM	27 (8.13)	21 (6.33)
81	DMK	357 (56.94)	AIADMK	160 (25.52)	197 (31.42)	NTK	60 (9.57)	50 (7.97)
82	DMK	228 (43.93)	AIADMK	170 (32.76)	58 (11.17)	MNM	57 (10.98)	64 (12.33)
83	DMK	218 (43.78)	AIADMK	172 (34.54)	46 (9.24)	MNM	54 (10.84)	54 (10.84)
84	DMK	200 (44.25)	AIADMK	145 (32.08)	55 (12.17)	MNM	57 (12.61)	50 (11.06)
85	DMK	395 (56.11)	AIADMK	211 (29.97)	184 (26.14)	NTK	66 (9.38)	32 (4.55)





DISCLAIMER

The Terms of Use and Disclaimer of Datanet India Private Limited (hereinafter referred to as "Datanet") for use of this analysis report of **Pallavaram Assembly Constituency (Pallavaram Vidhan Sabha)** :-

- 1. **Assembly Factbook**[™] is a Registered Trade Mark owned by Datanet.
- 2. All the maps are sketched and graphical representation only and have not been drawn to the scale and also not to represent the actual geographical area or boundary of the unit.
- 3. The data for the aforesaid analysis is based on authentic sources and has been culled from the various publications of Census, CSO and NSSO for district and block level data, various central and state government departments, Central & State Elections Commissions and the concerned Returning Officers' releases, Electoral Rolls, Election results and allied publications, internal assessment, surveys, estimates and analysis. Therefore, certain adjustment of data at micro level may have been done to arrive closer to the macro data.
- 4. Data have been provided on an "As Is" and "As AVAILABLE" basis
- 5. The colours shown in the maps or diagram and charts of a particular party, alliance or AC are indicative and do not represent them.
- 6. This publication which includes maps, sheets, graphs and data would be the property under copyright of Datanet only. The user may use these for its internal study, analysis and research purposes. It's public display, re-selling or any commercial uses by the user are not allowed.
- 7. Datanet has taken due care and caution in compilation and processing of data and allied information, but does not guarantee the accuracy, adequacy or completeness of any information/analysis and will be not responsible for any errors or omissions or for the results obtained from the use of such information/analysis.
- 8. All the contents for the publication have been culled from various authentic sources and Datanet reasonably believes such sources to be reliable, but does not make any representations, express or implied as to the accuracy or fitness of use of such information. The information or contents of the information/analysis do not constitute advice and should not be relied upon in making (or refraining from making) any decision. Any reliance placed upon the information provided by Datanet is the sole responsibility and strictly at the user's risk.
- 9. In no event will Datanet be liable for any damages (including, without limitation, damages for loss of business projects, or loss of profits) arising in contract, tort or otherwise from the use of or inability to use any of its contents, or from any action taken (or refrained from being taken) as a result of using the analysis or any of its contents. Datanet its directors, owners, editors, officials, employees, distributor and agents or any associate will not be liable for any errors in the information contained or any consequences arising from the use of the contents of the provided information/analysis.
- 10. If any provision of these terms and conditions is held invalid or illegal or unenforceable for any reason by any court of competent jurisdiction, such provision shall be severed and the remainder of provisions of the terms and conditions shall continue in full force and effect as if the Term of Use had been executed with the invalid, illegal or unenforceable provision eliminated.
- 11. If there are any discrepancies in the information provided, please bring it to attention of Datanet for suitable rectification measures.

Buy Online This Complete Book At

Datanet India eBooks Store

www.indiastatpublications.com

or go directly at

http://www.indiastatpublications.com/ Assembly_factbook/Tamil_Nadu/Sriperumbudur/ Pallavaram

Indiastatelections

