

Tamil Nadu

Assembly Factbook[™]

Ambasamudram Assembly Constituency



Key Electoral Data of Ambasamudram Assembly Constituency (Vidhan Sabha)



Tamil Nadu Assembly Factbook[™]

Ambasamudram Assembly Constituency



Ambasamudram Vidhan Sabha

Editor & Director

Dr. R.K. Thukral

Research Editor

Dr. Shafeeq Rahman

Compiled, Researched and Published by

Datanet India Pvt. Ltd.

D-100, 1st Floor, Okhla Industrial Area, Phase-I, New Delhi- 110020.

Ph.: 91-11- 43580781-84

Email: support@indiastatpublications.com Website: www.indiastatelections.com

Online Book Store:

www.indiastatpublications.com

Report No.: AFB/TN-225-0125

ISBN: 978-93-5313-703-8

First Edition: January, 2018

Eighth Updated Edition : January, 2025

Price: Rs. 11500/-

US\$ 310

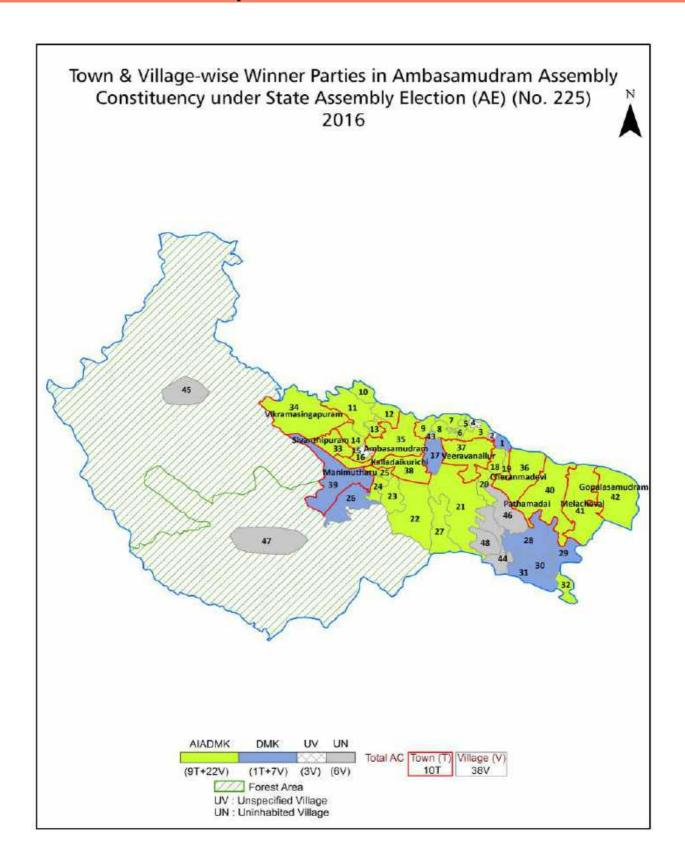
© Datanet India Pvt. Ltd.

All rights reserved. No part of this book may be reproduced, stored in a retrieval system or transmitted in any form or by any means, mechanical photocopying, photographing, scanning, recording or otherwise without the prior written permission of the publisher. Please refer to Disclaimer at page no. 246 for the use of this publication.

Printed in India

No.	Particulars	Page No.				
1	Introduction Assembly Constituency - (Vidhan Sabha) at a Glance Features of Assembly as per Delimitation Commission of India (2008)	1-2				
	Location and Political Maps					
2	Location Map Boundaries of Assembly Constituency - (Vidhan Sabha) in District Boundaries of Assembly Constituency under Parliamentary Constituency - (Lok Sabha) Town & Village-wise Winner Parties- 2024, 2021, 2019, 2016, 2014, 2011 and 2009	3-11				
	Administrative Setup (2011)					
3	District Sub-district Towns Villages Inhabited Villages Uninhabited Villages Village Panchayat Intermediate Panchayat	12-15				
	Demographics (2011)					
4	Population Households Rural/Urban Population Towns and Villages by Population Size Sex Ratio (Total & 0-6 Years) Religious Population Social Population Literacy Rate	16-17				
	Electoral Features					
5	Important Dates of Last Elections Held Electors by Gender Service Electors Voters Voters Turnout Polling Stations & Average Number of Electors per Polling Station Electors by Age Group Present Elected Representatives	18-23				
	Historical Summary Election Results					
6	Vote Share of Major Parties Winning Margin (Number & Percentage) Polarity of Parties Summary Result of Assembly Segment of Parliamentary Elections 2024, 2019, 2014, 2009, 2004 and 1999 Summary Result of Assembly Elections 2021, 2016, 2011, 2006, 2001, 1996, 1991, 1989, 1984, 1980, 1977, 1971 and 1967	24-45				
	Polling Station Level Election Results					
7	Name and Number of Polling Station 2024, 2021, 2019, 2016, 2014, 2011 and 2009 Polling Station-wise Electors, Voters & Voters Turnout 2024, 2021, 2019, 2016, 2014, 2011 and 2009 Polling Station wise Elections Results 2024, 2021, 2019, 2016, 2014, 2011 and 2009	46-225				
	Share of Assembly Constituency					
8	Share of Assembly Constituency - (Vidhan Sabha) in State, District and Parliamentary Constituency - (Lok Sabha)	226				
	Socio-Economic Amenities (2011)					
9	Access to Administrative Units Agricultural, Manufacturing and Industrial Commodities Demographic Indicators Education Health & Manpower Drinking Water Supply Sanitation Entertainment and Recreations Infrastructure Power Food Allocation Distribution and Marketing of Agriculture Commodities Infrastructure Transport and Road Infrastructure Communication Banking and Financial Services Land Use Irrigation Source					
10	Abbreviation & Sources	243-245				
11	Disclaimer	246				

Location & Political Map



Administrative Setup

List of Village Panchayat & Intermediate Panchayat (Block) Name - 2011

Village Name	Village Panchayat Name	Intermediate Panchayat Name
Adaiya Karungulam	Adaiyakarungulam	Ambasamudram
Athalanallur	Athalanallur	Pappakudi
Ayan Thiruvaleeswaram	Ayanthiruvaleswaram	Ambasamudram
Ayansingampatti	Ayansingampatti	Ambasamudram
Brahmadesam	Brahmadesam	Ambasamudram
Ekambarapuram	Kodarangulam	Ambasamudram
Giriyammalpuram	Harikesavanallur	Pappakudi
Harikesavanallur	Harikesavanallur	Pappakudi
Karisalpatti	Karisalpatti	Cheranmahadevi
Kodarangulam	Kodarangulam	Ambasamudram
Kuniyur	Kuniyur	Cheranmahadevi
Malaiyankulam	Malaiyankulam	Cheranmahadevi
Manapaaranallur	Harikesavanallur	Pappakudi
Mannarkovil	Mannarkovil	Ambasamudram
Pappankulam (South)	Therkupappankulam	Ambasamudram
Pudukkudi	Pudukudi	Cheranmahadevi
Pungadaiyankulam	Karisalpatti	Cheranmahadevi
Sattupattu	Sattupathu	Pappakudi
Singampatti	Zaminsingampatti	Ambasamudram
Tentiruppavanam	Harikesavanallur	Pappakudi
Terku Ariyanayakipuram	Therku Ariyanayakipuram	Cheranmahadevi
Therku Kallidaikurichi	Pottal, Moolachi	Cheranmahadevi
Therku Viravanallur	Therkuveeravanallur	Cheranmahadevi
Thiruviruttanpuli	Thiruviruthanpuli	Cheranmahadevi
Tiruppudaimarudur	Thirupudaimarudur	Pappakudi
Udaiyamartandapuram	Therku Ariyanayakipuram	Cheranmahadevi
Ulagankulam	Ulagankulam	Cheranmahadevi
Vadakku Karaikurichchi	Vadakkukaraikuruchi	Cheranmahadevi
Vagaikulam	Vagaikulam	Ambasamudram

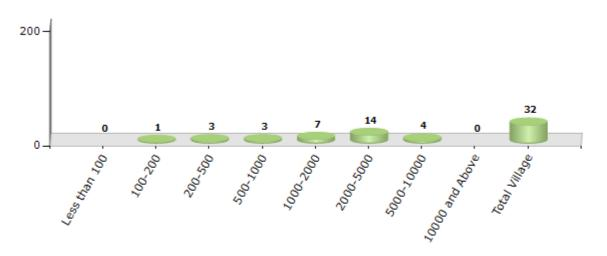


Demographics

Number of Villages by Population Size - 2011

Less than 100	100- 200	200- 500	500- 1000	1000- 2000	2000- 5000	5000- 10000	10000 and Above	Total Village
0	1	3	3	7	14	4	0	32

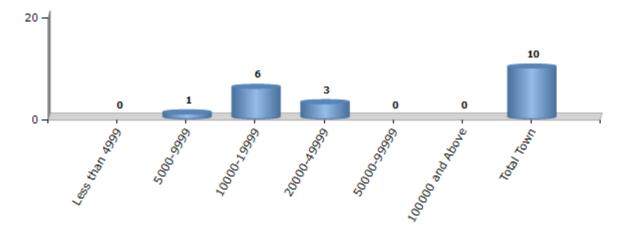
Number of Villages by Population Size - 2011



Number of Towns by Population Size - 2011

Less than	5000-9999	10000-	20000-	50000-	100000 and	Total
4999		19999	49999	99999	Above	Town
0	1	6	3	0	0	10

Number of Towns by Population Size - 2011



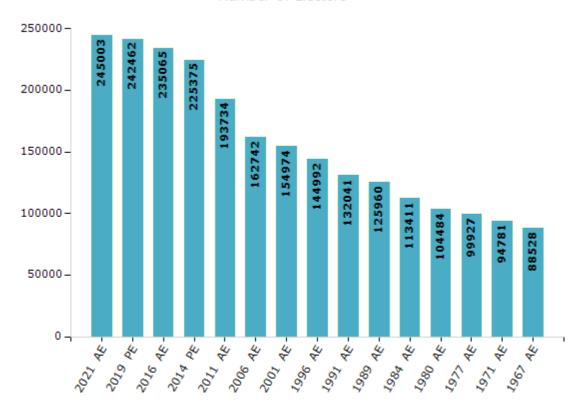
Electoral Features

Electors by Male & Female

Year	Male	Female	Others	Total
2021 AE	119071	125928	4	245003
2019 PE	117949	124507	6	242462
2016 AE	114569	120495	1	235065
2014 PE	111248	114127	0	225375
2011 AE	96275	97459	-	193734
2009 PE	-	-	-	-
2006 AE	79480	83262	-	162742
2004 PE	-	-	-	-
2001 AE	75370	79604	-	154974

Year	Male	Female	Others	Total
1999 PE	-	-	-	-
1996 AE	71063	73929	-	144992
1991 AE	59586	72455	-	132041
1989 AE	61708	64252	-	125960
1984 AE	55343	58068	-	113411
1980 AE	51073	53411	-	104484
1977 AE	48948	50979	-	99927
1971 AE	46356	48425	-	94781
1967 AE	-	-	-	88528

Number of Electors



 $\textbf{Note:} \ \mathsf{AE:} \ \mathsf{Assembly} \ \mathsf{Election}, \ \mathsf{PE:} \ \mathsf{Assembly} \ \mathsf{Segment} \ \mathsf{of} \ \mathsf{Parliamentary} \ \mathsf{Election}$



Historical Summary Election Results

Summary Result of Assembly Election - 2016

Candidate Name	Party	Votes	Votes %
R. Murugaiah Pandian	AIADMK	78555	45.8
Avudaiappan. R	DMK	65389	38.12
P. Karpagavalli	СРМ	13690	7.98
V. Sasikala	ВЈР	4711	2.75
S. Thennarasu	NTK	1778	1.04
R. Anbalagan	PMK	1310	0.76
S. P. Rajavelu	IND	645	0.38
N.Ravichandran	IND	635	0.37
Suresh Pandian. S	IND	555	0.32
S. Eswari	BSP	416	0.24
A.Velmurugan	AIFB	390	0.23
E. Ganesan	тммк	281	0.16
D. Jebarathinam	IND	223	0.13
N. Balasubramanian	IND	197	0.11
Marimuthumahesh	IND	196	0.11
M. Manohar	IND	141	0.08
Asha Sundar	IND	136	0.08
R. Charles	IND	122	0.07
A. Venkatesh	IND	117	0.07
	NOTA	2041	1.19

Polling Station Level Election Results

Number and Name of Polling Stations (PS) (2021)

Number of Polling Stations	Name of Polling Stations	Number of Polling Stations	Name of Polling Stations
1	Panchayat Union Primary School, New Building, Upper Dam, Vickramasingapuram	19	St.Josephs Primary School, Room No. 3, New Building, Vickramasingapuram
2	Panchayat Union Primary School, Middle Portion Servalar	20	St.Josephs Primary School,Room No. 4, New Building, Vickramasingapuram
3	Panchayat Union Middle School, New Building Southern, Lower Dam, Papanasam	20A	St.Josephs Primary School,Room No. 4, New Building, Vickramasingapuram
4	Tiruvalluvar College, New Building, Next To Chemistry Lab, Northern Portion, Papanasam	21	St.Josephs Higher Secondary School, Room No.3, East Building, South Portion, Vickramasingapuram
4A	Tiruvalluvar College, New Building, Next To Chemistry Lab, Northern Portion, Papanasam	21A	St.Josephs Higher Secondary School, Room No.3, East Building, South Portion, Vickramasingapuram
5	Tiruvalluvar College, Histry Block, Western Portion, Papanasam	22	St.Mary`S Hr.Sec.School, Western Building North Portion Vickramasingapuram
6	Tiruvalluvar College, Histry Block , Eastern Portion, Papanasam	23	St.Mary`S Hr.Sec.School, Western Building Middle Portion Vickramasingapuram
7	Tiruvalluvar College, New South Portion Hall No.15, Papanasam	23A	St.Mary`S Hr.Sec.School, Western Building Middle Portion Vickramasingapuram
8	Tiruvalluvar College, New South Portion Hall No.18, Papanasam	24	St.Mary`S Hr.Sec.School, Eastern Building Northern Portion Vickramasingapuram
9	Tiruvalluvar College, Western Portion, Papanasam, Vickramasingapuram.	24A	St.Mary`S Hr.Sec.School, Eastern Building Northern Portion Vickramasingapuram
9A	Tiruvalluvar College, Western Portion, Papanasam, Vickramasingapuram.	25	Panchayat Union Middle School, Northern Portion, Sannathi Street, Vickramasingapuram
10	Tiruvalluvar College, Eastern Portion, Papanasam, Vickramasingapuram.	25A	Panchayat Union Middle School, Northern Portion, Sannathi Street, Vickramasingapuram
11	St.Xavier Middle School, South Building North Portion, Devasahayapuram Adivaram, Vickramasingapuram	26	Panchayat Union Middle School, Southern Portion Sannathi Street, Vickramasingapuram
12	St.Xavier Middle School, Suvishesapuram Devasahayapuram Main Road, Adivaram, Vickramasingapuram	27	P.L.W.A Primary School, Eastern Building (Middle Portion) Vickramasingapurm
13	Andrews Metriculation Hr. Sec.School, South Building, Western Portion, Std-1A, East Kottaram, Vickramasingapuram.	28	P.L.W.A Primary School, Northern Building, Middle Portion Vickramasingapurm
14	Andrews Metriculation Hr. Sec.School, South Building, Eastern Portion, Std-2Nd A1, East Kottaram, Vickramasingapuram.	29	St. Therasa Middle School, New Buildin, Vickramasingapuram.
15	P.L.W.A Primary School, Southern Building Eastern Portion, Vickramasingapuram	29A	St. Therasa Middle School, New Buildin, Vickramasingapuram.
16	P.L.W.A Primary School, Southern Building Western Portion, Vickramasingapuram	30	St.Therasa Middle School, Northern Building, (Ground Floor) East Portion, St.No.1, Main Road, Vickramasingapuram
17	P.L.W.A Primary School, West Portion Northern Building, Vickramasingapuram	30A	St.Therasa Middle School, Northern Building, (Ground Floor) East Portion, St.No.1, Main Road, Vickramasingapuram
17A	P.L.W.A Primary School, West Portion Northern Building, Vickramasingapuram	31	St.Therasa Middle School, Eastern Building, Main Building Vickramasingapuram
18	St.Josephs Primary School, Room No. 2, New Building, Vickramasingapuram	32	St.Therasa Middle School, Western Building, Main Building Vickramasingapuram



Polling Station Level Election Results

Polling Station-wise Votes Secured by Overall Top Five Parties in Ambasamudram Assembly in Assembly Election (AE) under Tirunelveli Parliamentary Constituency in Tamil Nadu (2021)

Number of Polling Station	Winner - Esakki Subaya (AIADMK)	Runner-up - Avudaiappan R (DMK)	Valli	4th - C.Rani Ranjitham (AMMKMNKZ)	5th - Sengulam Ganesan C (MNM)	NOTA	Other	Total Votes Secured
28	253	165	56	4	6	5	4	493
29	178	110	29	4	14	4	3	342
29A	192	142	27	2	12	5	1	381
30	201	85	47	3	7	3	2	348
30A	216	99	30	2	11	4	4	366
31	274	309	73	1	5	4	7	673
32	160	126	40	2	2	7	8	345
33	369	92	32	8	10	5	4	520
34	154	102	34	5	7	1	1	304
34A	182	99	28	3	5	3	1	321
35	225	131	40	6	8	6	3	419
35A	268	135	25	4	2	3	9	446
36	332	169	93	9	26	12	7	648
37	248	225	65	5	13	4	3	563
38	221	117	44	3	9	3	3	400
39	382	200	77	8	8	3	6	684
40	194	201	60	14	13	3	3	488
41	156	110	43	10	10	9	0	338
41A	188	101	25	11	11	1	2	339
42	269	236	112	3	9	10	2	641
43	125	143	48	3	6	1	3	329
43A	147	193	30	0	9	6	2	387
44	148	197	39	9	9	0	4	406
45	180	128	106	20	9	4	2	449
45A	198	170	80	16	8	4	2	478
46	453	224	86	3	8	5	5	784
47	251	103	48	3	5	5	1	416
47A	271	119	46	3	4	2	7	452
48	379	87	29	1	5	1	3	505
49	220	130	23	9	6	2	2	392
50	325	177	42	13	4	8	6	575
51	402	170	41	2	13	4	5	637
52	271	133	22	1	4	0	1	432
53	337	279	47	2	6	5	4	680
54	157	151	43	3	15	3	1	373
,								Contd



Polling Station Level Election Results

Winner, Runner-up and 3rd Party Position & Winning Margin According to Polling Stations in Ambasamudram Assembly in Assembly Election (AE) under Tirunelveli Parliamentary Constituency in Tamil Nadu (2021)

Polling Station Number	Winner Party	Winner Votes (%)	Runner- up Party	Runner- up Votes (%)	Winning Margin Votes (%)	Third Party	Third Party Votes (%)	Other Votes (%)
54	AIADMK	157 (42.09)	DMK	151 (40.48)	6 (1.61)	NTK	43 (11.53)	22 (5.9)
55A	AIADMK	227 (47.69)	DMK	202 (42.44)	25 (5.25)	AMMKMNKZ	25 (5.25)	22 (4.62)
55	AIADMK	213 (44.28)	DMK	193 (40.12)	20 (4.16)	AMMKMNKZ	56 (11.64)	19 (3.95)
56	DMK	162 (43.9)	AIADMK	158 (42.82)	4 (1.08)	AMMKMNKZ	30 (8.13)	19 (5.15)
57	AIADMK	393 (58.83)	DMK	194 (29.04)	199 (29.79)	NTK	39 (5.84)	42 (6.29)
58	AIADMK	308 (63.11)	DMK	123 (25.2)	185 (37.91)	NTK	27 (5.53)	30 (6.15)
59	AIADMK	299 (56.42)	DMK	170 (32.08)	129 (24.34)	NTK	25 (4.72)	36 (6.79)
60	AIADMK	265 (42.74)	DMK	262 (42.26)	3 (0.48)	NTK	63 (10.16)	30 (4.84)
61	AIADMK	255 (47.84)	DMK	216 (40.53)	39 (7.31)	NTK	28 (5.25)	34 (6.38)
62	AIADMK	346 (52.03)	DMK	211 (31.73)	135 (20.3)	NTK	86 (12.93)	22 (3.31)
63	DMK	335 (59.08)	AIADMK	180 (31.75)	155 (27.33)	NTK	41 (7.23)	11 (1.94)
64	AIADMK	420 (61.58)	DMK	204 (29.91)	216 (31.67)	NTK	34 (4.99)	24 (3.52)
65	AIADMK	400 (50)	DMK	319 (39.88)	81 (10.12)	NTK	57 (7.13)	24 (3)
66	DMK	291 (46.63)	AIADMK	237 (37.98)	54 (8.65)	AMMKMNKZ	69 (11.06)	27 (4.33)
67	AIADMK	287 (54.15)	DMK	155 (29.25)	132 (24.9)	NTK	75 (14.15)	13 (2.45)
68	AIADMK	205 (43.07)	DMK	185 (38.87)	20 (4.2)	NTK	72 (15.13)	14 (2.94)
69	AIADMK	173 (45.89)	DMK	119 (31.56)	54 (14.33)	NTK	63 (16.71)	22 (5.84)
69A	AIADMK	210 (50)	DMK	152 (36.19)	58 (13.81)	NTK	33 (7.86)	25 (5.95)
70	AIADMK	232 (46.03)	DMK	182 (36.11)	50 (9.92)	NTK	70 (13.89)	20 (3.97)
71	AIADMK	247 (50.82)	DMK	165 (33.95)	82 (16.87)	NTK	49 (10.08)	25 (5.14)
72	NV	NV (NV)	NV	NV (NV)	NV (NV)	NV	NV (NV)	NV (NV)
73	AIADMK	219 (53.16)	DMK	123 (29.85)	96 (23.31)	NTK	43 (10.44)	27 (6.55)
74	AIADMK	248 (46.36)	DMK	198 (37.01)	50 (9.35)	NTK	50 (9.35)	39 (7.29)
75	AIADMK	331 (51.48)	DMK	221 (34.37)	110 (17.11)	NTK	59 (9.18)	32 (4.98)
76	AIADMK	230 (42.59)	DMK	186 (34.44)	44 (8.15)	NTK	109 (20.19)	15 (2.78)
77	AIADMK	228 (41.83)	DMK	214 (39.27)	14 (2.56)	NTK	81 (14.86)	22 (4.04)
78	AIADMK	275 (53.29)	DMK	176 (34.11)	99 (19.18)	NTK	37 (7.17)	28 (5.43)
79	AIADMK	187 (45.06)	DMK	149 (35.9)	38 (9.16)	NTK	60 (14.46)	19 (4.58)
80	DMK	192 (41.83)	AIADMK	176 (38.34)	16 (3.49)	NTK	72 (15.69)	19 (4.14)
81	DMK	199 (40.2)	AIADMK	195 (39.39)	4 (0.81)	NTK	87 (17.58)	14 (2.83)
82	AIADMK	226 (41.02)	DMK	190 (34.48)	36 (6.54)	NTK	104 (18.87)	31 (5.63)
83	AIADMK	203 (50.88)	DMK	145 (36.34)	58 (14.54)	NTK	40 (10.03)	11 (2.76)
84	AIADMK	233 (58.4)	DMK	136 (34.09)	97 (24.31)	NTK	27 (6.77)	3 (0.75)
85	AIADMK	222 (55.92)	DMK	116 (29.22)	106 (26.7)	NTK	31 (7.81)	28 (7.05)
85A	AIADMK	261 (57.36)	DMK	128 (28.13)	133 (29.23)	NTK	25 (5.49)	41 (9.01)



Socio-Economic Amenities - Rural

Access to Education Facilities

	Number of Villages (% of Population						
Particulars	Available	Not Available		If Not Available (Distance of Nearest Facility)			
			A	В	С		
Govt. Primary School	21 (74)	11 (26)	2 (3)	2 (1)	0 (0)		
Private Primary School	17 (62)	15 (38)	0 (0)	0 (0)	0 (0)		
Govt. Middle School	8 (38)	24 (62)	12 (24)	4 (5)	0 (0)		
Private Middle School	10 (42)	22 (58)	0 (0)	0 (0)	0 (0)		
Govt. Secondary School	4 (25)	28 (75)	11 (40)	7 (11)	0 (0)		
Private Secondary School	4 (19)	28 (81)	6 (10)	1 (3)	0 (0)		
Govt. Senior Secondary School	2 (9)	30 (91)	17 (54)	10 (23)	0 (0)		
Private Senior Secondary School	3 (14)	29 (86)	0 (0)	0 (0)	0 (0)		
Govt. Arts and Science Degree College	0 (0)	32 (100)	4 (17)	11 (40)	7 (15)		
Private Arts and Science Degree College	1 (2)	31 (98)	4 (13)	5 (12)	0 (0)		
Govt. Engineering College	0 (0)	32 (100)	0 (0)	0 (0)	0 (0)		
Private Engineering College	0 (0)	32 (100)	5 (16)	8 (31)	19 (53)		
Govt. Medicine College	0 (0)	32 (100)	0 (0)	0 (0)	32 (100)		
Private Medicine College	0 (0)	32 (100)	0 (0)	0 (0)	0 (0)		
Govt. Management Institute	0 (0)	32 (100)	1 (1)	0 (0)	21 (74)		
Private Management Institute	0 (0)	32 (100)	1 (4)	1 (1)	8 (19)		
Govt. Polytechnic	0 (0)	32 (100)	0 (0)	0 (0)	0 (0)		
Private Polytechnic	0 (0)	32 (100)	5 (16)	8 (31)	19 (53)		
Govt. Vocational Training School/ITI	0 (0)	32 (100)	3 (13)	10 (38)	14 (34)		
Private Vocational Training School/ITI	1 (6)	31 (94)	1 (4)	3 (5)	0 (0)		
Govt. Non Formal Training Centre	23 (82)	9 (18)	7 (13)	2 (5)	0 (0)		
Private Non Formal Training Centre	0 (0)	32 (100)	0 (0)	0 (0)	0 (0)		
Govt. School For Disabled	0 (0)	32 (100)	0 (0)	0 (0)	23 (69)		
Private School For Disabled	1 (4)	31 (96)	2 (3)	2 (10)	4 (14)		
Government Others	0 (0)	32 (100)	0 (0)	0 (0)	0 (0)		
Private Others	0 (0)	32 (100)	0 (0)	0 (0)	0 (0)		

Note : Distance A : Less than 5 km; B : Between 5-10 km; C : 10+ km.; Source : Data Analysis is based on 2011 Census.



DISCLAIMER

The Terms of Use and Disclaimer of Datanet India Private Limited (hereinafter referred to as "Datanet") for use of this analysis report of **Ambasamudram Assembly Constituency (Ambasamudram Vidhan Sabha)**:-

- Assembly Factbook™ is a Registered Trade Mark owned by Datanet.
- 2. All the maps are sketched and graphical representation only and have not been drawn to the scale and also not to represent the actual geographical area or boundary of the unit.
- 3. The data for the aforesaid analysis is based on authentic sources and has been culled from the various publications of Census, CSO and NSSO for district and block level data, various central and state government departments, Central & State Elections Commissions and the concerned Returning Officers' releases, Electoral Rolls, Election results and allied publications, internal assessment, surveys, estimates and analysis. Therefore, certain adjustment of data at micro level may have been done to arrive closer to the macro data.
- 4. Data have been provided on an "As Is" and "As AVAILABLE" basis
- 5. The colours shown in the maps or diagram and charts of a particular party, alliance or AC are indicative and do not represent them.
- 6. This publication which includes maps, sheets, graphs and data would be the property under copyright of Datanet only. The user may use these for its internal study, analysis and research purposes. It's public display, re-selling or any commercial uses by the user are not allowed.
- 7. Datanet has taken due care and caution in compilation and processing of data and allied information, but does not guarantee the accuracy, adequacy or completeness of any information/analysis and will be not responsible for any errors or omissions or for the results obtained from the use of such information/analysis.
- 8. All the contents for the publication have been culled from various authentic sources and Datanet reasonably believes such sources to be reliable, but does not make any representations, express or implied as to the accuracy or fitness of use of such information. The information or contents of the information/analysis do not constitute advice and should not be relied upon in making (or refraining from making) any decision. Any reliance placed upon the information provided by Datanet is the sole responsibility and strictly at the user's risk.
- 9. In no event will Datanet be liable for any damages (including, without limitation, damages for loss of business projects, or loss of profits) arising in contract, tort or otherwise from the use of or inability to use any of its contents, or from any action taken (or refrained from being taken) as a result of using the analysis or any of its contents. Datanet its directors, owners, editors, officials, employees, distributor and agents or any associate will not be liable for any errors in the information contained or any consequences arising from the use of the contents of the provided information/analysis.
- 10. If any provision of these terms and conditions is held invalid or illegal or unenforceable for any reason by any court of competent jurisdiction, such provision shall be severed and the remainder of provisions of the terms and conditions shall continue in full force and effect as if the Term of Use had been executed with the invalid, illegal or unenforceable provision eliminated.
- 11. If there are any discrepancies in the information provided, please bring it to attention of Datanet for suitable rectification measures.

Buy Online This Complete Book At

Datanet India eBooks Store

www.indiastatpublications.com

or go directly at

http://www.indiastatpublications.com/ Assembly_factbook/Tamil_Nadu/Tirunelveli/ Ambasamudram 1 indiastatelections

