

Goa

Assembly Factbook[™] Mormugao Assembly Constituency



Key Electoral Data of Mormugao Assembly Constituency (Vidhan Sabha)



Goa

Assembly Factbook[™]

Mormugao Assembly Constituency



Mormugao Vidhan Sabha

Editor & Director

Dr. R.K. Thukral

Research Editor

Dr. Shafeeq Rahman

Compiled, Researched and Published by

Datanet India Pvt. Ltd.

D-100, 1st Floor, Okhla Industrial Area, Phase-I, New Delhi- 110020. Ph.: 91-11- 43580781-84 Email : support@indiastatpublications.com Website : www.indiastatelections.com

Online Book Store :

www.indiastatpublications.com

Report No. : AFB/GA-24-0125

ISBN: 978-93-5822-327-9

First Edition : January, 2018

Eighth Updated Edition : January, 2025

Price : Rs.11500/-

US\$ 310

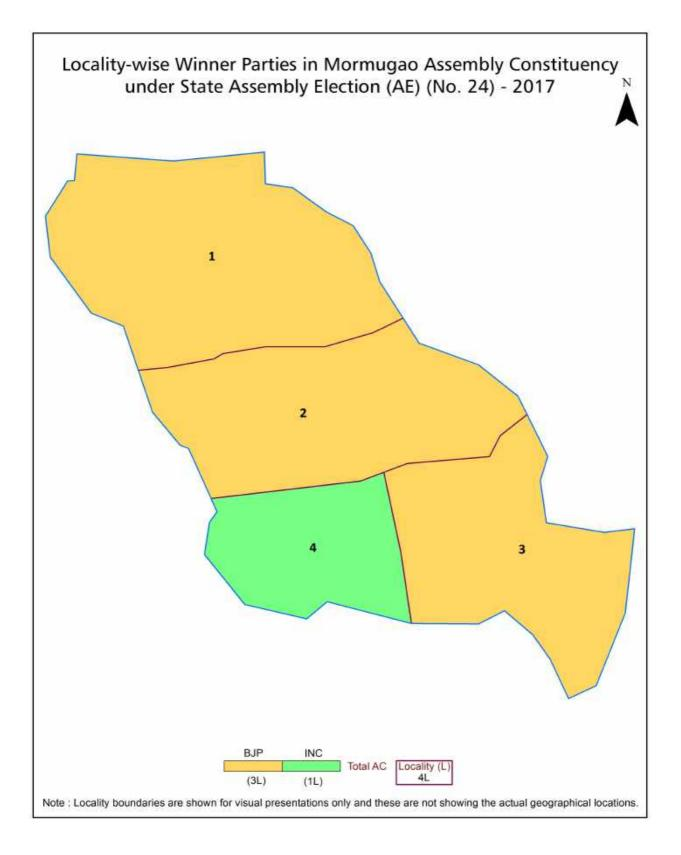
© Datanet India Pvt. Ltd.

All rights reserved. No part of this book may be reproduced, stored in a retrieval system or transmitted in any form or by any means, mechanical photocopying, photographing, scanning, recording or otherwise without the prior written permission of the publisher. Please refer to Disclaimer at page no. 70 for the use of this publication.

Printed in India

No.	Particulars	Page No.
1	Introduction Assembly Constituency - (Vidhan Sabha) at a Glance Features of Assembly as per Delimitation Commission of India (2008)	1-2
2	Location and Political Maps Location Map Boundaries of Assembly Constituency - (Vidhan Sabha) in District Boundaries of Assembly Constituency under Parliamentary Constituency - (Lok Sabha) Localty-wise Winner Parties- 2024, 2022, 2019 2017, 2014, 2012 and 2009	3-11
3	Administrative Setup (2011) District Sub-district Towns Villages Inhabited Villages Uninhabited Villages Village Panchayat Intermediate Panchayat	12
4	Demographics (2011) Population Households Rural/Urban Population Sex Ratio (Total & 0-6 Years) Religious Population Social Population Literacy Rate	13
5	Electoral Features Important Dates of Last Elections Held Electors by Gender Service Electors Voters Voters Turnout Polling Stations & Average Number of Electors per Polling Station Electors by Age Group Present Elected Representatives	14-19
6	Historical Summary Election Results Vote Share of Major Parties Winning Margin (Number & Percentage) Polarity of Parties Summary Result of Assembly Segment of Parliamentary Elections 2024, 2019, 2014, 2009, 2004 and 1999 Summary Result of Assembly Elections 2022, 2017, 2012, 2007, 2002, 1999, 1994, 1989, 1984, 1980, 1977, 1972 and 1967	20-41
7	Polling Station Level Election Results Name and Number of Polling Station 2024, 2022, 2019, 2017, 2014, 2012 and 2009 Polling Station-wise Electors, Voters & Voters Turnout 2024, 2022, 2019, 2017, 2014, 2012 and 2009 Polling Station wise Elections Results 2024, 2022, 2019, 2017, 2014, 2012 and 2009	42-65
8	Share of Assembly Constituency Share of Assembly Constituency - (Vidhan Sabha) in State, District and Parliamentary Constituency - (Lok Sabha)	66
9	Abbreviation & Sources	69-69
10	Disclaimer	70

Location & Political Map



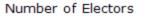
🚺 indiastatelections

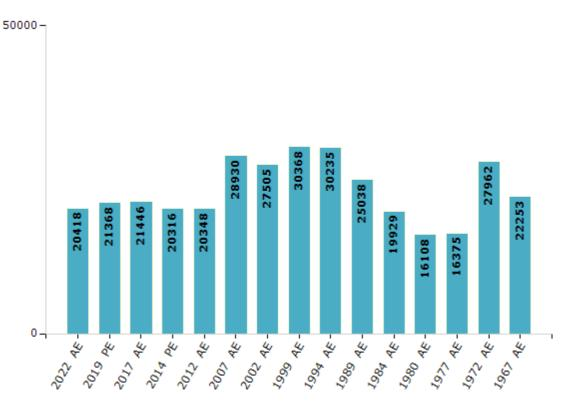


Electoral Features

Electors by Male & Female

Year	Male	Female	Others	Total	Year	Male	Female	Others	Total
2022 AE	10166	10252	0	20418	1999 PE	-	-	-	-
2019 PE	10921	10447	0	21368	1999 AE	16513	13855	-	30368
2017 AE	11008	10438	0	21446	1994 AE	16205	14030	-	30235
2014 PE	10590	9726	-	20316	1989 AE	14073	10965	-	25038
2012 AE	10634	9714	0	20348	1984 AE	11163	8766	-	19929
2009 PE	-	-	-	-	1980 AE	9404	6704	-	16108
2007 AE	15044	13886	-	28930	1977 AE	9961	6414	-	16375
2004 PE	-	-	-	-	1972 AE	17534	10428	-	27962
2002 AE	14483	13022	-	27505	1967 AE	-	-	-	22253





Note : AE : Assembly Election, PE : Assembly Segment of Parliamentary Election

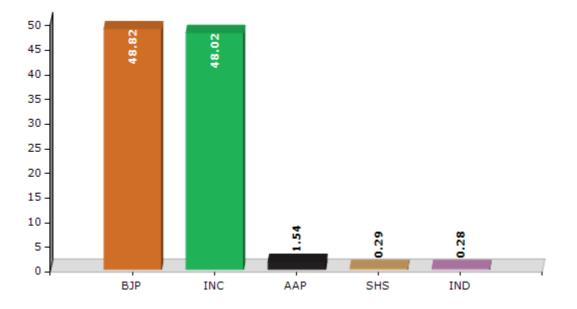
indiastatelections



Historical Summary Election Results

Summary Result of Assembly Election - 2017

Candidate Name	Party	Votes	Votes %
Milind Sagun Naik	BJP	8466	48.82
Sankalp Amonkar	INC	8326	48.02
Giovanni Karl Vaz	ААР	267	1.54
Sanjay Naik	SHS	51	0.29
Parashuram Umaji Sonurlekar	IND	48	0.28
Maria Liberata Mendonca	IND	31	0.18
	NOTA	151	0.87



Votes Percentage of Top Parties - 2017



Polling Station Level Election Results

Number and Name of Polling Stations (PS) (2022)

Number of Polling Stations	Name of Polling Stations
1	Deepvihar Primary School, Mormugao Port Trust, Headland, Sada, Mormugao(Room No. 1)
2	Deepvihar Primary School, Mormugao Port Trust, Headland, Sada, Mormugao(Room No. 2)
3	Deepvihar Primary School, Mormugao Port Trust, Headland, Sada, Mormugao(Room No. 3)
4	Bharatratna Dr.Babasaheb Ambedkar Vocational Centre, Headland Sada
5	Women Empowerment Center- MPT, Headland, Sada, Mormugao
6	Deepvihar Secondary School, Mormugao Port Trust, Headland, Sada, Mormugao(Room No. 1)
7	Deepvihar Secondary School, Mormugao Port Trust, Headland, Sada, Mormugao(Room No. 2)
8	Lt. Narendra A. Mayekar, Govt.Primary / Middle / High School, Headland Sada, (Room No. 1)
9	Lt. Narendra A. Mayekar, Govt.Primary / Middle / High School, Headland Sada, (Room No. 2)
10	Lt. Narendra A. Mayekar, Govt.Primary / Middle / High School, Headland Sada, (Room No. 3)
11	Murgaon High School, Headland Sada, Mormugao (Room No. 1)
12	Murgaon High School, Headland Sada, Mormugao (Room No. 2)
13	Murgaon High School, Headland Sada, Mormugao (Room No. 3)
14	Government Middle School, Jetty, Mormugao (Room No. 1)
15	Government Middle School, Jetty, Mormugao (Room No. 2)
16	Industrial Training Institute, Bogda, Mormugao (Room No. 1)
17	Industrial Training Institute, Bogda, Mormugao (Room No. 2)
18	Industrial Training Institute, Bogda, Mormugao (Room No. 5)
19	Industrial Training Institute, Bogda, Mormugao (Room No. 4)
20	Busy Bee English High School, SDA (Room No. 1)
21	Busy Bee English High School, SDA, (Room No. 2)

Number of Polling Stations	Name of Polling Stations
22	Office of the Assistant Engineer(PHE) SD-IX, Water Supply, P.W.D, Baina, Vasco-Da-Gama (Room No. 1)
23	Office of the Assistant Engineer(PHE) SD-IX, Water Supply, P.W.D, Baina, Vasco-Da-Gama (Room No. 2)
24	Office of the Assistant Engineer, Sewarage Department, Baina, Vasco-Da-Gama
25	Government High School, Baina, Vasco-Da-Gama (Room No. 1)
26	Government High School, Baina, Vasco-Da-Gama (Room No. 2)
27	Government Higher Secondary School, Baina, Vasco-Da-Gama(Room No. 1)
28	Government Higher Secondary School, Baina, Vasco-Da-Gama(Room No. 2)
29	Government Higher Secondary School, Baina, Vasco-Da-Gama (Room No. 3)
30	Ameeniya High School Baina



Polling Station Level Election Results

Polling Station-wise Votes Secured by Overall Top Five Parties in Mormugao Assembly in Assembly Election (AE) under South Goa Parliamentary Constituency in Goa (2022)

Number of Polling Station	Winner - Sankalp Amonkar (INC)	Runner- up - Milind Sagun Naik (BJP)	3rd - Parashuram Umaji Sonurlekar (AAP)	4th - Paresh Sitaram Toraskar (RVLTGONP)	5th - Jayesh Kashinath Shetgaonkar (AITC)	ΝΟΤΑ	Other	Total Votes Secured
1	263	152	7	2	2	5	0	431
2	322	371	7	10	3	5	7	725
3	147	109	3	0	2	1	5	267
4	233	117	1	1	3	1	1	357
5	166	71	1	1	3	5	2	249
6	302	393	4	4	1	4	1	709
7	260	420	3	4	4	5	1	697
8	382	345	4	8	5	3	2	749
9	301	389	3	4	3	7	8	715
10	368	278	9	6	11	4	4	680
11	252	253	2	2	5	6	11	531
12	266	282	5	2		5	7	570
13	473	239	7	4	5	4	6	738
14	282	417	8	5	5	3	8	728
15	366	359	4	4	7	5	1	746
16	314	408	4	4	8	5	18	761
17	272	357	5	7	1	6	6	654
18	186	401	3	9	6	2	12	619
19	340	206	8	10	3	3	4	574
20	255	158	18	8	3	5	6	453
21 22	321 338	145 142	9	2		3	2	486 501
22	314	71	1	2	5	0	10	403
23	158	38	0	0	2	1	9	208
25	323	162	9	1	7	7	5	514
26	274	41	2	0	, 1	0	2	320
27	274	264	1	13	1	3	8	563
28	332	125	7	10	5	1	10	490
29	610	129	11	2	8	0	9	769
30	276	93	3	1	3	2	6	384
Total Mormugao AC	8969	6935	155	128	123	107	174	16591

Polling Station Level Election Results

Winner, Runner-up and 3rd Party Position & Winning Margin According to Polling Stations in Mormugao Assembly in Assembly Election (AE) under South Goa Parliamentary Constituency in Goa (2022)

Polling Station Number	Winner Party	Winner Votes (%)	Runner- up Party	Runner- up Votes (%)	Winning Margin Votes (%)	Third Party	Third Party Votes (%)	Other Votes (%)
1	INC	263 (61.02)	BJP	152 (35.27)	111 (25.75)	AAP	7 (1.62)	9 (2.09)
2	BJP	371 (51.17)	INC	322 (44.41)	49 (6.76)	RVLTGONP	10 (1.38)	22 (3.03)
3	INC	147 (55.06)	BJP	109 (40.82)	38 (14.24)	IND (NMN)	5 (1.87)	6 (2.25)
4	INC	233 (65.27)	BJP	117 (32.77)	116 (32.5)	AITC	3 (0.84)	4 (1.12)
5	INC	166 (66.67)	BJP	71 (28.51)	95 (38.16)	AITC	3 (1.2)	9 (3.61)
6	BJP	393 (55.43)	INC	302 (42.6)	91 (12.83)	AAP	4 (0.56)	10 (1.41)
7	BJP	420 (60.26)	INC	260 (37.3)	160 (22.96)	RVLTGONP	4 (0.57)	13 (1.87)
8	INC	382 (51)	BJP	345 (46.06)	37 (4.94)	RVLTGONP	8 (1.07)	14 (1.87)
9	BJP	389 (54.41)	INC	301 (42.1)	88 (12.31)	IND (NMN)	7 (0.98)	18 (2.52)
10	INC	368 (54.12)	BJP	278 (40.88)	90 (13.24)	AITC	11 (1.62)	23 (3.38)
11	BJP	253 (47.65)	INC	252 (47.46)	1 (0.19)	IND (NMN)	8 (1.51)	18 (3.39)
12	BJP	282 (49.47)	INC	266 (46.67)	16 (2.8)	AAP	5 (0.88)	17 (2.98)
13	INC	473 (64.09)	BJP	239 (32.38)	234 (31.71)	AAP	7 (0.95)	19 (2.57)
14	BJP	417 (57.28)	INC	282 (38.74)	135 (18.54)	AAP	8 (1.1)	21 (2.88)
15	INC	366 (49.06)	BJP	359 (48.12)	7 (0.94)	AITC	7 (0.94)	14 (1.88)
16	BJP	408 (53.61)	INC	314 (41.26)	94 (12.35)	IND (NMN)	14 (1.84)	25 (3.29)
17	BJP	357 (54.59)	INC	272 (41.59)	85 (13)	RVLTGONP	7 (1.07)	18 (2.75)
18	BJP	401 (64.78)	INC	186 (30.05)	215 (34.73)	IND (NMN)	12 (1.94)	20 (3.23)
19	INC	340 (59.23)	BJP	206 (35.89)	134 (23.34)	RVLTGONP	10 (1.74)	18 (3.14)
20	INC	255 (56.29)	BJP	158 (34.88)	97 (21.41)	AAP	18 (3.97)	22 (4.86)
21	INC	321 (66.05)	BJP	145 (29.84)	176 (36.21)	AAP	9 (1.85)	11 (2.26)
22	INC	338 (67.47)	BJP	142 (28.34)	196 (39.13)	AAP	6 (1.2)	15 (2.99)
23	INC	314 (77.92)	BJP	71 (17.62)	243 (60.3)	AITC	5 (1.24)	13 (3.23)
24	INC	158 (75.96)	BJP	38 (18.27)	120 (57.69)	IND (NMN)	7 (3.37)	5 (2.4)
25	INC	323 (62.84)	BJP	162 (31.52)	161 (31.32)	AAP	9 (1.75)	20 (3.89)
26	INC	274 (85.63)	BJP	41 (12.81)	233 (72.82)	AAP	2 (0.63)	3 (0.94)
27	INC	273 (48.49)	BJP	264 (46.89)	9 (1.6)	RVLTGONP	13 (2.31)	13 (2.31)
28	INC	332 (67.76)	BJP	125 (25.51)	207 (42.25)	RVLTGONP	10 (2.04)	23 (4.69)
29	INC	610 (79.32)	BJP	129 (16.78)	481 (62.54)	AAP	11 (1.43)	19 (2.47)
30	INC	276 (71.88)	BJP	93 (24.22)	183 (47.66)	NCP	4 (1.04)	11 (2.86)
Total Mormugao AC	INC	8969 (54.06)	ВЈР	6935 (41.8)	2034 (12.26)	ААР	155 (0.93)	532 (3.21)

Note : IND - NMN : Nilesh Mahadev Navelkar





DISCLAIMER

The Terms of Use and Disclaimer of Datanet India Private Limited (hereinafter referred to as "Datanet") for use of this analysis report of **Mormugao Assembly Constituency (Mormugao Vidhan Sabha)** :-

- 1. **Assembly Factbook**[™] is a Registered Trade Mark owned by Datanet.
- 2. All the maps are sketched and graphical representation only and have not been drawn to the scale and also not to represent the actual geographical area or boundary of the unit.
- 3. The data for the aforesaid analysis is based on authentic sources and has been culled from the various publications of Census, CSO and NSSO for district and block level data, various central and state government departments, Central & State Elections Commissions and the concerned Returning Officers' releases, Electoral Rolls, Election results and allied publications, internal assessment, surveys, estimates and analysis. Therefore, certain adjustment of data at micro level may have been done to arrive closer to the macro data.
- 4. Data have been provided on an "As Is" and "As AVAILABLE" basis
- 5. The colours shown in the maps or diagram and charts of a particular party, alliance or AC are indicative and do not represent them.
- 6. This publication which includes maps, sheets, graphs and data would be the property under copyright of Datanet only. The user may use these for its internal study, analysis and research purposes. It's public display, re-selling or any commercial uses by the user are not allowed.
- 7. Datanet has taken due care and caution in compilation and processing of data and allied information, but does not guarantee the accuracy, adequacy or completeness of any information/analysis and will be not responsible for any errors or omissions or for the results obtained from the use of such information/analysis.
- 8. All the contents for the publication have been culled from various authentic sources and Datanet reasonably believes such sources to be reliable, but does not make any representations, express or implied as to the accuracy or fitness of use of such information. The information or contents of the information/analysis do not constitute advice and should not be relied upon in making (or refraining from making) any decision. Any reliance placed upon the information provided by Datanet is the sole responsibility and strictly at the user's risk.
- 9. In no event will Datanet be liable for any damages (including, without limitation, damages for loss of business projects, or loss of profits) arising in contract, tort or otherwise from the use of or inability to use any of its contents, or from any action taken (or refrained from being taken) as a result of using the analysis or any of its contents. Datanet its directors, owners, editors, officials, employees, distributor and agents or any associate will not be liable for any errors in the information contained or any consequences arising from the use of the contents of the provided information/analysis.
- 10. If any provision of these terms and conditions is held invalid or illegal or unenforceable for any reason by any court of competent jurisdiction, such provision shall be severed and the remainder of provisions of the terms and conditions shall continue in full force and effect as if the Term of Use had been executed with the invalid, illegal or unenforceable provision eliminated.
- 11. If there are any discrepancies in the information provided, please bring it to attention of Datanet for suitable rectification measures.

Buy Online This Complete Book At

Datanet India eBooks Store

www.indiastatpublications.com

or go directly at

http://www.indiastatpublications.com/ Assembly_factbook/Goa/South_Goa/ Mormugao

Indiastatelections

