

Gujarat

Assembly Factbook™

Rajkot East Assembly Constituency



Key Electoral Data of Rajkot East Assembly Constituency (Vidhan Sabha)



Gujarat Assembly Factbook™

Rajkot East Assembly Constituency



Rajkot East Vidhan Sabha

Editor & Director

Dr. R.K. Thukral

Research Editor

Dr. Shafeeq Rahman

Compiled, Researched and Published by

Datanet India Pvt. Ltd.

D-100, 1st Floor, Okhla Industrial Area, Phase-I, New Delhi- 110020.

Ph.: 91-11- 43580781-84

Email: support@indiastatpublications.com Website: www.indiastatelections.com

Online Book Store:

www.indiastatpublications.com

Report No.: AFB/GJ-068-0125

ISBN: 978-93-5822-904-2

First Edition: January, 2018

Eighth Updated Edition: January, 2025

Price: Rs. 11500/-

US\$ 310

© Datanet India Pvt. Ltd.

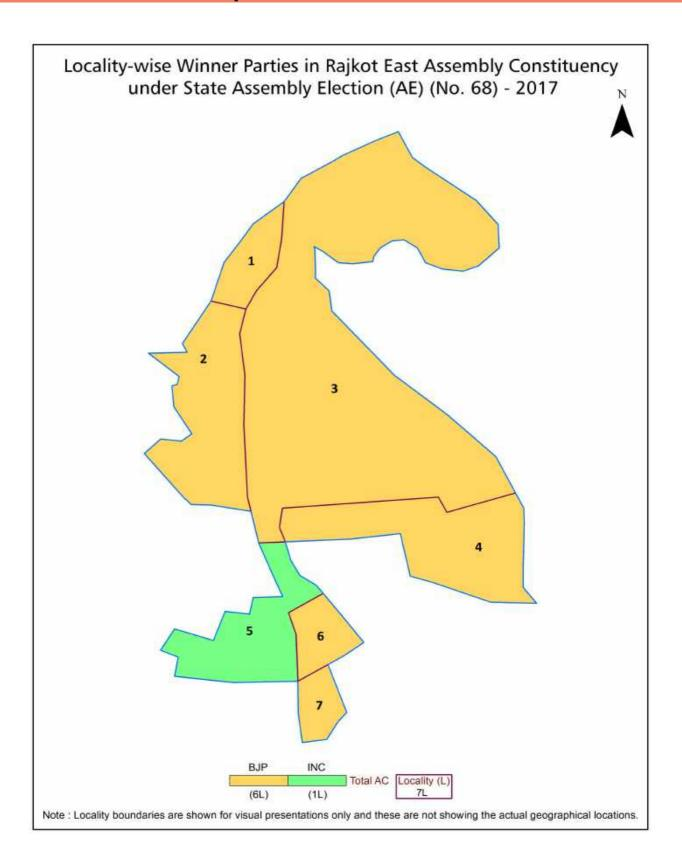
All rights reserved. No part of this book may be reproduced, stored in a retrieval system or transmitted in any form or by any means, mechanical photocopying, photographing, scanning, recording or otherwise without the prior written permission of the publisher. Please refer to Disclaimer at page no. 177 for the use of this publication.

Printed in India

Contents

No.	Particulars	Page No.			
1	Introduction Assembly Constituency - (Vidhan Sabha) at a Glance Features of Assembly as per Delimitation Commission of India (2008)	1-2			
	Location and Political Maps				
2	Location Map Boundaries of Assembly Constituency - (Vidhan Sabha) in District Boundaries of Assembly Constituency under Parliamentary Constituency - (Lok Sabha) Locality-wise Winner Parties- 2024, 2022, 2019, 2017, 2014, 2012 and 2009	3-11			
	Administrative Setup (2011)				
3	District Sub-district Towns Villages Inhabited Villages Uninhabited Villages Village Panchayat Intermediate Panchayat	12			
_	Demographics (2011)	13			
4	Population Households Rural/Urban Population Sex Ratio (Total & 0-6 Years) Religious Population Social Population Literacy Rate				
	Electoral Features				
5	Important Dates of Last Elections Held Electors by Gender Service Electors Voters Voters Turnout Polling Stations & Average Number of Electors per Polling Station Electors by Age Group Present Elected Representatives				
	Historical Summary Election Results				
6	Vote Share of Major Parties Winning Margin (Number & Percentage) Polarity of Parties Summary Result of Assembly Segment of Parliamentary Elections 2024, 2019, 2014 and 2009 Summary Result of Assembly Elections 2022, 2017 and 2012	20-29			
	Polling Station Level Election Results				
7	Name and Number of Polling Station 2024, 2022, 2019, 2017, 2014, 2012 and 2009 Polling Station-wise Electors, Voters & Voters Turnout 2024, 2022, 2019, 2017, 2014, 2012 and 2009 Polling Station wise Elections Results 2024, 2022, 2019, 2017, 2014, 2012 and 2009	30-172			
8	Share of Assembly Constituency				
	Share of Assembly Constituency - (Vidhan Sabha) in State, District and Parliamentary Constituency - (Lok Sabha)	173			
9	Abbreviation & Sources	175-176			
10	Disclaimer	177			

Location & Political Map



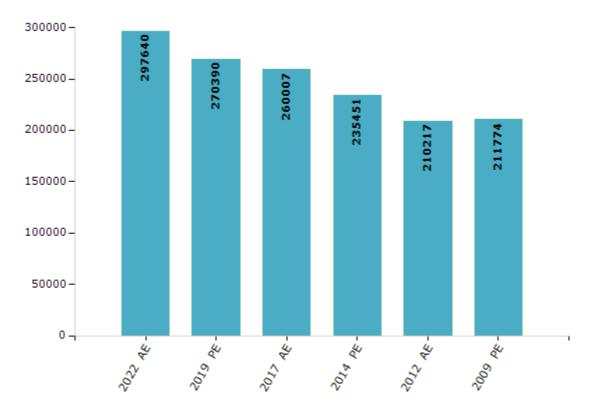
Electoral Features

Electors by Male & Female

Year	Male	Female	Others	Total
2022 AE	156572	141066	2	297640
2019 PE	142923	127464	3	270390
2017 AE	137708	122299	0	260007
2014 PE	125295	110156	0	235451
2012 AE	113059	97158	0	210217
2009 PE	112958	98816	-	211774
2007 AE	-	-	-	-
2004 PE	-	-	-	-
2002 AE	-	-	-	-
1999 PE	-	-	-	-

Year	Male	Female	Others	Total
1998 AE	-	-	-	-
1995 AE	-	-	-	-
1990 AE	-	-	-	-
1985 AE	-	-	-	-
1980 AE	-	-	-	-
1975 AE	-	-	-	-
1972 AE	-	-	-	-
1967 AE	-	-	-	-
1962 AE	-	-	-	-

Number of Electors



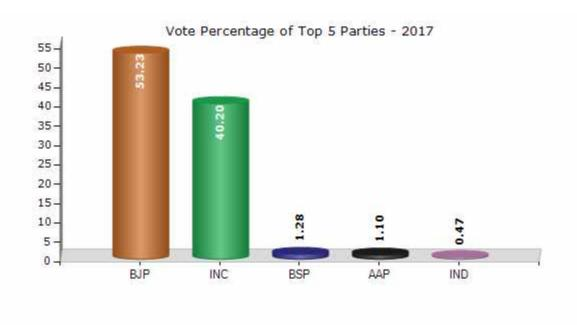
Note: AE: Assembly Election, PE: Assembly Segment of Parliamentary Election



Historical Summary Election Results

Summary Result of Assembly Election - 2017

Candidate Name	Party	Votes	Votes %
Arvind Raiyani	ВЈР	93087	53.23
Mitul Donga	INC	70305	40.2
Gohel Madhubhai Arjanbhai	BSP	2236	1.28
Ajit Ghusabhai Lokhil	AAP	1927	1.1
Ranpariya Jerambhai Harjibhai	IND	827	0.47
Vaghela Ramdevsinh Bhurubha	IND	618	0.35
Karnabhai Maldhari	ВТР	574	0.33
Rauma Mohsinbhai Aadambhai	IND	529	0.3
Dholakiya Jiteshbhai Nanjibhai	VPP	431	0.25
Mukeshbhai Keshvjeebhai Ramanee	IND	304	0.17
Parmar Rekhaben Bharatbhai	IND	231	0.13
Bhaveshbhai Ramnikbhai Bhalara	IND	213	0.12
	NOTA	3587	2.05



Polling Station Level Election Results

Number and Name of Polling Stations (PS) (2022)

Number of Polling Stations	Name of Polling Stations	Number of Polling Stations	Name of Polling Stations
1	Near Old Railway School No.3, Constuction Colony Road, Loko Colony Office, Old Library Building, Loko Shade Colony Main Road, Jamnagar Road, Rajkot	22	Primary School No17, Room No4, Nr. Central Jail, Rukhadiyapara, Popatpara, Rajkot
2	R.M.C. School No.98, Room No1, Nr. Santoshinagar Fire Bridge, Railnagar, Rajkot	23	Sadhu Vasvani College For Para Medical Course, Room No 1, 9-Gayakwadi, Near Junction Police Chowki, Rajkot
3	R.M.C. School No.98, Room No.4, Nr. Santoshinagar Fire Bridge, Railnagar, Rajkot	24	Sadhu Vasvani College For Para Medical Course, Room No 2, 9-Gayakwadi, Near Junction Police Chowki, Rajkot
4	R.M.C. School No.98, Pragna Standerd-2, Nr. Santoshinagar Fire Bridge, Railnagar, Rajkot	25	Ramkrushna Paramhans School No68, New Building, Room No1, Shastri Nagar Refyuji Colony, Rajkot
5	R.M.C. School No.98, Room No 2, Nr. Santoshinagar Fire Bridge, Railnagar, Rajkot	26	Ramkrushna Paramhans School No68, New Building, Room No2, Shastri Nagar Refyuji Colony, Rajkot
6	R.M.C. School No.98, Room No 3, Nr. Santoshinagar Fire Bridge, Railnagar, Rajkot	27	R. M. C. Primary School No 43, Room No1, New Building, Bhagwatipara, Rajkot
7	Parth Primary School, Room No1, Rameshwar Park Street No.2, Railnagar Main Road, Rajkot	28	R. M. C. Primary School No 43, Office Record Room, New Building, Bhagwatipara, Rajkot
8	Parth Primary School, Room No 2, Rameshwar Park Street No.2, Railnagar Main Road, Rajkot	29	R. M. C. Primary School No 43, Room No2, New Building, Bhagwatipara, Rajkot
9	Anand Vidhyalaya, Room No 7, Railnagar Society, Bh. Popatpara, Rajkot	30	Shree Bandhulila Public School, Room No1, Jayprakashnagar, Bhagwatipara, Rajkot
10	Anand Vidhyalaya, Room No 5, Railnagar Society, Bh. Popatpara, Rajkot	31	Om Shanti School, Room No2, Bhagwatipara, Rajkot
11	Anand Vidhyalaya, Room No3, Railnagar Society, Bh. Popatpara, Rajkot	32	Gajanand Vidhyalay, Room No-3, Bhagvatipara Main Road, Rajkot
12	Anand Vidhyalaya, Room No4, Railnagar Society, Bh. Popatpara, Rajkot	33	Dattatrey Primary School, Room No2, Mahakali Nagar, Street No1, Bhagwatipara, Rajkot
13	Primary School No 33, Room No1, Popatpara Street No 10, Rajkot	34	Rajaram Primary School, Room No5, Bhagwatipara, Rajkot
14	Primary School No 33, Room No 3, Popatpara Street No 10, Rajkot	35	R. M. C. School No 100, Room No2, Jayprakashnagar, Bhagwatipara Main Road, Rajkot
15	Primary School No 33, Room No 2, Popatpara Street No 10, Rajkot	36	Gajanand Vidhyalay, Room No-1, Bhagvatipara Main Road, Rajkot
16	Anand Vidhyalaya, Room No6, Railnagar Society, Bh. Popatpara, Rajkot	37	Rajaram Primary School, Room No6, Bhagwatipara, Rajkot
17	Raj Primary School, Room No. 1, Ramdev Ranuja Temple Street, 11-Popatpara, Rajkot	38	Mordern Vidhyalaya, Room No.1, Op. Badri Park, Bhagvati Para Main Road, Rajkot
18	Raj Primary School, Room No2, Ramdev Ranuja Temple Street, 11-Popatpara, Rajkot	39	Aahir Samajni Vadi, Bhagvati Para Street No-15, Rajkot
19	Primary School No17, Room No1, Nr. Central Jail, Rukhadiyapara, Popatpara, Rajkot	40	Rajaram Primary School, Room No2, Bhagwatipara, Rajkot
20	Primary School No17, Room No2, Nr. Central Jail, Rukhadiyapara, Popatpara, Rajkot	41	Shree Bandhulila Public School, Room No 2, Jayprakashnagar, Bhagwatipara, Rajkot
21	Primary School No17, Room No3, Nr. Central Jail, Rukhadiyapara, Popatpara, Rajkot	42	Rajaram Primary School, Room No3, Bhagwatipara, Rajkot

Contd....



Polling Station Level Election Results

Polling Station-wise Votes Secured by Overall Top Five Parties in Rajkot East Assembly in Assembly Election (AE) under Rajkot Parliamentary Constituency in Gujarat (2022)

Number of Polling Station	Winner - Uday Kangad (BJP)	Runner- up - Indranil Rajguru (INC)	3rd - Rahul Bhuva (AAP)	4th - Sagthiya Sureshkumar Govindbhai (CPI)	5th - Lunagariya Babulal Parshotambhai (IND)	NOTA	Other	Total Votes Secured
36	226	144	156	10	4	13	2	555
37	318	263	175	13	12	16	9	806
38	381	328	250	9	8	12	6	994
39	505	163	147	5	4	13	8	845
40	259	173	105	3	1	4	3	548
41	293	167	122	4	6	3	4	599
42	203	194	87	2	2	4	3	495
43	353	195	121	10	1	10	4	694
44	280	204	70	6	4	6	6	576
45	239	121	132	3	4	8	1	508
46	466	105	248	4	5	14	7	849
47	526	190	169	8	6	6	7	912
48	342	151	139	3	6	19	2	662
49	105	248	135	2	8	11	3	512
50	279	222	69	5	6	18	11	610
51	219	376	101	8	5	10	6	725
52	337	245	180	10	9	25	11	817
53	370	123	334	8	3	8	7	853
54	226	147	240	6	8	9	5	641
55	373	205	239	7	2	14	7	847
56	399	188	281	4	2	14	2	890
57	180	96	220	6	3	4	0	509
57A	233	147	255	3	4	4	2	648
58	231	129	378	4	3	3	2	750
59	137	147	331	1	6	9	1	632
60	291	91	121	0	5	16	3	527
60A	224	85	210	0	1	6	2	528
61	313	266	355	5	0	11	6	956
62	357	115	203	8	1	9	6	699
63	246	122	248	5	2	5	2	630
64	305	170	304	5	5	7	0	796
65	298	204	367	5	1	8	5	888
66	178	164	375	9	5	10	1	742
67	115	207	489	3	3	8	0	825
68	156	222	181	1	2	2	3	567

Contd....



Polling Station Level Election Results

Winner, Runner-up and 3rd Party Position & Winning Margin According to Polling Stations in Rajkot East Assembly in Assembly Election (AE) under Rajkot Parliamentary Constituency in Gujarat (2022)

68A AAP 222 (41.65) INC 157 (29.46) 65 (32.19) BIP 140 (26.27) 14 (2.63) 69 AAP 365 (37.21) BIP 320 (32.62) 45 (45.99) INC 271 (27.62) 25 (25.55) 70 AAP 223 (41.37) BIP 196 (36.36) 27 (5.01) INC 104 (19.29) 16 (25.77) 70A BIP 249 (47.43) INC 145 (27.62) 104 (19.81) AAP 111 (12.22) 14 (2.67) 71 INC 472 (48.31) BIP 330 (33.78) 142 (14.53) AAP 111 (11.36) 66.65.57 72 BIP 310 (45.72) AAP 218 (32.15) 92 (13.57) INC 137 (20.21) 13 (10.22) 13 (10.22) 73 BIP 310 (45.72) AAP 218 (32.23) P1 (21.29) INC (11.33) 140 (14.83) 75 BIP 316 (52.53) INC 275.23,3 99 (12.12) INC (10.12) 107 (11.83) 140 (14.83) 75 BIP 275 (46.4	Polling Station Number	Winner Party	Winner Votes (%)	Runner- up Party	Runner- up Votes (%)	Winning Margin Votes (%)	Third Party	Third Party Votes (%)	Other Votes (%)
70 AAP 223 (41.37) BJP 196 (36.36) 27 (5.01) INC 104 (19.29) 16 (2.79) 70A BJP 249 (47.43) INC 145 (27.62) 104 (19.81) AAP 117 (22.29) 14 (2.67) 71 INC 472 (48.31) BJP 330 (33.78) 104 (11.81) AAP 117 (22.24) 10 (17.22) 72 BJP 310 (45.72) AAP 222 (38.28) 55 (9.48) INC 71 (12.24) 10 (17.22) 73 BJP 310 (45.72) AAP 218 (32.15) 92 (13.57) INC 137 (20.21) 13 (1.92) 74 BJP 449 (47.56) INC 248 (26.27) 201 (21.29) IND (RNU) 107 (11.33) 140 (14.83) 75 BJP 449 (55.53) INC 75 (23.73) 91 (28.43) AAP 201 (21.29) 107 (11.33) 140 (14.83) 75 BJP 275 (64.45) INC 195 (32.94) 80 (13.51) AAP 201 (27.6) 495 (55.53) 76 INC	68A	AAP	222 (41.65)	INC	157 (29.46)	65 (12.19)	ВЈР	140 (26.27)	14 (2.63)
700A BJP 249 (47.43) INC 145 (27.62) 104 (19.81) AAP 117 (22.29) 14 (2.67) 71 INC 472 (48.31) BJP 330 (33.78) 142 (14.53) AAP 111 (11.36) 64 (6.55) 72 BJP 277 (47.76) AAP 222 (38.28) 55 (9.48) INC 71 (12.24) 10 (17.22) 73 BJP 449 (47.56) INC 248 (26.27) 201 (21.29) IND (RMU) 107 (11.33) 140 (14.83) 74 BJP 449 (47.56) INC 248 (26.27) 201 (21.29) IND (RMU) 107 (11.33) 140 (14.83) 75 BJP 166 (52.53) INC 75 (23.73) 91 (28.8) AAP 57 (18.04) 18 (5.7) 76 INC 337 (38.17) BJP 296 (33.52) 41 (4.65) AAP 93 (15.71) 29 (49) 78 INC 285 (54.49) AAP 119 (22.75) 166 (31.74) BJP 101 (19.31) 18 (3.44) 79 BJP 397 (45.44)	69	AAP	365 (37.21)	ВЈР	320 (32.62)	45 (4.59)	INC	271 (27.62)	25 (2.55)
71 INC 472 (48.31) BJP 330 (33.78) 142 (14.53) AAP 111 (11.36) 64 (6.55) 72 BJP 277 (47.76) AAP 222 (38.28) 55 (9.48) INC 71 (12.24) 10 (1.72) 73 BJP 310 (45.72) AAP 218 (32.15) 92 (13.57) INC 137 (20.21) 13 (19.21) 74 BJP 449 (47.56) INC 248 (26.27) 201 (21.29) INC (MJW) 107 (11.33) 140 (14.83) 75 BJP 166 (52.53) INC 75 (23.73) 91 (28.8) AAP 57 (18.04) 18 (5.7) 76 INC 337 (38.17) BJP 296 (33.52) 41 (4.65) AAP 201 (22.76) 49 (5.55) 77 BJP 275 (46.45) INC 195 (32.94) 80 (13.51) AAP 93 (15.71) 29 (4.95) 78 INC 285 (54.49) AAP 119 (22.75) 166 (31.74) BJP 93 (15.71) 29 (4.94) 79 BJP 397 (58.73) <t< td=""><td>70</td><td>AAP</td><td>223 (41.37)</td><td>ВЈР</td><td>196 (36.36)</td><td>27 (5.01)</td><td>INC</td><td>104 (19.29)</td><td>16 (2.97)</td></t<>	70	AAP	223 (41.37)	ВЈР	196 (36.36)	27 (5.01)	INC	104 (19.29)	16 (2.97)
72 BJP 277 (47.76) AAP 222 (38.28) 55 (9.48) INC 71 (12.24) 10 (1.72) 73 BJP 310 (45.72) AAP 218 (32.15) 92 (13.57) INC 137 (20.21) 13 (1.92) 74 BJP 449 (47.56) INC 248 (26.27) 201 (21.29) INC (RMU) 107 (11.33) 140 (14.83) 75 BJP 166 (52.53) INC 75 (23.73) 91 (28.8) AAP 57 (18.04) 18 (5.7) 76 INC 337 (38.17) BJP 296 (33.52) 41 (4.65) AAP 93 (15.71) 29 (4.9) 78 INC 285 (54.49) AAP 119 (22.75) 166 (31.74) BJP 101 (19.31) 18 (3.49) 79 BJP 396 (58.44) INC 295 (36.33) 219 (32.4) AAP 74 (10.95) 27 (3.99) 80 BJP 369 (54.44) INC 295 (36.33) 74 (9.11) AAP 110 (19.31) 18 (3.44) 81 BJP 365 (51.53) IN	70A	ВЈР	249 (47.43)	INC	145 (27.62)	104 (19.81)	AAP	117 (22.29)	14 (2.67)
73 BJP 310 (45.72) AAP 218 (32.15) 92 (13.57) INC 137 (20.21) 13 (1.92) 74 BJP 449 (47.56) INC 248 (26.27) 201 (21.29) IND (RMU) 107 (11.33) 140 (14.83) 75 BJP 166 (52.53) INC 75 (23.73) 91 (28.8) AAP 57 (18.04) 18 (5.7) 76 INC 337 (38.17) BJP 296 (33.52) 41 (4.65) AAP 201 (22.76) 49 (5.55) 76 INC 285 (54.49) AAP 119 (22.75) 166 (31.74) BJP 201 (19.31) 18 (34.44) 79 BJP 397 (58.73) INC 178 (26.33) 219 (32.4) AAP 74 (10.95) 27 (3.99) 80 BJP 396 (45.44) INC 295 (36.33) 74 (9.11) AAP 114 (14.04) 34 (4.19) 81 BJP 188 (37.9) INC 176 (35.48) 12 (2.42) AAP 117 (16.43) 21 (2.92) 82 INC 425 (59.69) <th< td=""><td>71</td><td>INC</td><td>472 (48.31)</td><td>ВЈР</td><td>330 (33.78)</td><td>142 (14.53)</td><td>AAP</td><td>111 (11.36)</td><td>64 (6.55)</td></th<>	71	INC	472 (48.31)	ВЈР	330 (33.78)	142 (14.53)	AAP	111 (11.36)	64 (6.55)
74 BJP 449 (47.56) INC 248 (26.27) 201 (21.29) IND (RMU) 107 (11.33) 140 (14.83) 75 BJP 166 (52.53) INC 75 (23.73) 91 (28.8) AAP 57 (18.04) 18 (5.7) 76 INC 337 (38.17) BJP 296 (33.52) 41 (4.65) AAP 201 (22.76) 49 (5.55) 77 BJP 275 (46.45) INC 195 (32.94) 80 (13.51) AAP 93 (15.71) 29 (4.9) 78 INC 285 (54.49) AAP 119 (22.75) 166 (31.74) BBP 101 (19.31) 18 (34.97) 80 BJP 397 (58.73) INC 178 (26.33) 219 (32.4) AAP 74 (10.95) 27 (3.99) 80 BJP 396 (45.44) INC 295 (36.33) 74 (9.11) AAP 114 (14.04) 34 (4.19) 81 BJP 188 (37.9) INC 176 (35.48) 12 (2.42) AAP 108 (21.77) 24 (4.84) 82 INC 425 (59.59) B	72	ВЈР	277 (47.76)	AAP	222 (38.28)	55 (9.48)	INC	71 (12.24)	10 (1.72)
75 BJP 166 (52.53) INC 75 (23.73) 91 (28.8) AAP 57 (18.04) 18 (5.7) 76 INC 337 (38.17) BJP 296 (33.52) 41 (4.65) AAP 201 (22.76) 49 (5.55) 77 BJP 275 (46.45) INC 195 (32.94) 80 (13.51) AAP 93 (15.71) 29 (4.9) 78 INC 285 (54.49) AAP 119 (22.75) 166 (31.74) BJP 101 (19.31) 18 (3.44) 79 BJP 397 (58.73) INC 178 (26.33) 219 (32.4) AAP 74 (10.95) 27 (3.99) 80 BJP 369 (45.44) INC 295 (36.33) 74 (9.11) AAP 114 (14.04) 34 (4.19) 81 BJP 188 (37.9) INC 176 (35.48) 12 (2.42) AAP 114 (14.04) 34 (4.19) 81 BJP 188 (37.9) INC 176 (35.48) 12 (2.42) AAP 117 (16.43) 21 (2.95) 83 BJP 455 (51.53) INC	73	ВЈР	310 (45.72)	AAP	218 (32.15)	92 (13.57)	INC	137 (20.21)	13 (1.92)
76 INC 337 (38.17) BJP 296 (33.52) 41 (4.65) AAP 201 (22.76) 49 (5.55) 77 BJP 275 (46.45) INC 195 (32.94) 80 (13.51) AAP 93 (15.71) 29 (4.9) 78 INC 285 (54.49) AAP 119 (22.75) 166 (31.74) BJP 101 (19.31) 18 (3.44) 79 BJP 397 (58.73) INC 178 (26.33) 219 (32.4) AAP 74 (10.95) 27 (3.99) 80 BJP 369 (45.44) INC 295 (36.33) 74 (9.11) AAP 114 (14.04) 34 (41.09) 34 (41.04) <td>74</td> <td>ВЈР</td> <td>449 (47.56)</td> <td>INC</td> <td>248 (26.27)</td> <td>201 (21.29)</td> <td>IND (RMU)</td> <td>107 (11.33)</td> <td>140 (14.83)</td>	74	ВЈР	449 (47.56)	INC	248 (26.27)	201 (21.29)	IND (RMU)	107 (11.33)	140 (14.83)
77 BJP 275 (46.45) INC 195 (32.94) 80 (13.51) AAP 93 (15.71) 29 (4.9) 78 INC 285 (54.49) AAP 119 (22.75) 166 (31.74) BJP 101 (19.31) 18 (3.44) 79 BJP 397 (58.73) INC 178 (26.33) 219 (32.4) AAP 74 (10.95) 27 (3.99) 80 BJP 369 (45.44) INC 295 (36.33) 74 (9.11) AAP 114 (14.04) 34 (4.19) 81 BJP 188 (37.9) INC 176 (35.48) 12 (2.42) AAP 108 (21.77) 24 (4.84) 82 INC 425 (59.69) BJP 149 (20.93) 276 (38.76) AAP 117 (16.43) 21 (2.95) 83 BJP 455 (51.53) INC 321 (36.35) 134 (15.18) AAP 62 (7.02) 45 (5.1) 84 INC 386 (42.14) BJP 361 (39.41) 25 (2.73) AAP 157 (14.96) 32 (3.49) 85 BJP 372 (42.71) INC	75	ВЈР	166 (52.53)	INC	75 (23.73)	91 (28.8)	AAP	57 (18.04)	18 (5.7)
78 INC 285 (54.49) AAP 119 (22.75) 166 (31.74) BJP 101 (19.31) 18 (3.44) 79 BJP 397 (58.73) INC 178 (26.33) 219 (32.4) AAP 74 (10.95) 27 (3.99) 80 BJP 369 (45.44) INC 295 (36.33) 74 (9.11) AAP 114 (14.04) 34 (4.19) 81 BJP 188 (37.9) INC 176 (35.48) 12 (2.42) AAP 108 (21.77) 24 (4.84) 82 INC 425 (59.69) BJP 149 (20.93) 276 (38.76) AAP 117 (16.43) 21 (2.95) 83 BJP 455 (51.53) INC 321 (36.35) 134 (15.18) AAP 62 (7.02) 45 (51.1) 84 INC 386 (42.14) BJP 361 (39.41) 25 (2.73) AAP 169 (19.4) 29 (3.33) 85 BJP 372 (42.71) INC 206 (32.09) 99 (15.42) AAP 169 (19.4) 29 (3.33) 86 BJP 380 (53.67) INC <td>76</td> <td>INC</td> <td>337 (38.17)</td> <td>ВЈР</td> <td>296 (33.52)</td> <td>41 (4.65)</td> <td>AAP</td> <td>201 (22.76)</td> <td>49 (5.55)</td>	76	INC	337 (38.17)	ВЈР	296 (33.52)	41 (4.65)	AAP	201 (22.76)	49 (5.55)
79 BJP 397 (S8.73) INC 178 (26.33) 219 (32.4) AAP 74 (10.95) 27 (3.99) 80 BJP 369 (45.44) INC 295 (36.33) 74 (9.11) AAP 114 (14.04) 34 (4.19) 81 BJP 188 (37.9) INC 176 (35.48) 12 (2.42) AAP 108 (21.77) 24 (4.84) 82 INC 425 (59.69) BJP 149 (20.93) 276 (38.76) AAP 117 (16.43) 21 (2.95) 83 BJP 455 (51.53) INC 321 (36.35) 134 (15.18) AAP 62 (7.02) 45 (5.1) 84 INC 386 (42.14) BJP 361 (39.41) 25 (2.73) AAP 137 (14.96) 32 (3.49) 85 BJP 372 (42.71) INC 206 (32.09) 99 (15.42) AAP 169 (19.4) 29 (3.33) 86 BJP 380 (53.67) INC 206 (32.09) 99 (15.42) AAP 119 (16.98) 22 (3.43) 87 BJP 380 (53.67) INC	77	ВЈР	275 (46.45)	INC	195 (32.94)	80 (13.51)	AAP	93 (15.71)	29 (4.9)
80 BJP 369 (45.44) INC 295 (36.33) 74 (9.11) AAP 114 (14.04) 34 (4.19) 81 BJP 188 (37.9) INC 176 (35.48) 12 (2.42) AAP 108 (21.77) 24 (4.84) 82 INC 425 (59.69) BJP 149 (20.93) 276 (38.76) AAP 117 (16.43) 21 (2.95) 83 BJP 455 (51.53) INC 321 (36.35) 134 (15.18) AAP 62 (7.02) 45 (5.1) 84 INC 386 (42.14) BJP 361 (39.41) 25 (2.73) AAP 137 (14.96) 32 (3.49) 85 BJP 372 (42.71) INC 301 (34.56) 71 (8.15) AAP 169 (19.4) 29 (3.33) 86 BJP 305 (47.51) INC 206 (32.09) 99 (15.42) AAP 109 (16.98) 22 (3.43) 87 BJP 380 (53.67) INC 195 (27.54) 185 (26.13) AAP 118 (16.67) 15 (2.12) 88 BJP 372 (42.56) INC <td>78</td> <td>INC</td> <td>285 (54.49)</td> <td>AAP</td> <td>119 (22.75)</td> <td>166 (31.74)</td> <td>ВЈР</td> <td>101 (19.31)</td> <td>18 (3.44)</td>	78	INC	285 (54.49)	AAP	119 (22.75)	166 (31.74)	ВЈР	101 (19.31)	18 (3.44)
81 BJP 188 (37.9) INC 176 (35.48) 12 (2.42) AAP 108 (21.77) 24 (4.84) 82 INC 425 (59.69) BJP 149 (20.93) 276 (38.76) AAP 117 (16.43) 21 (2.95) 83 BJP 455 (51.53) INC 321 (36.35) 134 (15.18) AAP 62 (7.02) 45 (5.1) 84 INC 386 (42.14) BJP 361 (39.41) 25 (2.73) AAP 137 (14.96) 32 (3.49) 85 BJP 372 (42.71) INC 301 (34.56) 71 (8.15) AAP 169 (19.4) 29 (3.33) 86 BJP 305 (47.51) INC 206 (32.09) 99 (15.42) AAP 109 (16.98) 22 (3.43) 87 BJP 380 (53.67) INC 195 (27.54) 185 (26.13) AAP 118 (16.67) 15 (2.12) 88 BJP 372 (42.56) INC 275 (31.46) 97 (11.1) AAP 192 (21.97) 35 (4) 89 AAP 363 (44.11) BJP 261 (31.71) 102 (12.4) INC 182 (22.11) 17 (2.07)	79	ВЈР	397 (58.73)	INC	178 (26.33)	219 (32.4)	AAP	74 (10.95)	27 (3.99)
82 INC 425 (59.69) BJP 149 (20.93) 276 (38.76) AAP 117 (16.43) 21 (2.95) 83 BJP 455 (51.53) INC 321 (36.35) 134 (15.18) AAP 62 (7.02) 45 (5.1) 84 INC 386 (42.14) BJP 361 (39.41) 25 (2.73) AAP 137 (14.96) 32 (3.49) 85 BJP 372 (42.71) INC 301 (34.56) 71 (8.15) AAP 169 (19.4) 29 (3.33) 86 BJP 305 (47.51) INC 206 (32.09) 99 (15.42) AAP 109 (16.98) 22 (3.43) 87 BJP 380 (53.67) INC 195 (27.54) 185 (26.13) AAP 118 (16.67) 15 (2.12) 88 BJP 372 (42.56) INC 275 (31.46) 97 (11.1) AAP 192 (21.97) 35 (4) 89 AAP 363 (44.11) BJP 261 (31.71) 102 (12.4) INC 182 (22.11) 17 (2.07) 90 BJP 347 (36.37) AAP	80	ВЈР	369 (45.44)	INC	295 (36.33)	74 (9.11)	AAP	114 (14.04)	34 (4.19)
83 BJP 455 (51.53) INC 321 (36.35) 134 (15.18) AAP 62 (7.02) 45 (5.1) 84 INC 386 (42.14) BJP 361 (39.41) 25 (2.73) AAP 137 (14.96) 32 (3.49) 85 BJP 372 (42.71) INC 301 (34.56) 71 (8.15) AAP 169 (19.4) 29 (3.33) 86 BJP 305 (47.51) INC 206 (32.09) 99 (15.42) AAP 109 (16.98) 22 (3.43) 87 BJP 380 (53.67) INC 195 (27.54) 185 (26.13) AAP 118 (16.67) 15 (2.12) 88 BJP 372 (42.56) INC 275 (31.46) 97 (11.1) AAP 192 (21.97) 35 (4) 89 AAP 363 (44.11) BJP 261 (31.71) 102 (12.4) INC 182 (22.11) 17 (2.07) 90 BJP 347 (36.37) AAP 302 (31.66) 45 (4.71) INC 280 (29.35) 25 (2.62) 91 BJP 330 (37.54) INC 308 (35.04) 22 (2.5) AAP 209 (23.78) 32 (3.64)	81	ВЈР	188 (37.9)	INC	176 (35.48)	12 (2.42)	AAP	108 (21.77)	24 (4.84)
84 INC 386 (42.14) BJP 361 (39.41) 25 (2.73) AAP 137 (14.96) 32 (3.49) 85 BJP 372 (42.71) INC 301 (34.56) 71 (8.15) AAP 169 (19.4) 29 (3.33) 86 BJP 305 (47.51) INC 206 (32.09) 99 (15.42) AAP 109 (16.98) 22 (3.43) 87 BJP 380 (53.67) INC 195 (27.54) 185 (26.13) AAP 118 (16.67) 15 (2.12) 88 BJP 372 (42.56) INC 275 (31.46) 97 (11.1) AAP 192 (21.97) 35 (4) 89 AAP 363 (44.11) BJP 261 (31.71) 102 (12.4) INC 182 (22.11) 17 (2.07) 90 BJP 347 (36.37) AAP 302 (31.66) 45 (4.71) INC 280 (29.35) 25 (2.62) 91 BJP 330 (37.54) INC 308 (35.04) 22 (2.5) AAP 209 (23.78) 32 (3.64) 92 BJP 376 (42.49) AAP	82	INC	425 (59.69)	ВЈР	149 (20.93)	276 (38.76)	AAP	117 (16.43)	21 (2.95)
85 BJP 372 (42.71) INC 301 (34.56) 71 (8.15) AAP 169 (19.4) 29 (3.33) 86 BJP 305 (47.51) INC 206 (32.09) 99 (15.42) AAP 109 (16.98) 22 (3.43) 87 BJP 380 (53.67) INC 195 (27.54) 185 (26.13) AAP 118 (16.67) 15 (2.12) 88 BJP 372 (42.56) INC 275 (31.46) 97 (11.1) AAP 192 (21.97) 35 (4) 89 AAP 363 (44.11) BJP 261 (31.71) 102 (12.4) INC 182 (22.11) 17 (2.07) 90 BJP 347 (36.37) AAP 302 (31.66) 45 (4.71) INC 280 (29.35) 25 (2.62) 91 BJP 330 (37.54) INC 308 (35.04) 22 (2.5) AAP 209 (23.78) 32 (3.64) 92 BJP 376 (42.49) AAP 306 (34.58) 70 (7.91) INC 184 (20.79) 19 (2.15) 93 BJP 177 (49.03) INC	83	ВЈР	455 (51.53)	INC	321 (36.35)	134 (15.18)	AAP	62 (7.02)	45 (5.1)
86 BJP 305 (47.51) INC 206 (32.09) 99 (15.42) AAP 109 (16.98) 22 (3.43) 87 BJP 380 (53.67) INC 195 (27.54) 185 (26.13) AAP 118 (16.67) 15 (2.12) 88 BJP 372 (42.56) INC 275 (31.46) 97 (11.1) AAP 192 (21.97) 35 (4) 89 AAP 363 (44.11) BJP 261 (31.71) 102 (12.4) INC 182 (22.11) 17 (2.07) 90 BJP 347 (36.37) AAP 302 (31.66) 45 (4.71) INC 280 (29.35) 25 (2.62) 91 BJP 330 (37.54) INC 308 (35.04) 22 (2.5) AAP 209 (23.78) 32 (3.64) 92 BJP 376 (42.49) AAP 306 (34.58) 70 (7.91) INC 184 (20.79) 19 (2.15) 93 BJP 177 (49.03) INC 101 (27.98) 76 (21.05) AAP 74 (20.5) 9 (2.49) 94 BJP 405 (44.21) INC 268 (29.26) 137 (14.95) AAP 223 (24.34) 20 (2.18)	84	INC	386 (42.14)	ВЈР	361 (39.41)	25 (2.73)	AAP	137 (14.96)	32 (3.49)
87 BJP 380 (53.67) INC 195 (27.54) 185 (26.13) AAP 118 (16.67) 15 (2.12) 88 BJP 372 (42.56) INC 275 (31.46) 97 (11.1) AAP 192 (21.97) 35 (4) 89 AAP 363 (44.11) BJP 261 (31.71) 102 (12.4) INC 182 (22.11) 17 (2.07) 90 BJP 347 (36.37) AAP 302 (31.66) 45 (4.71) INC 280 (29.35) 25 (2.62) 91 BJP 330 (37.54) INC 308 (35.04) 22 (2.5) AAP 209 (23.78) 32 (3.64) 92 BJP 376 (42.49) AAP 306 (34.58) 70 (7.91) INC 184 (20.79) 19 (2.15) 93 BJP 177 (49.03) INC 101 (27.98) 76 (21.05) AAP 74 (20.5) 9 (2.49) 94 BJP 405 (44.21) INC 268 (29.26) 137 (14.95) AAP 223 (24.34) 20 (2.18) 95 BJP 401 (46.96) INC 282 (33.02) 119 (13.94) AAP 154 (18.03) 17 (1.99) 96 BJP 237 (40.93) INC 175 (30.22) 62 (10.71) AAP 154 (26.6) 13 (2.25) 97 BJP 276 (51.4) INC 157 (29.24) 119 (22.16) AAP 92 (17.13) 12 (2.23) 98 BJP 286 (46.35) INC 174 (28.2) 112 (18.15) AAP 148 (26.1) 14 (2.47) 99 BJP 286 (46.35) INC 174 (28.2) 112 (18.15) AAP 174 (23.55) 23 (3.11)	85	ВЈР	372 (42.71)	INC	301 (34.56)	71 (8.15)	AAP	169 (19.4)	29 (3.33)
88 BJP 372 (42.56) INC 275 (31.46) 97 (11.1) AAP 192 (21.97) 35 (4) 89 AAP 363 (44.11) BJP 261 (31.71) 102 (12.4) INC 182 (22.11) 17 (2.07) 90 BJP 347 (36.37) AAP 302 (31.66) 45 (4.71) INC 280 (29.35) 25 (2.62) 91 BJP 330 (37.54) INC 308 (35.04) 22 (2.5) AAP 209 (23.78) 32 (3.64) 92 BJP 376 (42.49) AAP 306 (34.58) 70 (7.91) INC 184 (20.79) 19 (2.15) 93 BJP 177 (49.03) INC 101 (27.98) 76 (21.05) AAP 74 (20.5) 9 (2.49) 94 BJP 405 (44.21) INC 268 (29.26) 137 (14.95) AAP 223 (24.34) 20 (2.18) 95 BJP 401 (46.96) INC 282 (33.02) 119 (13.94) AAP 154 (18.03) 17 (1.99) 96 BJP 237 (40.93) INC 175 (30.22) 62 (10.71) AAP 154 (26.6) 13 (2.25) 97 BJP 276 (51.4) INC 157 (29.24) 119 (22.16) AAP 92 (17.13) 12 (2.23) 98 BJP 222 (39.15) INC 183 (32.28) 39 (6.87) AAP 148 (26.1) 14 (2.47) 99 BJP 286 (46.35) INC 174 (28.2) 112 (18.15) AAP 143 (23.18) 14 (2.27) 100 BJP 332 (44.93) INC 210 (28.42) 122 (16.51) AAP 174 (23.55) 23 (3.11)	86	ВЈР	305 (47.51)	INC	206 (32.09)	99 (15.42)	AAP	109 (16.98)	22 (3.43)
89 AAP 363 (44.11) BJP 261 (31.71) 102 (12.4) INC 182 (22.11) 17 (2.07) 90 BJP 347 (36.37) AAP 302 (31.66) 45 (4.71) INC 280 (29.35) 25 (2.62) 91 BJP 330 (37.54) INC 308 (35.04) 22 (2.5) AAP 209 (23.78) 32 (3.64) 92 BJP 376 (42.49) AAP 306 (34.58) 70 (7.91) INC 184 (20.79) 19 (2.15) 93 BJP 177 (49.03) INC 101 (27.98) 76 (21.05) AAP 74 (20.5) 9 (2.49) 94 BJP 405 (44.21) INC 268 (29.26) 137 (14.95) AAP 223 (24.34) 20 (2.18) 95 BJP 401 (46.96) INC 282 (33.02) 119 (13.94) AAP 154 (18.03) 17 (1.99) 96 BJP 237 (40.93) INC 175 (30.22) 62 (10.71) AAP 154 (26.6) 13 (2.25) 97 BJP 276 (51.4) INC 157 (29.24) 119 (22.16) AAP 92 (17.13) 12 (2.23) <tr< td=""><td>87</td><td>ВЈР</td><td>380 (53.67)</td><td>INC</td><td>195 (27.54)</td><td>185 (26.13)</td><td>AAP</td><td>118 (16.67)</td><td>15 (2.12)</td></tr<>	87	ВЈР	380 (53.67)	INC	195 (27.54)	185 (26.13)	AAP	118 (16.67)	15 (2.12)
90 BJP 347 (36.37) AAP 302 (31.66) 45 (4.71) INC 280 (29.35) 25 (2.62) 91 BJP 330 (37.54) INC 308 (35.04) 22 (2.5) AAP 209 (23.78) 32 (3.64) 92 BJP 376 (42.49) AAP 306 (34.58) 70 (7.91) INC 184 (20.79) 19 (2.15) 93 BJP 177 (49.03) INC 101 (27.98) 76 (21.05) AAP 74 (20.5) 9 (2.49) 94 BJP 405 (44.21) INC 268 (29.26) 137 (14.95) AAP 223 (24.34) 20 (2.18) 95 BJP 401 (46.96) INC 282 (33.02) 119 (13.94) AAP 154 (18.03) 17 (1.99) 96 BJP 237 (40.93) INC 175 (30.22) 62 (10.71) AAP 154 (26.6) 13 (2.25) 97 BJP 276 (51.4) INC 157 (29.24) 119 (22.16) AAP 92 (17.13) 12 (2.23) 98 BJP 222 (39.15) INC 183 (32.28) 39 (6.87) AAP 148 (26.1) 14 (2.47) 99 BJP 286 (46.35) INC 174 (28.2) 112 (18.15) AAP 143 (23.18) 14 (2.27) 100 BJP 332 (44.93) INC 210 (28.42) 122 (16.51) AAP 174 (23.55) 23 (3.11)	88	ВЈР	372 (42.56)	INC	275 (31.46)	97 (11.1)	AAP	192 (21.97)	35 (4)
91 BJP 330 (37.54) INC 308 (35.04) 22 (2.5) AAP 209 (23.78) 32 (3.64) 92 BJP 376 (42.49) AAP 306 (34.58) 70 (7.91) INC 184 (20.79) 19 (2.15) 93 BJP 177 (49.03) INC 101 (27.98) 76 (21.05) AAP 74 (20.5) 9 (2.49) 94 BJP 405 (44.21) INC 268 (29.26) 137 (14.95) AAP 223 (24.34) 20 (2.18) 95 BJP 401 (46.96) INC 282 (33.02) 119 (13.94) AAP 154 (18.03) 17 (1.99) 96 BJP 237 (40.93) INC 175 (30.22) 62 (10.71) AAP 154 (26.6) 13 (2.25) 97 BJP 276 (51.4) INC 157 (29.24) 119 (22.16) AAP 92 (17.13) 12 (2.23) 98 BJP 222 (39.15) INC 183 (32.28) 39 (6.87) AAP 148 (26.1) 14 (2.47) 99 BJP 286 (46.35) INC 174 (28.2) 112 (18.15) AAP 143 (23.18) 14 (2.27) 100 BJP 332 (44.93) INC 210 (28.42) 122 (16.51) AAP 174 (23.55) 23 (3.11)	89	AAP	363 (44.11)	ВЈР	261 (31.71)	102 (12.4)	INC	182 (22.11)	17 (2.07)
92 BJP 376 (42.49) AAP 306 (34.58) 70 (7.91) INC 184 (20.79) 19 (2.15) 93 BJP 177 (49.03) INC 101 (27.98) 76 (21.05) AAP 74 (20.5) 9 (2.49) 94 BJP 405 (44.21) INC 268 (29.26) 137 (14.95) AAP 223 (24.34) 20 (2.18) 95 BJP 401 (46.96) INC 282 (33.02) 119 (13.94) AAP 154 (18.03) 17 (1.99) 96 BJP 237 (40.93) INC 175 (30.22) 62 (10.71) AAP 154 (26.6) 13 (2.25) 97 BJP 276 (51.4) INC 157 (29.24) 119 (22.16) AAP 92 (17.13) 12 (2.23) 98 BJP 222 (39.15) INC 183 (32.28) 39 (6.87) AAP 148 (26.1) 14 (2.47) 99 BJP 286 (46.35) INC 174 (28.2) 112 (18.15) AAP 143 (23.18) 14 (2.27) 100 BJP 332 (44.93) INC 210 (28.42) 122 (16.51) AAP 174 (23.55) 23 (3.11)	90	ВЈР	347 (36.37)	AAP	302 (31.66)	45 (4.71)	INC	280 (29.35)	25 (2.62)
93 BJP 177 (49.03) INC 101 (27.98) 76 (21.05) AAP 74 (20.5) 9 (2.49) 94 BJP 405 (44.21) INC 268 (29.26) 137 (14.95) AAP 223 (24.34) 20 (2.18) 95 BJP 401 (46.96) INC 282 (33.02) 119 (13.94) AAP 154 (18.03) 17 (1.99) 96 BJP 237 (40.93) INC 175 (30.22) 62 (10.71) AAP 154 (26.6) 13 (2.25) 97 BJP 276 (51.4) INC 157 (29.24) 119 (22.16) AAP 92 (17.13) 12 (2.23) 98 BJP 222 (39.15) INC 183 (32.28) 39 (6.87) AAP 148 (26.1) 14 (2.47) 99 BJP 286 (46.35) INC 174 (28.2) 112 (18.15) AAP 143 (23.18) 14 (2.27) 100 BJP 332 (44.93) INC 210 (28.42) 122 (16.51) AAP 174 (23.55) 23 (3.11)	91	ВЈР	330 (37.54)	INC	308 (35.04)	22 (2.5)	AAP	209 (23.78)	32 (3.64)
94 BJP 405 (44.21) INC 268 (29.26) 137 (14.95) AAP 223 (24.34) 20 (2.18) 95 BJP 401 (46.96) INC 282 (33.02) 119 (13.94) AAP 154 (18.03) 17 (1.99) 96 BJP 237 (40.93) INC 175 (30.22) 62 (10.71) AAP 154 (26.6) 13 (2.25) 97 BJP 276 (51.4) INC 157 (29.24) 119 (22.16) AAP 92 (17.13) 12 (2.23) 98 BJP 222 (39.15) INC 183 (32.28) 39 (6.87) AAP 148 (26.1) 14 (2.47) 99 BJP 286 (46.35) INC 174 (28.2) 112 (18.15) AAP 143 (23.18) 14 (2.27) 100 BJP 332 (44.93) INC 210 (28.42) 122 (16.51) AAP 174 (23.55) 23 (3.11)	92	ВЈР	376 (42.49)	AAP	306 (34.58)	70 (7.91)	INC	184 (20.79)	19 (2.15)
95 BJP 401 (46.96) INC 282 (33.02) 119 (13.94) AAP 154 (18.03) 17 (1.99) 96 BJP 237 (40.93) INC 175 (30.22) 62 (10.71) AAP 154 (26.6) 13 (2.25) 97 BJP 276 (51.4) INC 157 (29.24) 119 (22.16) AAP 92 (17.13) 12 (2.23) 98 BJP 222 (39.15) INC 183 (32.28) 39 (6.87) AAP 148 (26.1) 14 (2.47) 99 BJP 286 (46.35) INC 174 (28.2) 112 (18.15) AAP 143 (23.18) 14 (2.27) 100 BJP 332 (44.93) INC 210 (28.42) 122 (16.51) AAP 174 (23.55) 23 (3.11)	93	ВЈР	177 (49.03)	INC	101 (27.98)	76 (21.05)	AAP	74 (20.5)	9 (2.49)
96 BJP 237 (40.93) INC 175 (30.22) 62 (10.71) AAP 154 (26.6) 13 (2.25) 97 BJP 276 (51.4) INC 157 (29.24) 119 (22.16) AAP 92 (17.13) 12 (2.23) 98 BJP 222 (39.15) INC 183 (32.28) 39 (6.87) AAP 148 (26.1) 14 (2.47) 99 BJP 286 (46.35) INC 174 (28.2) 112 (18.15) AAP 143 (23.18) 14 (2.27) 100 BJP 332 (44.93) INC 210 (28.42) 122 (16.51) AAP 174 (23.55) 23 (3.11)	94	ВЈР	405 (44.21)	INC	268 (29.26)	137 (14.95)	AAP	223 (24.34)	20 (2.18)
97 BJP 276 (51.4) INC 157 (29.24) 119 (22.16) AAP 92 (17.13) 12 (2.23) 98 BJP 222 (39.15) INC 183 (32.28) 39 (6.87) AAP 148 (26.1) 14 (2.47) 99 BJP 286 (46.35) INC 174 (28.2) 112 (18.15) AAP 143 (23.18) 14 (2.27) 100 BJP 332 (44.93) INC 210 (28.42) 122 (16.51) AAP 174 (23.55) 23 (3.11)	95	ВЈР	401 (46.96)	INC	282 (33.02)	119 (13.94)	AAP	154 (18.03)	17 (1.99)
98 BJP 222 (39.15) INC 183 (32.28) 39 (6.87) AAP 148 (26.1) 14 (2.47) 99 BJP 286 (46.35) INC 174 (28.2) 112 (18.15) AAP 143 (23.18) 14 (2.27) 100 BJP 332 (44.93) INC 210 (28.42) 122 (16.51) AAP 174 (23.55) 23 (3.11)	96	ВЈР	237 (40.93)	INC	175 (30.22)	62 (10.71)	AAP	154 (26.6)	13 (2.25)
99 BJP 286 (46.35) INC 174 (28.2) 112 (18.15) AAP 143 (23.18) 14 (2.27) 100 BJP 332 (44.93) INC 210 (28.42) 122 (16.51) AAP 174 (23.55) 23 (3.11)	97	ВЈР	276 (51.4)	INC	157 (29.24)	119 (22.16)	AAP	92 (17.13)	12 (2.23)
100 BJP 332 (44.93) INC 210 (28.42) 122 (16.51) AAP 174 (23.55) 23 (3.11)	98	ВЈР	222 (39.15)	INC	183 (32.28)	39 (6.87)	AAP	148 (26.1)	14 (2.47)
	99	ВЈР	286 (46.35)	INC	174 (28.2)	112 (18.15)	AAP	143 (23.18)	14 (2.27)
101 BJP 269 (40.21) AAP 225 (33.63) 44 (6.58) INC 146 (21.82) 29 (4.33)	100	ВЈР	332 (44.93)	INC	210 (28.42)	122 (16.51)	AAP	174 (23.55)	23 (3.11)
	101	ВЈР	269 (40.21)	AAP	225 (33.63)	44 (6.58)	INC	146 (21.82)	29 (4.33)

Contd....



DISCLAIMER

The Terms of Use and Disclaimer of Datanet India Private Limited (hereinafter referred to as "Datanet") for use of this analysis report of **Rajkot East Assembly Constituency (Rajkot East Vidhan Sabha)**:-

- 1. **Assembly Factbook™** is a Registered Trade Mark owned by Datanet.
- 2. All the maps are sketched and graphical representation only and have not been drawn to the scale and also not to represent the actual geographical area or boundary of the unit.
- 3. The data for the aforesaid analysis is based on authentic sources and has been culled from the various publications of Census, CSO and NSSO for district and block level data, various central and state government departments, Central & State Elections Commissions and the concerned Returning Officers' releases, Electoral Rolls, Election results and allied publications, internal assessment, surveys, estimates and analysis. Therefore, certain adjustment of data at micro level may have been done to arrive closer to the macro data.
- 4. Data have been provided on an "As Is" and "As AVAILABLE" basis
- 5. The colours shown in the maps or diagram and charts of a particular party, alliance or AC are indicative and do not represent them.
- 6. This publication which includes maps, sheets, graphs and data would be the property under copyright of Datanet only. The user may use these for its internal study, analysis and research purposes. It's public display, re-selling or any commercial uses by the user are not allowed.
- 7. Datanet has taken due care and caution in compilation and processing of data and allied information, but does not guarantee the accuracy, adequacy or completeness of any information/analysis and will be not responsible for any errors or omissions or for the results obtained from the use of such information/analysis.
- 8. All the contents for the publication have been culled from various authentic sources and Datanet reasonably believes such sources to be reliable, but does not make any representations, express or implied as to the accuracy or fitness of use of such information. The information or contents of the information/analysis do not constitute advice and should not be relied upon in making (or refraining from making) any decision. Any reliance placed upon the information provided by Datanet is the sole responsibility and strictly at the user's risk.
- 9. In no event will Datanet be liable for any damages (including, without limitation, damages for loss of business projects, or loss of profits) arising in contract, tort or otherwise from the use of or inability to use any of its contents, or from any action taken (or refrained from being taken) as a result of using the analysis or any of its contents. Datanet its directors, owners, editors, officials, employees, distributor and agents or any associate will not be liable for any errors in the information contained or any consequences arising from the use of the contents of the provided information/analysis.
- 10. If any provision of these terms and conditions is held invalid or illegal or unenforceable for any reason by any court of competent jurisdiction, such provision shall be severed and the remainder of provisions of the terms and conditions shall continue in full force and effect as if the Term of Use had been executed with the invalid, illegal or unenforceable provision eliminated.
- 11. If there are any discrepancies in the information provided, please bring it to attention of Datanet for suitable rectification measures.

Buy Online This Complete Book At

Datanet India eBooks Store

www.indiastatpublications.com

or go directly at

http://www.indiastatpublications.com/ Assembly_factbook/Gujarat/Rajkot/ Rajkot_East indiastatelections

