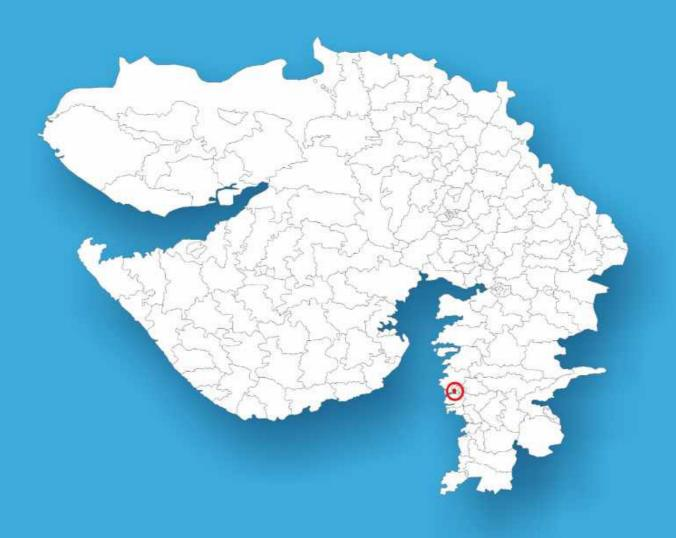


Gujarat

Assembly Factbook™

Surat West Assembly Constituency




Key Electoral Data of Surat West Assembly Constituency (Vidhan Sabha)



Gujarat Assembly Factbook™

Surat West Assembly Constituency



Surat West Vidhan Sabha

Editor & Director

Dr. R.K. Thukral

Research Editor

Dr. Shafeeq Rahman

Compiled, Researched and Published by

Datanet India Pvt. Ltd.

D-100, 1st Floor, Okhla Industrial Area, Phase-I, New Delhi- 110020.

Ph.: 91-11- 43580781-84

Email: support@indiastatpublications.com Website: www.indiastatelections.com

Online Book Store:

www.indiastatpublications.com

Report No.: AFB/GJ-167-0125

ISBN: 978-93-5822-973-8

First Edition: January, 2018

Eighth Updated Edition: January, 2025

Price: Rs. 11500/-

US\$ 310

© Datanet India Pvt. Ltd.

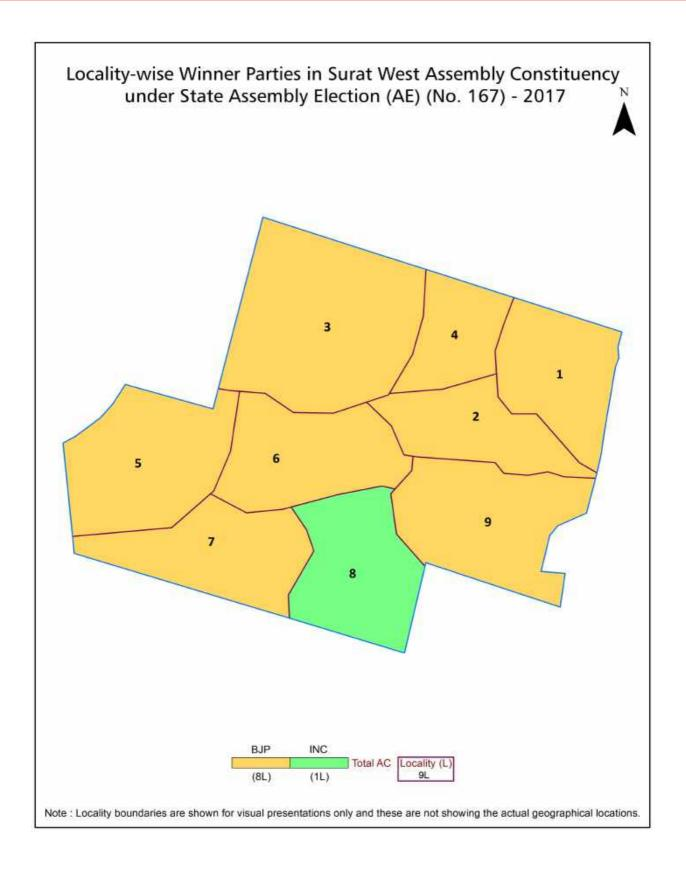
All rights reserved. No part of this book may be reproduced, stored in a retrieval system or transmitted in any form or by any means, mechanical photocopying, photographing, scanning, recording or otherwise without the prior written permission of the publisher. Please refer to Disclaimer at page no. 185 for the use of this publication.

Printed in India

Contents

No.	Particulars	Page No.
1	Introduction Assembly Constituency - (Vidhan Sabha) at a Glance Features of Assembly as per Delimitation Commission of India (2008)	1-2
2	Location and Political Maps Location Map Boundaries of Assembly Constituency - (Vidhan Sabha) in District Boundaries of Assembly Constituency under Parliamentary Constituency - (Lok Sabha) Locality-wise Winner Parties- 2024, 2022, 2019, 2017, 2014, 2012 and 2009	3-11
3	Administrative Setup (2011) District Sub-district Towns Villages Inhabited Villages Uninhabited Villages Village Panchayat Intermediate Panchayat	12
4	Demographics (2011) Population Households Rural/Urban Population Sex Ratio (Total & 0-6 Years) Religious Population Social Population Literacy Rate	13
5	Electoral Features Important Dates of Last Elections Held Electors by Gender Service Electors Voters Voters Turnout Polling Stations & Average Number of Electors per Polling Station Electors by Age Group Present Elected Representatives	14-19
6	Historical Summary Election Results Vote Share of Major Parties Winning Margin (Number & Percentage) Polarity of Parties Summary Result of Assembly Segment of Parliamentary Elections 2024, 2019, 2014, 2009, 2004 and 1999 Summary Result of Assembly Elections 2022, 2017, 2012, 2007, 2002, 1998, 1995, 1990, 1985, 1980, 1975, 1972, 1967 and 1962	20-42
7	Polling Station Level Election Results Name and Number of Polling Station 2024, 2022, 2019, 2017, 2014, 2012 and 2009 Polling Station-wise Electors, Voters & Voters Turnout 2024, 2022, 2019, 2017, 2014, 2012 and 2009 Polling Station wise Elections Results 2024, 2022, 2019, 2017, 2014, 2012 and 2009	43-180
8	Share of Assembly Constituency Share of Assembly Constituency - (Vidhan Sabha) in State, District and Parliamentary Constituency - (Lok Sabha)	181
9	Abbreviation & Sources	183-184
10	Disclaimer	185

Location & Political Map



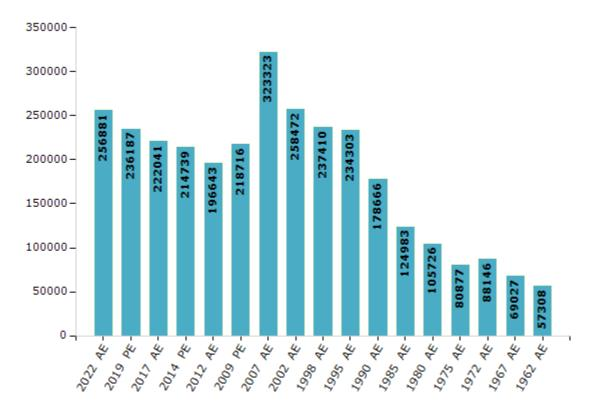
Electoral Features

Electors by Male & Female

Year	Male	Female	Others	Total
2022 AE	130734	126144	3	256881
2019 PE	120236	115949	2	236187
2017 AE	113337	108703	1	222041
2014 PE	109951	104788	0	214739
2012 AE	101021	95622	0	196643
2009 PE	114669	104047	-	218716
2007 AE	167625	155698	-	323323
2004 PE	-	-	-	-
2002 AE	133506	124966	-	258472
1999 PE	-	-	-	-

Year	Male	Female	Others	Total
1998 AE	123670	113740	-	237410
1995 AE	122008	112295	-	234303
1990 AE	93126	85540	-	178666
1985 AE	64122	60861	-	124983
1980 AE	54821	50905	-	105726
1975 AE	41653	39224	-	80877
1972 AE	45794	42352	-	88146
1967 AE	-	-	-	69027
1962 AE	-	-	-	57308

Number of Electors



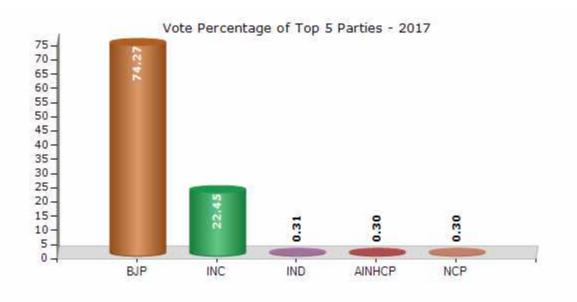
Note: AE: Assembly Election, PE: Assembly Segment of Parliamentary Election



Historical Summary Election Results

Summary Result of Assembly Election - 2017

Candidate Name	Party	Votes	Votes %
Purnesh Modi	ВЈР	111615	74.27
Patel Iqbal Daud	INC	33733	22.45
Rochani Sonal Chetanbhai	IND	461	0.31
Nilpeshkumar Jashvantbhai Patel	AINHCP	458	0.3
Paliwal Ravishankar Chunilal	NCP	451	0.3
Data Hurbanu Mosalim	BSP	419	0.28
Selod Mohamad Salim Yusuf Selod	IND	270	0.18
Lokare Prashant Jayavant	SHS	208	0.14
Shah Soeb Mustak	IND	185	0.12
Shaikh Alihedar Jilani	IND	122	0.08
Shah Farajanabibi	IND	117	0.08
Dilipkumar Natvarlal Parekh	IND	92	0.06
Barsing Sachin Suresh	BBC	89	0.06
Shah Alimunbi Mehbub	IND	71	0.05
	NOTA	1986	1.32



Polling Station Level Election Results

Number and Name of Polling Stations (PS) (2022)

Number of Polling Stations	Name of Polling Stations	Number of Polling Stations	Name of Polling Stations
1	Nagar Primary School No 170, Old Building,Room No 1, Halpativas, Jahangirpura, Surat	22	New Primaryschool No.165, Room No-1, New Shardanagar Society Morabhagal, Surat
2	Nagar Primary School No 170, Old Building, Room No 2, Halpativas, Jahangirpura, Surat	23	New Primaryschool No.165, Room No-2, New Shardanagar Society Morabhagal, Surat
3	Nagar Primary School No 170, New Building, Room No 1, Halpativas, Jahangirpura, Surat	24	New Primaryschool No.165, Room No-3, New Shardanagar Society Morabhagal, Surat
4	Nagar Primary School No 170, New Building, Room No 2, Halpativas, Jahangirpura, Surat	25	Pipardivala English Medium School, Hostel Building, Room No 1, Rander Road, Surat
5	Nagar Primary School No 170, Balvadi No 80, Halpativas, Jahangirpura, Surat	26	Smp Highschool, Room No-2, Rander, Surat
6	Shishukunj Vidhyavihar, Room No 1, Opp. Petrol Pump, Jahangirpura, Surat	27	Smp Highschool, Room No-4, Rander, Surat
7	New Primary School No.158-159, Room No - 1, Bhanki Stadium Rander, Surat	28	Pipardivala English Medium School, Hostel Building, Room No 2, Rander Road, Surat
8	New Primary School No.158-159, Room No 2, Bhanki Stadium Rander, Surat	29	Swaminarayan School, Room No-1, Near Gopinath Society, Jahagirabad, Surat
9	Old Primary School No 163, Old Room No 1, Ugat Gam, Jahangirpura, Surat	30	Swaminarayan School, Staff Room, Near Gopinath Society, Jahagirabad, Surat
10	Podar International, Room No 11, Dandi Dandi Road, Jahangirabad, Surat	31	Swaminarayan School, Room No- 7, Near Gopinath Society, Jahagirabad, Surat
11	Swaminarayan School, Room No 3, Near Gopinath Society, Jahagirabad, Surat	32	Swaminarayan School, Room No-2, Near Gopinath Society, Jahagirabad, Surat
12	Podar International, Room No- 12, Dandi Dandi Road, Jahangirabad, Surat	33	Swaminarayan School, Room No-4, Near Gopinath Society, Jahagirabad, Surat
13	New Primary School No 166, Room No 1, Beside Rajdarshan Raw-House, Jahangirabad, Surat	34	New Primary School No 166, Room No 3, Beside Rajdarshan Raw-House, Jahangirabad, Surat
14	New Primary School No 166, Room No 2, Beside Rajdarshan Raw-House, Jahangirabad, Surat	35	New Primary School No 166, Room No 4, Beside Rajdarshan Raw-House, Jahangirabad, Surat
15	Old Primary School No 163, Room No 4, Ugat Gam, Jahangirpura, Surat	36	New Primary School No 166, Room No 5, Beside Rajdarshan Raw-House, Jahangirabad, Surat
16	Swaminarayan School, Room No 5, Near Gopinath Society, Jahagirabad, Surat	37	Lokmanya Vidhyalay, Room No 1, Rander, Surat
17	Swaminarayan School, Room No 6, Near Gopinath Society, Jahagirabad, Surat	38	New Primary School No.158-159, Room No 3, Bhanki Stadium Rander, Surat
18	Podar International, Room No 13, Dandi Dandi Road, Jahangirabad, Surat	39	Lokmanya Vidhyalay, Room No 7, Rander, Surat
19	Podar International, Room No- 18, Dandi Dandi Road, Jahangirabad, Surat	40	Shishukunj Vidhyavihar, Room No 2, Opp. Petrol Pump, Jahangirpura, Surat
20	Podar International, Room No 19, Dandi Dandi Road, Jahangirabad, Surat	41	Shishukunj Vidhyavihar, Room No 3, Opp. Petrol Pump, Jahangirpura, Surat
21	Podar International, Room No- 20, Dandi Dandi Road, Jahangirabad, Surat	42	Shishukunj Vidhyavihar, Room No 4, Opp. Petrol Pump, Jahangirpura, Surat

Contd....



Polling Station Level Election Results

Polling Station-wise Votes Secured by Overall Top Five Parties in Surat West Assembly in Assembly Election (AE) under Surat Parliamentary Constituency in Gujarat (2022)

Number of Polling Station	Winner - Purnesh Modi (BJP)	Runner-up - Sanjay R. Shah (Patva) (INC)	3rd - Moxesh Ramesh Chandra Sanghavi (AAP)	4th - Vimal Raju Uttpure (BSP)	5th - Mohammed Zakir Nizamuddin Shaikh (SP)	NOTA	Other	Total Votes Secured
36	385	101	117	36	2	12	4	657
37	590	79	43	2	1	16	4	735
38	722	44	67	2	3	22	10	870
39	247	131	338	1	2	9	4	732
40	535	37	37	2	0	21	0	632
41	368	15	33	0	0	4	1	421
42	423	240	125	5	9	8	13	823
43	783	63	65	1	0	14	1	927
44	462	125	137	2	3	17	4	750
45	646	25	53	3	1	14	2	744
46	359	139	81	1	3	5	4	592
47	244	306	186	0	1	6	1	744
48	20	420	250	0	3	1	1	695
49	14	370	243	3	2	1	3	636
50	20	396	190	2	1	8	5	622
51	81	393	220	0	2	4	3	703
52	12	347	239	2	5	4	3	612
53	17	385	204	2	2	2	2	614
54	30	485	244	2	13	4	2	780
55	246	422	162	1	5	11	2	849
56	404	213	210	0	5	5	2	839
57	690	14	31	0	0	9	3	747
58	828	17	26	3	1	11	1	887
59	363	31	29	3	1	3	0	430
60	577	15	18	1	0	10	2	623
61	670	20	41	1	0	6	3	741
62	640	3	25	3	0	4	0	675
63	694	35	37	1	0	16	5	788
64	801	23	47	6	0	7	3	887
65	552	72	37	0	3	7	3	674
66	565	21	56	1	0	6	5	654
67	434	11	31	1	0	8	0	485
68	404	17	30	0	1	8	0	460
69	92	353	258	0	6	6	3	718
70	138	355	185	1	5	3	6	693

Contd....



Polling Station Level Election Results

Winner, Runner-up and 3rd Party Position & Winning Margin According to Polling Stations in Surat West Assembly Segment in Parliament Election (PE) under Surat Parliamentary Constituency in Gujarat (2019)

72 BJP 571 (91.8) INC 43 (6.91) 528 (84.89) CPI 2 (0.32) 6 (0.73) 73 BJP 709 (90.43) INC 62 (7.91) 647 (82.52) CPI 1 (0.13) 12 (1.74) 74 BJP 824 (89.08) INC 84 (9.08) 740 (80) CPI 2 (0.22) 15 (1.75) 75 BJP 799 (90.59) INC 66 (7.48) 733 (83.11) CPI 2 (0.23) 15 (7.75) 76 BJP 864 (91.33) INC 67 (7.08) 797 (84.25) CPI 5 (0.53) 10 (1.77) 77 BJP 738 (91.34) INC 55 (6.81) 683 (84.53) IND (MND) 2 (0.25) 13 (1.78) 78 BJP 527 (91.33) INC 36 (6.24) 491 (85.09) IND (SSA) 2 (0.35) 12 (2.20) 79 BJP 876 (93.09) INC 54 (5.74) 822 (87.35) CPI 1 (0.11) 10 (1.11) 10 (1.11) 10 (1.11) 10 (1.11) 10 (1.11) 10 (1.1	Polling Station Number	Winner Party	Winner Votes (%)		Runner- up Votes (%)	Winning Margin Votes (%)	Third Party	Third Party Votes (%)	Other Votes (%)
Top	71	ВЈР	653 (89.57)	INC	61 (8.37)	592 (81.2)	CPI	3 (0.41)	12 (1.65)
74 BJP 824 (89.08) INC 84 (9.08) 740 (80) CPI 2 (0.22) 15 (1.25) 75 BJP 799 (90.59) INC 66 (7.48) 733 (83.11) CPI 2 (0.23) 15 (3.25) 76 BJP 864 (91.33) INC 67 (7.08) 797 (84.25) CPI 5 (0.53) 10 (1.77) 77 BJP 738 (91.34) INC 55 (6.81) 683 (84.53) IND (MND) 2 (0.25) 13 (1.78) 78 BJP 876 (93.09) INC 36 (6.24) 491 (85.09) IND (SSA) 2 (0.35) 12 (2.20) 80 BJP 876 (93.09) INC 54 (5.74) 822 (87.35) CPI 1 (0.11) 10 (1.11) 81 BJP 807 (91.19) INC 57 (6.44) 750 (84.75) CPI 4 (0.45) 17 (1.80) 81 BJP 828 (90.52) INC 66 (6.8) 812 (87.35) CPI 4 (0.41) 22 (2.20) 83 BJP 878 (99.52) INC 66 (72	ВЈР	571 (91.8)	INC	43 (6.91)	528 (84.89)	CPI	2 (0.32)	6 (0.96)
75 BJP 799 (90.59) INC 66 (7.48) 733 (83.11) CPI 2 (0.23) 1.5 (7.6 BJP 864 (91.33) INC 67 (7.08) 797 (84.25) CPI 5 (0.53) 10 (1.77 BJP 738 (91.34) INC 55 (6.81) 683 (84.53) IND (MND) 2 (0.25) 13 (1.78 BJP 738 (91.34) INC 36 (6.24) 491 (85.09) IND (SSA) 2 (0.35) 12 (2.79 BJP 876 (93.09) INC 54 (5.74) 822 (87.35) CPI 1 (0.11) 10 (1.80 BJP 807 (91.19) INC 57 (6.44) 750 (84.75) CPI 4 (0.45) 17 (1.81 BJP 825 (95.16) INC 32 (3.69) 793 (91.47) CPI 5 (0.58) 5 (0.83 BJP 878 (90.52) INC 66 (6.8) 812 (83.72) CPI 4 (0.44) 22 (2.83 BJP 878 (90.52) INC 66 (6.8) 812 (83.72) CPI 4 (0.41) 22 (2.88 BJP 878 (90.52) INC 63 (7.26) 728 (83.87) IND (MND) 3 (0.42) 19 (2.88 BJP 791 (91.13) INC 70 (9.79) 553 (77.34) IND (MND) 1 (0.12) 13 (3.85 BJP 821 (90.72) INC 61 (6.74) 760 (83.98) CPI 2 (0.22) 21 (2.87 BJP 856 (90.87) INC 57 (6.05) 799 (84.82) CPI 3 (0.32) 26 (2.87 BJP 878 (92.12) INC 57 (6.05) 799 (84.82) CPI 3 (0.32) 26 (2.88 BJP 733 (92.12) INC 52 (6.12) 731 (86) CPI 4 (0.47) 11 (1.89 BJP 733 (92.12) INC 52 (6.12) 731 (86) CPI 4 (0.47) 11 (1.89 BJP 733 (92.12) INC 52 (6.12) 731 (86) CPI 3 (0.33) 4 (0.47) 11 (1.99 BJP 733 (94.77) INC 34 (4.34) 709 (90.43) CPI 3 (0.38) 4 (0.47) 11 (1.99 BJP 757 (93.92) INC 40 (4.96) 717 (88.96) IND (SSA) 2 (0.19) 14 (1.99 BJP 773 (96.87) INC 53 (5.15) 908 (88.15) IND (SSA) 2 (0.19) 14 (1.99 BJP 775 (93.92) INC 40 (4.96) 717 (88.96) IND (SSA) 2 (0.19) 14 (1.99 BJP 775 (93.92) INC 40 (4.96) 717 (88.96) IND (SSA) 1 (0.12) 8 (0.99 BJP 777 (93.92) INC 40 (4.96) 717 (88.96) IND (SSA) 1 (0.12) 8 (0.99 BJP 777 (93.92) INC 40 (4.96) 717 (88.96) IND (SSA) 1 (0.12) 8 (0.99 BJP 777 (93.92) INC 40 (4.96) 717 (88.96) IND (SSA) 1 (0.12) 8 (0.99 BJP 777 (93.92) INC 40 (4.96) 717 (88.96) IND (SSA) 1 (0.12) 8 (0.99 BJP 777 (93.92) INC 40 (4.96) 717 (88.96) IND (SSA) 1 (0.12) 8 (0.99 BJP 777 (93.92) INC 40 (4.96) 717 (88.96) IND (SSA) 1 (0.12) 8 (0.99 BJP 777 (93.92) INC 40 (4.96) 717 (88.96) IND (SSA) 1 (0.12) 8 (0.99 BJP 777 (93.92) INC 40 (4.96) 717 (88.96) IND (SSA) 1 (0.12) 8 (0.99 BJP 777 (93.92) INC 40 (4.96)	73	ВЈР	709 (90.43)	INC	62 (7.91)	647 (82.52)	CPI	1 (0.13)	12 (1.53)
76 BJP 864 (91.33) INC 67 (7.08) 797 (84.25) CPI 5 (0.53) 10 (1.77) 77 BJP 738 (91.34) INC 55 (6.81) 683 (84.53) IND (MND) 2 (0.25) 13 (1.78) 78 BJP 527 (91.33) INC 36 (6.24) 491 (85.09) IND (SSA) 2 (0.35) 12 (2.79) 79 BJP 876 (93.09) INC 54 (5.74) 822 (87.35) CPI 1 (0.11) 10 (1.80) 80 BJP 807 (91.19) INC 57 (6.44) 750 (84.75) CPI 4 (0.45) 17 (1.80) 81 BJP 825 (95.16) INC 32 (3.69) 793 (91.47) CPI 5 (0.58) 5 (0.88) 82 BJP 825 (95.16) INC 66 (6.8) 812 (83.72) CPI 4 (0.41) 22 (2.28) 83 BJP 623 (87.13) INC 70 (9.79) 553 (77.34) IND (MND) 3 (0.42) 19 (2.22) 84 BJP 791 (91.13) INC	74	ВЈР	824 (89.08)	INC	84 (9.08)	740 (80)	CPI	2 (0.22)	15 (1.62)
77 BJP 738 (91.34) INC 55 (6.81) 683 (84.53) IND (MND) 2 (0.25) 13 (1.78) 78 BJP 527 (91.33) INC 36 (6.24) 491 (85.09) IND (SSA) 2 (0.35) 12 (2.79) 79 BJP 876 (93.09) INC 54 (5.74) 822 (87.35) CPI 1 (0.11) 10 (1.80) 80 BJP 807 (91.19) INC 57 (6.44) 750 (84.75) CPI 4 (0.45) 17 (1.80) 81 BJP 825 (95.16) INC 32 (3.69) 793 (91.47) CPI 5 (0.58) 5 (0.88) 82 BJP 878 (90.52) INC 66 (6.8) 812 (83.72) CPI 4 (0.41) 22 (2.22) 83 BJP 623 (87.13) INC 70 (9.79) 553 (77.34) IND (MND) 3 (0.42) 19 (2.22) 84 BJP 791 (91.13) INC 63 (7.26) 728 (83.87) IND (MND) 1 (0.12) 11 (1.12) 85 BJP 791 (93.67) INC	75	ВЈР	799 (90.59)	INC	66 (7.48)	733 (83.11)	CPI	2 (0.23)	15 (1.7)
78 BJP 527 (91.33) INC 36 (6.24) 491 (85.09) IND (SSA) 2 (0.35) 12 (2.79) 79 BJP 876 (93.09) INC 54 (5.74) 822 (87.35) CPI 1 (0.11) 10 (1.80) 80 BJP 807 (91.19) INC 57 (6.44) 750 (84.75) CPI 4 (0.45) 17 (1.81) 81 BJP 825 (95.16) INC 32 (3.69) 793 (91.47) CPI 5 (0.58) 5 (0.88) 82 BJP 878 (90.52) INC 66 (6.8) 812 (83.72) CPI 4 (0.41) 22 (2.28) 83 BJP 623 (87.13) INC 70 (9.79) 553 (77.34) IND (MND) 3 (0.42) 19 (2.83) 84 BJP 791 (91.13) INC 63 (7.26) 728 (83.87) IND (MND) 1 (0.12) 11 (1.20) 85 BJP 799 (93.67) INC 42 (4.92) 757 (88.75) CPI 1 (0.12) 11 (1.20) 86 BJP 821 (90.72) INC	76	ВЈР	864 (91.33)	INC	67 (7.08)	797 (84.25)	CPI	5 (0.53)	10 (1.06)
79 BJP 876 (93.09) INC 54 (5.74) 822 (87.35) CPI 1 (0.11) 10 (1.80) 80 BJP 807 (91.19) INC 57 (6.44) 750 (84.75) CPI 4 (0.45) 17 (1.81) 81 BJP 825 (95.16) INC 32 (3.69) 793 (91.47) CPI 5 (0.58) 5 (0.82) 82 BJP 878 (90.52) INC 66 (6.8) 812 (83.72) CPI 4 (0.41) 22 (2.83) 83 BJP 623 (87.13) INC 70 (9.79) 553 (77.34) IND (MND) 3 (0.42) 19 (2.84) 84 BJP 791 (91.13) INC 63 (7.26) 728 (83.87) IND (MND) 1 (0.12) 13 (3.32) 85 BJP 799 (93.67) INC 42 (4.92) 757 (88.75) CPI 1 (0.12) 11 (1.86) 86 BJP 821 (90.72) INC 61 (6.74) 760 (83.98) CPI 2 (0.22) 21 (2.82) 87 BJP 856 (90.87) INC 57	77	ВЈР	738 (91.34)	INC	55 (6.81)	683 (84.53)	IND (MND)	2 (0.25)	13 (1.61)
BJP 807 (91.19) INC 57 (6.44) 750 (84.75) CPI 4 (0.45) 17 (1.81) BJP 825 (95.16) INC 32 (3.69) 793 (91.47) CPI 5 (0.58) 5 (0.82) BJP 878 (90.52) INC 66 (6.8) 812 (83.72) CPI 4 (0.41) 22 (2.83) BJP 623 (87.13) INC 70 (9.79) 553 (77.34) IND (MND) 3 (0.42) 19 (2.84) BJP 791 (91.13) INC 63 (7.26) 728 (83.87) IND (MND) 1 (0.12) 13 (3.85) BJP 799 (93.67) INC 42 (4.92) 757 (88.75) CPI 1 (0.12) 11 (1.86) BJP 821 (90.72) INC 61 (6.74) 760 (83.98) CPI 2 (0.22) 21 (2.87) BJP 856 (90.87) INC 57 (6.05) 799 (84.82) CPI 3 (0.32) 26 (2.88) BJP 773 (96.87) INC 52 (6.12) 731 (86) CPI 4 (0.47) 11 (1.89) BJP 773 (96.87) INC 15 (1.88) 758 (94.99) SANVP 1 (0.13) 9 (1.89) BJP 773 (96.87) INC 53 (5.15) 908 (88.15) IND (SSA) 2 (0.19) 14 (1.92) INC 53 (5.15) 908 (88.15) IND (SSA) 2 (0.19) 14 (1.92) INC 54 (4.94) T77 (88.96) INC 435 (63.23) BJP 247 (35.9) 188 (27.33) CPI 4 (0.58) 2 (0.94) BJP 777 (93.16) INC 8 (4.21) 169 (88.95) CPI 1 (0.53) 4 (2.95) INC 486 (90.17) BJP 43 (7.98) 443 (82.19) CPI 5 (0.68) 5 (0.97) INC 778 (92.62) BJP 44 (5.24) 734 (87.38) CPI 5 (0.68) 5 (0.97) INC 778 (92.62) BJP 44 (5.24) 734 (87.38) CPI 8 (0.95) 10 (1.98) INC 667 (94.88) BJP 27 (3.84) 640 (91.04) CPI 2 (0.28) 7	78	ВЈР	527 (91.33)	INC	36 (6.24)	491 (85.09)	IND (SSA)	2 (0.35)	12 (2.08)
81 BJP 825 (95.16) INC 32 (3.69) 793 (91.47) CPI 5 (0.58) 5 (0.58) 82 BJP 878 (90.52) INC 66 (6.8) 812 (83.72) CPI 4 (0.41) 22 (2.83) 83 BJP 623 (87.13) INC 70 (9.79) 553 (77.34) IND (MND) 3 (0.42) 19 (2.84) 84 BJP 791 (91.13) INC 63 (7.26) 728 (83.87) IND (MND) 1 (0.12) 13 (3.24) 85 BJP 799 (93.67) INC 42 (4.92) 757 (88.75) CPI 1 (0.12) 11 (1.86) 86 BJP 821 (90.72) INC 61 (6.74) 760 (83.98) CPI 2 (0.22) 21 (2.86) 87 BJP 856 (90.87) INC 57 (6.05) 799 (84.82) CPI 3 (0.32) 26 (2.28) 88 BJP 783 (92.12) INC 52 (6.12) 731 (86) CPI 4 (0.47) 11 (1.89) 89 BJP 773 (96.87) INC 15 (1.88) 758 (94.99) SANVP 1 (0.13) 9 (1.24) 90	79	ВЈР	876 (93.09)	INC	54 (5.74)	822 (87.35)	CPI	1 (0.11)	10 (1.06)
82 BJP 878 (90.52) INC 66 (6.8) 812 (83.72) CPI 4 (0.41) 22 (2.83) 83 BJP 623 (87.13) INC 70 (9.79) 553 (77.34) IND (MND) 3 (0.42) 19 (2.84) 84 BJP 791 (91.13) INC 63 (7.26) 728 (83.87) IND (MND) 1 (0.12) 11 (1.12) 85 BJP 799 (93.67) INC 42 (4.92) 757 (88.75) CPI 1 (0.12) 11 (1.12) 86 BJP 821 (90.72) INC 61 (6.74) 760 (83.98) CPI 2 (0.22) 21 (2.22) 87 BJP 856 (90.87) INC 57 (6.05) 799 (84.82) CPI 3 (0.32) 26 (2.88) 88 BJP 783 (92.12) INC 52 (6.12) 731 (86) CPI 4 (0.47) 11 (1.12) 89 BJP 773 (96.87) INC 15 (1.88) 758 (94.99) SANVP 1 (0.13) 9 (1.22) 90 BJP 743 (94.77) INC 34	80	ВЈР	807 (91.19)	INC	57 (6.44)	750 (84.75)	CPI	4 (0.45)	17 (1.92)
83 BJP 623 (87.13) INC 70 (9.79) 553 (77.34) IND (MND) 3 (0.42) 19 (2.84) 84 BJP 791 (91.13) INC 63 (7.26) 728 (83.87) IND (MND) 1 (0.12) 13 (3.85) 85 BJP 799 (93.67) INC 42 (4.92) 757 (88.75) CPI 1 (0.12) 11 (1.86) 86 BJP 821 (90.72) INC 61 (6.74) 760 (83.98) CPI 2 (0.22) 21 (2.82) 87 BJP 856 (90.87) INC 57 (6.05) 799 (84.82) CPI 3 (0.32) 26 (2.88) 88 BJP 783 (92.12) INC 52 (6.12) 731 (86) CPI 4 (0.47) 11 (1.89) 89 BJP 773 (96.87) INC 15 (1.88) 758 (94.99) SANVP 1 (0.13) 9 (1.93) 90 BJP 743 (94.77) INC 34 (4.34) 709 (90.43) CPI 3 (0.38) 4 (0.54) 91 BJP 96 (93.3) INC 53 (5	81	ВЈР	825 (95.16)	INC	32 (3.69)	793 (91.47)	CPI	5 (0.58)	5 (0.58)
84 BJP 791 (91.13) INC 63 (7.26) 728 (83.87) IND (MND) 1 (0.12) 13 (3.88) 85 BJP 799 (93.67) INC 42 (4.92) 757 (88.75) CPI 1 (0.12) 11 (1.88) 86 BJP 821 (90.72) INC 61 (6.74) 760 (83.98) CPI 2 (0.22) 21 (2.22) 87 BJP 856 (90.87) INC 57 (6.05) 799 (84.82) CPI 3 (0.32) 26 (2.22) 88 BJP 783 (92.12) INC 52 (6.12) 731 (86) CPI 4 (0.47) 11 (1.89) 89 BJP 773 (96.87) INC 15 (1.88) 758 (94.99) SANVP 1 (0.13) 9 (1.93) 90 BJP 743 (94.77) INC 34 (4.34) 709 (90.43) CPI 3 (0.38) 4 (0.47) 91 BJP 961 (93.3) INC 53 (5.15) 908 (88.15) IND (SSA) 2 (0.19) 14 (1.10) 92 INC 435 (63.23) BJP 247	82	ВЈР	878 (90.52)	INC	66 (6.8)	812 (83.72)	CPI	4 (0.41)	22 (2.27)
85 BJP 799 (93.67) INC 42 (4.92) 757 (88.75) CPI 1 (0.12) 11 (1. 86 BJP 821 (90.72) INC 61 (6.74) 760 (83.98) CPI 2 (0.22) 21 (2. 87 BJP 856 (90.87) INC 57 (6.05) 799 (84.82) CPI 3 (0.32) 26 (2. 88 BJP 783 (92.12) INC 52 (6.12) 731 (86) CPI 4 (0.47) 11 (1. 89 BJP 773 (96.87) INC 15 (1.88) 758 (94.99) SANVP 1 (0.13) 9 (1. 90 BJP 743 (94.77) INC 34 (4.34) 709 (90.43) CPI 3 (0.38) 4 (0. 91 BJP 961 (93.3) INC 53 (5.15) 908 (88.15) IND (SSA) 2 (0.19) 14 (1. 92 INC 435 (63.23) BJP 247 (35.9) 188 (27.33) CPI 4 (0.58) 2 (0. 93 BJP 757 (93.92) INC 40 (4.96) 717 (88	83	ВЈР	623 (87.13)	INC	70 (9.79)	553 (77.34)	IND (MND)	3 (0.42)	19 (2.66)
86 BJP 821 (90.72) INC 61 (6.74) 760 (83.98) CPI 2 (0.22) 21 (2.86) 87 BJP 856 (90.87) INC 57 (6.05) 799 (84.82) CPI 3 (0.32) 26 (2.86) 88 BJP 783 (92.12) INC 52 (6.12) 731 (86) CPI 4 (0.47) 11 (1.89) 89 BJP 773 (96.87) INC 15 (1.88) 758 (94.99) SANVP 1 (0.13) 9 (1.90) 90 BJP 743 (94.77) INC 34 (4.34) 709 (90.43) CPI 3 (0.38) 4 (0.90) 91 BJP 961 (93.3) INC 53 (5.15) 908 (88.15) IND (SSA) 2 (0.19) 14 (1.90) 92 INC 435 (63.23) BJP 247 (35.9) 188 (27.33) CPI 4 (0.58) 2 (0.90) 93 BJP 757 (93.92) INC 40 (4.96) 717 (88.96) IND (SSA) 1 (0.12) 8 (0.90) 94 BJP 177 (93.16) INC 8 (4.21) 169 (88.95) CPI 1 (0.53) 4 (2.96) 95	84	ВЈР	791 (91.13)	INC	63 (7.26)	728 (83.87)	IND (MND)	1 (0.12)	13 (1.5)
87 BJP 856 (90.87) INC 57 (6.05) 799 (84.82) CPI 3 (0.32) 26 (2.88) 88 BJP 783 (92.12) INC 52 (6.12) 731 (86) CPI 4 (0.47) 11 (1.89) 89 BJP 773 (96.87) INC 15 (1.88) 758 (94.99) SANVP 1 (0.13) 9 (1.90) 90 BJP 743 (94.77) INC 34 (4.34) 709 (90.43) CPI 3 (0.38) 4 (0.90) 91 BJP 961 (93.3) INC 53 (5.15) 908 (88.15) IND (SSA) 2 (0.19) 14 (1.90) 92 INC 435 (63.23) BJP 247 (35.9) 188 (27.33) CPI 4 (0.58) 2 (0.90) 93 BJP 757 (93.92) INC 40 (4.96) 717 (88.96) IND (SSA) 1 (0.12) 8 (0.90) 94 BJP 177 (93.16) INC 8 (4.21) 169 (88.95) CPI 1 (0.53) 4 (2.96) 95 INC 486 (90.17) BJP 43 (7.98) 443 (82.19) CPI 4 (0.74) 6 (1.96) 96	85	ВЈР	799 (93.67)	INC	42 (4.92)	757 (88.75)	CPI	1 (0.12)	11 (1.29)
88 BJP 783 (92.12) INC 52 (6.12) 731 (86) CPI 4 (0.47) 11 (1.89) 89 BJP 773 (96.87) INC 15 (1.88) 758 (94.99) SANVP 1 (0.13) 9 (1.90) 90 BJP 743 (94.77) INC 34 (4.34) 709 (90.43) CPI 3 (0.38) 4 (0.90) 91 BJP 961 (93.3) INC 53 (5.15) 908 (88.15) IND (SSA) 2 (0.19) 14 (1.90) 92 INC 435 (63.23) BJP 247 (35.9) 188 (27.33) CPI 4 (0.58) 2 (0.19) 93 BJP 757 (93.92) INC 40 (4.96) 717 (88.96) IND (SSA) 1 (0.12) 8 (0.90) 94 BJP 177 (93.16) INC 8 (4.21) 169 (88.95) CPI 1 (0.53) 4 (2.96) 95 INC 486 (90.17) BJP 43 (7.98) 443 (82.19) CPI 4 (0.74) 6 (1.96) 96 INC 703 (95.78) BJP 21 (2.86) 682 (92.92) CPI 5 (0.68) 5 (0.68) 97	86	ВЈР	821 (90.72)	INC	61 (6.74)	760 (83.98)	CPI	2 (0.22)	21 (2.32)
89 BJP 773 (96.87) INC 15 (1.88) 758 (94.99) SANVP 1 (0.13) 9 (1.90) 90 BJP 743 (94.77) INC 34 (4.34) 709 (90.43) CPI 3 (0.38) 4 (0.90) 91 BJP 961 (93.3) INC 53 (5.15) 908 (88.15) IND (SSA) 2 (0.19) 14 (1.90) 92 INC 435 (63.23) BJP 247 (35.9) 188 (27.33) CPI 4 (0.58) 2 (0.90) 93 BJP 757 (93.92) INC 40 (4.96) 717 (88.96) IND (SSA) 1 (0.12) 8 (0.90) 94 BJP 177 (93.16) INC 8 (4.21) 169 (88.95) CPI 1 (0.53) 4 (2.90) 95 INC 486 (90.17) BJP 43 (7.98) 443 (82.19) CPI 4 (0.74) 6 (1.90) 96 INC 703 (95.78) BJP 21 (2.86) 682 (92.92) CPI 5 (0.68) 5 (0.68) 97 INC 778 (92.62) BJP 44 (5.24) 734 (87.38) CPI 8 (0.95) 10 (1.90) 98	87	ВЈР	856 (90.87)	INC	57 (6.05)	799 (84.82)	CPI	3 (0.32)	26 (2.76)
90 BJP 743 (94.77) INC 34 (4.34) 709 (90.43) CPI 3 (0.38) 4 (0.90) 91 BJP 961 (93.3) INC 53 (5.15) 908 (88.15) IND (SSA) 2 (0.19) 14 (1.90) 92 INC 435 (63.23) BJP 247 (35.9) 188 (27.33) CPI 4 (0.58) 2 (0.90) 93 BJP 757 (93.92) INC 40 (4.96) 717 (88.96) IND (SSA) 1 (0.12) 8 (0.90) 94 BJP 177 (93.16) INC 8 (4.21) 169 (88.95) CPI 1 (0.53) 4 (2.96) 95 INC 486 (90.17) BJP 43 (7.98) 443 (82.19) CPI 4 (0.74) 6 (1.96) 96 INC 703 (95.78) BJP 21 (2.86) 682 (92.92) CPI 5 (0.68) 5 (0.68) 97 INC 778 (92.62) BJP 44 (5.24) 734 (87.38) CPI 8 (0.95) 10 (1.96) 98 INC 667 (94.88) BJP 27 (3.84) 640 (91.04) CPI 2 (0.28) 7 99 IN	88	ВЈР	783 (92.12)	INC	52 (6.12)	731 (86)	CPI	4 (0.47)	11 (1.29)
91 BJP 961 (93.3) INC 53 (5.15) 908 (88.15) IND (SSA) 2 (0.19) 14 (1.19) 92 INC 435 (63.23) BJP 247 (35.9) 188 (27.33) CPI 4 (0.58) 2 (0.19) 93 BJP 757 (93.92) INC 40 (4.96) 717 (88.96) IND (SSA) 1 (0.12) 8 (0.19) 94 BJP 177 (93.16) INC 8 (4.21) 169 (88.95) CPI 1 (0.53) 4 (2.19) 95 INC 486 (90.17) BJP 43 (7.98) 443 (82.19) CPI 4 (0.74) 6 (1.19) 96 INC 703 (95.78) BJP 21 (2.86) 682 (92.92) CPI 5 (0.68) 5 (0.19) 97 INC 778 (92.62) BJP 44 (5.24) 734 (87.38) CPI 8 (0.95) 10 (1.19) 98 INC 667 (94.88) BJP 27 (3.84) 640 (91.04) CPI 2 (0.28) 7 99 INC 629 (74.53) BJP 202 (23.93) 427 (50.6) CPI 5 (0.59) 8 (0.19)	89	ВЈР	773 (96.87)	INC	15 (1.88)	758 (94.99)	SANVP	1 (0.13)	9 (1.13)
92 INC 435 (63.23) BJP 247 (35.9) 188 (27.33) CPI 4 (0.58) 2 (0.93 BJP 757 (93.92) INC 40 (4.96) 717 (88.96) IND (SSA) 1 (0.12) 8 (0.95 INC 486 (90.17) BJP 43 (7.98) 443 (82.19) CPI 1 (0.53) 4 (2.95 INC 703 (95.78) BJP 21 (2.86) 682 (92.92) CPI 5 (0.68) 5 (0.97 INC 778 (92.62) BJP 44 (5.24) 734 (87.38) CPI 8 (0.95) 10 (1.98 INC 667 (94.88) BJP 27 (3.84) 640 (91.04) CPI 2 (0.28) 7 INC 629 (74.53) BJP 202 (23.93) 427 (50.6) CPI 5 (0.59) 8 (0.95)	90	ВЈР	743 (94.77)	INC	34 (4.34)	709 (90.43)	CPI	3 (0.38)	4 (0.51)
93 BJP 757 (93.92) INC 40 (4.96) 717 (88.96) IND (SSA) 1 (0.12) 8 (0.12) 94 BJP 177 (93.16) INC 8 (4.21) 169 (88.95) CPI 1 (0.53) 4 (2.12) 105 INC 486 (90.17) BJP 43 (7.98) 443 (82.19) CPI 4 (0.74) 6 (1.12) 96 INC 703 (95.78) BJP 21 (2.86) 682 (92.92) CPI 5 (0.68) 5 (0.12) 100 INC 778 (92.62) BJP 44 (5.24) 734 (87.38) CPI 8 (0.95) 10 (1.12) 100 INC 667 (94.88) BJP 27 (3.84) 640 (91.04) CPI 2 (0.28) 7 (99.92) INC 629 (74.53) BJP 202 (23.93) 427 (50.6) CPI 5 (0.59) 8 (0.12) 100 INC 1100	91	ВЈР	961 (93.3)	INC	53 (5.15)	908 (88.15)	IND (SSA)	2 (0.19)	14 (1.36)
94 BJP 177 (93.16) INC 8 (4.21) 169 (88.95) CPI 1 (0.53) 4 (2.95) INC 486 (90.17) BJP 43 (7.98) 443 (82.19) CPI 4 (0.74) 6 (1.96) INC 703 (95.78) BJP 21 (2.86) 682 (92.92) CPI 5 (0.68) 5 (0.97) INC 778 (92.62) BJP 44 (5.24) 734 (87.38) CPI 8 (0.95) 10 (1.98) INC 667 (94.88) BJP 27 (3.84) 640 (91.04) CPI 2 (0.28) 7 INC 629 (74.53) BJP 202 (23.93) 427 (50.6) CPI 5 (0.59) 8 (0.95)	92	INC	435 (63.23)	ВЈР	247 (35.9)	188 (27.33)	CPI	4 (0.58)	2 (0.29)
95 INC 486 (90.17) BJP 43 (7.98) 443 (82.19) CPI 4 (0.74) 6 (1.96 INC 703 (95.78) BJP 21 (2.86) 682 (92.92) CPI 5 (0.68) 5 (0.97 INC 778 (92.62) BJP 44 (5.24) 734 (87.38) CPI 8 (0.95) 10 (1.98 INC 667 (94.88) BJP 27 (3.84) 640 (91.04) CPI 2 (0.28) 7 INC 629 (74.53) BJP 202 (23.93) 427 (50.6) CPI 5 (0.59) 8 (0.95)	93	ВЈР	757 (93.92)	INC	40 (4.96)	717 (88.96)	IND (SSA)	1 (0.12)	8 (0.99)
96 INC 703 (95.78) BJP 21 (2.86) 682 (92.92) CPI 5 (0.68) 5 (0.68) 97 INC 778 (92.62) BJP 44 (5.24) 734 (87.38) CPI 8 (0.95) 10 (1. 98 INC 667 (94.88) BJP 27 (3.84) 640 (91.04) CPI 2 (0.28) 7 99 INC 629 (74.53) BJP 202 (23.93) 427 (50.6) CPI 5 (0.59) 8 (0.	94	ВЈР	177 (93.16)	INC	8 (4.21)	169 (88.95)	CPI	1 (0.53)	4 (2.11)
97 INC 778 (92.62) BJP 44 (5.24) 734 (87.38) CPI 8 (0.95) 10 (1.98 INC 667 (94.88) BJP 27 (3.84) 640 (91.04) CPI 2 (0.28) 7 99 INC 629 (74.53) BJP 202 (23.93) 427 (50.6) CPI 5 (0.59) 8 (0.95)	95	INC	486 (90.17)	ВЈР	43 (7.98)	443 (82.19)	CPI	4 (0.74)	6 (1.11)
98 INC 667 (94.88) BJP 27 (3.84) 640 (91.04) CPI 2 (0.28) 7 99 INC 629 (74.53) BJP 202 (23.93) 427 (50.6) CPI 5 (0.59) 8 (0.	96	INC	703 (95.78)	ВЈР	21 (2.86)	682 (92.92)	CPI	5 (0.68)	5 (0.68)
99 INC 629 (74.53) BJP 202 (23.93) 427 (50.6) CPI 5 (0.59) 8 (0.	97	INC	778 (92.62)	ВЈР	44 (5.24)	734 (87.38)	CPI	8 (0.95)	10 (1.19)
	98	INC	667 (94.88)	ВЈР	27 (3.84)	640 (91.04)	CPI	2 (0.28)	7 (1)
100 BJP 506 (64.13) INC 264 (33.46) 242 (30.67) CPI 5 (0.63) 14 (1.	99	INC	629 (74.53)	ВЈР	202 (23.93)	427 (50.6)	CPI	5 (0.59)	8 (0.95)
	100	ВЈР	506 (64.13)	INC	264 (33.46)	242 (30.67)	CPI	5 (0.63)	14 (1.77)
101 INC 310 (52.45) BJP 269 (45.52) 41 (6.93) CPI 2 (0.34) 10 (1.	101	INC	310 (52.45)	ВЈР	269 (45.52)	41 (6.93)	CPI	2 (0.34)	10 (1.69)
102 BJP 822 (84.92) INC 112 (11.57) 710 (73.35) SANVP 4 (0.41) 30 (3	102	ВЈР	822 (84.92)	INC	112 (11.57)	710 (73.35)	SANVP	4 (0.41)	30 (3.1)
103 INC 744 (94.18) BJP 32 (4.05) 712 (90.13) CPI 7 (0.89) 7 (0.	103	INC	744 (94.18)	ВЈР	32 (4.05)	712 (90.13)	CPI	7 (0.89)	7 (0.89)
104 INC 798 (95.57) BJP 27 (3.23) 771 (92.34) CPI 2 (0.24) 8 (0.	104	INC	798 (95.57)	ВЈР	27 (3.23)	771 (92.34)	CPI	2 (0.24)	8 (0.96)
105 BJP 383 (53.72) INC 309 (43.34) 74 (10.38) CPI 9 (1.26) 12 (1.	105	ВЈР	383 (53.72)	INC	309 (43.34)	74 (10.38)	CPI	9 (1.26)	12 (1.68)

Contd....



DISCLAIMER

The Terms of Use and Disclaimer of Datanet India Private Limited (hereinafter referred to as "Datanet") for use of this analysis report of **Surat West Assembly Constituency (Surat West Vidhan Sabha)**:-

- 1. **Assembly Factbook™** is a Registered Trade Mark owned by Datanet.
- 2. All the maps are sketched and graphical representation only and have not been drawn to the scale and also not to represent the actual geographical area or boundary of the unit.
- 3. The data for the aforesaid analysis is based on authentic sources and has been culled from the various publications of Census, CSO and NSSO for district and block level data, various central and state government departments, Central & State Elections Commissions and the concerned Returning Officers' releases, Electoral Rolls, Election results and allied publications, internal assessment, surveys, estimates and analysis. Therefore, certain adjustment of data at micro level may have been done to arrive closer to the macro data.
- 4. Data have been provided on an "As Is" and "As AVAILABLE" basis
- 5. The colours shown in the maps or diagram and charts of a particular party, alliance or AC are indicative and do not represent them.
- 6. This publication which includes maps, sheets, graphs and data would be the property under copyright of Datanet only. The user may use these for its internal study, analysis and research purposes. It's public display, re-selling or any commercial uses by the user are not allowed.
- 7. Datanet has taken due care and caution in compilation and processing of data and allied information, but does not guarantee the accuracy, adequacy or completeness of any information/analysis and will be not responsible for any errors or omissions or for the results obtained from the use of such information/analysis.
- 8. All the contents for the publication have been culled from various authentic sources and Datanet reasonably believes such sources to be reliable, but does not make any representations, express or implied as to the accuracy or fitness of use of such information. The information or contents of the information/analysis do not constitute advice and should not be relied upon in making (or refraining from making) any decision. Any reliance placed upon the information provided by Datanet is the sole responsibility and strictly at the user's risk.
- 9. In no event will Datanet be liable for any damages (including, without limitation, damages for loss of business projects, or loss of profits) arising in contract, tort or otherwise from the use of or inability to use any of its contents, or from any action taken (or refrained from being taken) as a result of using the analysis or any of its contents. Datanet its directors, owners, editors, officials, employees, distributor and agents or any associate will not be liable for any errors in the information contained or any consequences arising from the use of the contents of the provided information/analysis.
- 10. If any provision of these terms and conditions is held invalid or illegal or unenforceable for any reason by any court of competent jurisdiction, such provision shall be severed and the remainder of provisions of the terms and conditions shall continue in full force and effect as if the Term of Use had been executed with the invalid, illegal or unenforceable provision eliminated.
- 11. If there are any discrepancies in the information provided, please bring it to attention of Datanet for suitable rectification measures.

Buy Online This Complete Book At

Datanet India eBooks Store

www.indiastatpublications.com

or go directly at

http://www.indiastatpublications.com/ Assembly_factbook/Gujarat/Surat/ Surat_West () indiastatelections

